

# First amendment to the 2023 Universal registration document and annual financial report

Universal registration document filed with the *Autorité de Marchés Financiers* on 22 March 2024 under n° D.24-0158



This first amendment to the 2023 Universal Registration Document has been filed with the AMF on 25 April 2024 as competent authority under Regulation (EU) 2017/1129 without prior approval pursuant to Article 9 of Regulation (EU) 2017/1129.

The universal registration document may be used for the purposes of an offer to the public of securities or admission of securities to trading on a regulated market if approved by the AMF together with any amendments, if applicable, and a securities note and summary approved in accordance with Regulation (EU) 2017/1129.

This Universal registration document may form part of a prospectus of the Issuer consisting of separate document within the meaning of the Prospectus Regulation.

Société anonyme (Public Limited Company) with capital of 2 294 954 818 euros Head office : 16 boulevard des Italiens, 75009 PARIS R.C.S. : PARIS 662 042 449

# **Overview**

1. Quarterly financial information	3
2. Risks and capital adequacy – Pillar 3 (unaudited)	70
3. Governance	81
4. General information	85
5. Statutory auditors	87
6. Person responsible for the Universal registration document	88
7. Tables of concordance	89

		_	_
	O	f: : _	!-f
	IIIIZETELII	TINANCIAL	Intormation
alle e	Qual tel tq	minancial	information

# FIRST QUARTER 2024 RESULTS

#### **PRESS RELEASE**

Paris, 25 April 2024

## 1ST QUARTER 2024

# BNP Paribas reports very good 1st quarter 2024 performances and confirms its 2024 trajectory

- Stable revenues (€12,483m) driven by very solid business performances within each operating division
- Positive jaws effect (+1.1 point)
- Cost of risk<sup>1</sup> (29 bps) still low, due to the quality of the loan portfolio
- Pre-tax income up sharply (+7.4% vs. 1Q23 distributable<sup>3</sup>) to €4,363m
- Very high Net Income of €3,103m<sup>2</sup> (-2.2% vs. 1Q23 distributable<sup>3</sup>), driven by operating performances
- €1.05bn **share buyback** finalised on 23 April 2024, and €4.60 **dividend** subject to General Meeting approval on 14 May 2024
- Earnings Per Share<sup>4</sup> (€2.51) up sharply
- Financial structure very solid (CET1 ratio of 13.1%)
- Active management of capital including the divestment of Personal Finance businesses in Mexico and ongoing redeployment of capital from the Bank of the West divestment

On the strength of its 1<sup>st</sup> quarter 2024 results, BNP Paribas confirms its 2024 trajectory – revenues more than 2% higher than 2023 distributable revenues³ (€46.9bn), a positive jaws effect⁵, a cost of risk below 40 bps, and Net Income higher than 2023 distributable Net Income³ (€11.2bn).



The figures included in this press release are unaudited.

As a reminder, on 29 February 2024 BNP Paribas reported restated quarterly series for 2023 to reflect, in particular, the end of the build-up of the Single Resolution Fund (SRF), effective 1 January 2024, and the assumption of a similar contribution to local bank taxes at a level estimated at about 200 million euros annually beginning in 2024, as well as an accounting heading separated from cost of risk and entitled "Other net losses for risks on financial instruments", beginning in the fourth quarter 2023. This press release reflects this restatement.

This press release includes forward-looking statements based on current beliefs and expectations about future events. Forward-looking statements include financial projections and estimates and their underlying assumptions, statements regarding plans, objectives, and expectations with respect to future events, operations, products and services, and statements regarding future performance and synergies. Forward-looking statements are not guarantees of future performance and are subject to inherent risks, uncertainties and assumptions about BNP Paribas and its subsidiaries and investments, developments of BNP Paribas and its subsidiaries, banking industry trends, future capital expenditures and acquisitions, changes in economic conditions globally, or in BNP Paribas' principal local markets, the competitive market and regulatory factors. Those events are uncertain; their outcome may differ from current expectations, which may in turn significantly affect expected results. Consequently, actual results may differ from those projected or implied in these forward-looking statements due to a variety of factors. These factors include among others: i) BNP Paribas's ability to achieve its objectives, ii) the impacts from central bank interest rate policies, whether due to continued elevated interest rates or potential significant reductions in interest rates, iii) changes in regulatory capital and liquidity rules, iv) continued elevated levels of, or any resurgence in, inflation and its impacts, v) the various geopolitical uncertainties and impacts related notably to the invasion of Ukraine and the conflict in the Middle East, or vi) the precautionary statements included in this press release.

BNP Paribas undertakes no obligation to publicly revise or update any forward-looking statements in light of new information or future events. It should be recalled in this regard that the Supervisory Review and Evaluation Process is carried out each year by the European Central Bank, which can modify each year its capital adequacy ratio requirements for BNP Paribas.

The information contained in this press release as it relates to parties other than BNP Paribas or derived from external sources has not been independently verified and no representation or warranty expressed or implied is made as to, and no reliance should be placed on, the fairness, accuracy, completeness or correctness of the information or opinions contained herein. Neither BNP Paribas nor its representatives shall have any liability whatsoever in negligence or otherwise for any loss however arising from any use of this presentation or its contents or otherwise arising in connection with this presentation or any other information or material discussed.

The sum of values contained in the tables and analyses may differ slightly from the total reported due to rounding.

The percentage changes stated for indicators in the first quarter 2024 profit-and-loss statement have been calculated with reference to the profit-and-loss statement on a distributable base for the first quarter of 2023, using the restatement of quarterly series reported on 29 February 2024. The 2023 distributable result serves as a basis for calculating the distribution in 2023 and reflects the Group's intrinsic performance post impact of the Bank of the West sale and post ramp-up of the Single Resolution Fund (SRF) excluding extraordinary items.

BNP Paribas' financial disclosures of the first quarter 2024 consists of this press release, the attached presentation, and quarterly series. The quarterly series are available at the following address: <a href="https://invest.bnpparibas/document/1q24-quarterly-series">https://invest.bnpparibas/document/1q24-quarterly-series</a>.

All legally required disclosures, including the Universal Registration document, are available online at <a href="https://invest.bnpparibas.com">https://invest.bnpparibas.com</a> in the "Results" section and are made public by BNP Paribas pursuant to the requirements under Article L.451-1-2 of the French Monetary and Financial Code and Articles 222-1 et seq. of the French Financial Markets Authority General Regulations.



\_

The Board of Directors of BNP Paribas met on 24 April 2024. The meeting was chaired by Jean Lemierre, and the Board examined the Group's results for the first quarter 2024.

Jean-Laurent Bonnafé, Chief Executive Officer, stated at the end of the meeting:

"On the strength of its diversified and integrated model, the Group achieved good performances in the first quarter 2024, thanks to business momentum in the operating divisions. BNP Paribas continues to demonstrate its ability to generate value and confirms its 2024 trajectory, with revenue growth expected to surpass 2% compared to 2023 and Net Income above the 2023 distributable result. We continue to focus on expanding our market shares, supporting our clients, and rolling out our strategic initiatives. BNP Paribas is well positioned for the new phase of the economic cycle. I thank the teams for their mobilisation."

#### SOLID RESULTS

**First-quarter revenues** were stable (-0.4%), driven by very solid business performances within each operating division, offsetting a high base effect at Global Markets. Excluding this impact, revenues were up by about 3%<sup>6</sup>. **Operating expenses** decreased (-1.5%). The Group thus generated a **positive jaws effect**<sup>5</sup> of 1.1 point. The effects of additional operating efficiency measures (400 million euros) are expected to begin showing up in the second quarter 2024.

**Net Income** (3,103 million euros) was driven by operating performances. Earnings per share<sup>4</sup> amounted to 2.51 euros.

The Group finalised its 1.05-billion-euro **share buyback** programme on 23 April 2024. The Board of Directors will propose a 4.60-euro **dividend** to shareholders at the General Meeting of 14 May 2024.

The financial structure is very solid, with a common equity Tier 1 ratio at 13.1%, and capital is managed actively, particularly with the divestment of Personal Finance in Mexico.

On the strength of its 1st quarter 2024 results, BNP Paribas confirms its **2024 trajectory** – revenues more than 2% higher than 2023 distributable revenues (€46.9bn), a positive jaws effect, a cost of risk below 40 bps, and Net Income higher than 2023 distributable Net Income (€11.2bn).

This growth trajectory is based mainly on the strengthening of efficiency initiatives (2024 pre-tax impact of +400 million euros), the quality of the loan portfolio throughout the cycle, the redeployment of 55 basis points of capital freed up by the Bank of the West divestment before the end of the first half of 2024 (return on invested capital<sup>7</sup> in 2025e>16%), the strategic repositioning at Personal Finance, and market share gains at CIB, while keeping capital allocation well-balanced. This trajectory reflects the impact of headwinds, including decisions by public authorities (2024 after-tax impact of -500 million euros) and the normalisation of used-car sale prices at Arval.

**Revenues** came to 12,483 million euros, down by 0.4% in comparison with the high base of revenues in the first quarter 2023 on a distributable basis, at 12,534 million euros.

3



Revenues decreased by 4.0% at **Corporate & Institutional Banking (CIB)**, as strong growth in revenues at Global Banking (+6.1%) and Securities Services (+6.8%) partly offset the 11.9% decline in Global Markets revenues.

Revenues at Commercial, Personal Banking & Services (CPBS)<sup>8</sup> were stable at +0.4%, driven by growth at Commercial & Personal Banking (+1.0%), whose fees were up by 4.4% and net interest revenues by +4.9% excluding the impact of headwinds (Belgian government bond, ECB mandatory reserves, and inflation hedges in the amount of about 150 million euros). Revenues at Specialised Businesses decreased only slightly, by 0.7%, thanks to the increase at Personal Finance (+0.7%) which was driven by higher volumes and the ongoing improvement in margins at production. At Arval, used-car prices normalised at a high level. New Digital Businesses fared very well (+21.0%).

At **Investment & Protection Services (IPS)** revenues rose by 0.8%, driven by good business momentum at Wealth Management (+5.2%), Insurance (+4.2%) and Asset Management (+2.6%<sup>9</sup>). Excluding the contribution of Real Estate and Principal Investments, IPS revenues were up by +4.2%.

**Group operating expenses** came to 7,937 million euros (8,058 million euros in the first quarter 2023 on a distributable basis), down by 1.5%. CIB operating expenses decreased by 4.9%, particularly at Global Markets (-8.2%). The jaws effect was very positive at Global Banking (+6.5 points) and Securities Services (+7.8 points).

CPBS<sup>8</sup> kept close control over operating expenses on the whole (+3.1%), up by 3.9% in Commercial & Personal Banking, due in particular to the impact of Belgian bank levies. The jaws effect was positive at BNL and CPBL. Specialised Businesses' operating expenses rose by 1.2%, in support of their growth and transformation. The jaws effect was positive at Personal Finance, Leasing Solutions and Personal Investors.

At IPS, operating expenses were stable (-0.1%), decreasing at Wealth Management (-0.4%), Asset Management (-0.1%) and Real Estate (-3.9%). The jaws effect was positive at IPS on the whole (+0.9 point) and strongly positive (+3.9 points) when excluding the contribution of Real Estate and Principal Investments.

**Group gross operating income** thus amounted to 4,546 million euros (4,476 million euros in the first quarter 2023 on a distributable basis).

At 640 million euros<sup>1</sup> (592 million in the first quarter 2023 on a distributable basis), the Group's **cost of risk** stood at 29 basis points of customer loans outstanding, a low level, due to the quality of the loan portfolio. It reflects releases of provisions on performing loans (stages 1 and 2) of 123 million euros and provisions for non-performing loans (stage 3) of 763 million euros. The Group confirms its 2025 target of keeping cost of risk below 40 basis points each year.

**Group operating income** amounted to 3,901 million euros. In the first quarter 2023 it came to 3,884 million euros on a distributable basis.

**Group non-operating items** came to 462 million euros. They reflected the reconsolidation of activities in Ukraine<sup>10</sup> (+226 million euros) and a capital gain on the divestment of Personal Finance in Mexico (+118 million euros).

**Group pre-tax income** came to 4,363 million euros (4,062 million euros in the first quarter 2023 on a distributable basis).





The average corporate tax rate stood at 29.8%. It reflects the first-quarter recognition of full-year taxes and contributions in accordance with IFRIC 21, a significant portion of which is not deductible.

**Net Income, Group share** thus came to 3,103 million euros in the first quarter 2024, close to its level of the first quarter 2023 at 3,173 million euros on a distributable basis.

Return on non-revaluated tangible equity stood at 12.4%.

As of 31 March 2024, the common equity Tier 1 ratio stood at 13.1% and the Liquidity Coverage Ratio<sup>11</sup> (end-of-period) at 134% (148% as of 31 December 2023). The Group's immediately available liquidity reserve<sup>12</sup> amounted to 446 billion euros, or more than one year to manoeuvre in terms of wholesale funding. The leverage ratio<sup>13</sup> stood at 4.4%.

BNP Paribas continued to stand out in the first quarter 2024 in its commitment to **ESG** issues, as recognised by extra-financial ratings agencies and illustrated by its top-tier leadership in recent rankings. Several innovative solutions dedicated to each type of client were launched this quarter. For example, at CPBS, BNP Paribas Mobility launched an Arval and Leasing Solutions offering in Europe for combined leasing of electric vehicles and recharging stations, in order to facilitate the transition towards sustainable mobility. At IPS, BNP Paribas Asset Management launched its first global equities fund dedicated to the net-zero transition. The strategy is based on decarbonation and overweighted in sustainable investments.

The "Cease and Desist Order" of 30 June 2014, pertaining to violations of US laws and regulations governing economic sanctions, issued jointly by the Prudential Control and Resolution Authority (ACPR) in France and the Board of Governors of the Federal Reserve Board (FRB) in the United States, has been lifted, thus confirming the Group's accomplishment of its obligations under the remediation plan.



#### CORPORATE AND INSTITUTIONAL BANKING (CIB)

CIB results were driven this quarter by very good performances by Global Banking and Securities Services and by a lower cost of risk.

CIB revenues, at 4,677 million euros, declined by 4.0% compared to the first quarter 2023. They were driven by strong growth at Global Banking (+6.1%) and Securities Services (+6.8%) partly neutralising the decrease at Global Markets' (-11.9%) due to the base effect arising from activity on the rates, currencies, and commodities markets. Activity on those markets had risen sharply in 2023 but suffered in the first quarter 2024 from a market environment marked by very low volatility in Europe.

#### CIB - Global Banking

**Global Banking revenues**, at 1,543 million euros, achieved a record quarter, up by 6.1%. They rose in EMEA and the Americas.

Revenues were up very sharply on the **Capital Markets** platform, particularly in the Americas  $(+29.8\%^{14})$  and EMEA  $(+18.9\%^{14})$ .

They achieved a strong increase in **Transaction Banking**, especially in EMEA ( $\pm 10.5\%^{14}$ ), with deposits in cash management almost stable during the quarter.

In **financings**, business momentum was very good in EMEA on the bond markets (market up by  $26\%^{15}$  compared to the first quarter 2023) and syndicated loans (market up by  $14\%^{15}$  compared to the first quarter 2023). **Loans**, at 178 billion euros, fell by  $1.4\%^{14}$  compared to the first quarter 2023 but were up by  $0.4\%^{14}$  compared to the fourth quarter 2023. **Deposits**, at 217 billion euros, continued to grow (+ $1.0\%^{14}$ ).

In **rankings**, Global Banking confirmed its first-tier status as a leader<sup>15</sup> in EMEA in syndicated loans and bond issuance, a leader<sup>16</sup> in European Large Corporate Transaction Banking (Trade finance and Cash Management), and the European and global leader<sup>17</sup> in sustainable financing.

#### CIB - Global Markets

At 2,435 million euros, Global Markets revenues fell by 11.9%.

At 830 million euros, **Equity & Prime Services revenues** rose by 11.0%, a good performance driven particularly by Prime Brokerage activities (revenues up by 44%).

At 1,604 million euros, **FICC revenues** were down by 20.4% compared to a high base in the first quarter 2023. EMEA, the region in which FICC generated about 60% of its 2023 revenues, is also the region that was hit hardest by the normalisation on the rates, forex, and commodities markets after a period of very strong client activity in 2022 and in the first quarter of 2023. This normalisation was marked in particular by very low volatility, especially in January and February 2024, causing less sustained client activity compared to the high volumes in the first quarter 2023. However, in the first quarter 2024, overall credit market activity was up sharply, particularly on EMEA primary markets and in the Americas.

In terms of rankings, Global Markets confirmed its leadership on multi-dealer electronic platforms.

6



Average 99% 1-day interval VaR, which measures the level of market risks, stood at 36 million euros, up by  $\in 7m$  vs. the fourth quarter 2023, due mainly to changes in interest-rate activity on the perimeter of developed markets.

#### CIB - Securities Services

At 699 million euros, **Securities Services revenues** rose by 6.8%, driven by the favourable impact of the interest-rate environment and the impact of the 9.9% increase in outstandings at the end of the period compared to the first quarter 2023. Transactions volumes decreased by 4.8% compared to the first quarter 2023, due mainly to lower market volatility.

Business activity was strong, marked by new mandates, particularly a mandate for custody of securities in the United States, amounting to 60 billion dollars in assets. Meanwhile, Private Capital activities continue to be developed.

**CIB operating expenses**, at 2,741 million euros, were down by 4.9%. The jaws effect was positive by 0.9 point.

CIB gross operating income thus decreased by 2.7%, to 1,936 million euros.

**CIB cost of risk** had 95 million euros in releases and stood at -16 basis points of customer loans outstanding. It reflects releases on provisions on performing loans (stages 1 and 2) and non-performing loans (stage 3).

CIB thus achieved **pre-tax income** of 2,033 million euros, up by 2.4%.



. . . . . .

7

### COMMERCIAL, PERSONAL BANKING & SERVICES (CPBS)

CPBS's performances this quarter featured good business momentum, which neutralised headwinds.

At 6,692 million euros, **revenues**<sup>18</sup> were up by 0.4% compared to the first quarter 2023. CPBS revenues were therefore stable compared to the first quarter 2023 when taking into account the impact of headwinds. They include inflation hedges in France (-54 million euros), the issuance of Belgian government bonds (-52 million euros), the ECB's halt to remuneration of mandatory reserves (-45 million euros) and the normalisation of used-car prices at a high level at Arval.

**Revenues at Commercial & Personal Banking**, at 4,196 million euros, rose (+1.0%). Net interest revenues were up by 4.9% excluding the impact of headwinds<sup>19</sup>, driven by growth of margins on deposits. Fees were up by 4.4%, driven mainly by good performances in France and at Europe-Mediterranean. Commercial banking activities in Ukraine, which continue in support of the local economy, were reconsolidated.

Revenues at Specialised Businesses decreased by 0.7%, to 2,496 million euros. Arval achieved an increase in its financial margin and margin on services, driven by higher volumes. Personal Finance was up (+0.7% compared to the first quarter 2023), driven by higher volumes and the ongoing improvement in margins on production by continuing its geographical refocusing (divestment of its business in Mexico). Nickel continued to expand its business and its customer base.

The increase in **operating expenses**<sup>18</sup> was contained (+3.1%) at 4,482 million euros. It reflected the impact of inflation, particularly in Türkiye and Poland, the consolidation of commercial banking operations in Ukraine and the Belgian bank levies, partly offset by savings, particularly at CPBF and at Personal Finance.

**Gross operating income**<sup>18</sup> thus came to 2,210 million euros, down by 4.7%.

**Cost of risk**<sup>18</sup> stood at 726 million euros (600 million euros in the first quarter 2023), an increase with a base effect at Europe-Mediterranean and CPBF (release of stage 1 and 2 provisions in the first quarter 2023).

As a result, after allocating one third of Private Banking's Net Income to Wealth Management (IPS division), **CPBS achieved pre-tax income**<sup>20</sup> of 1,517 million euros, down by -13.5%, due to the change in cost of risk.



8

#### CPBS - Commercial & Personal Banking in France (CPBF)

In an environment in the process of normalising, CPBF business was resilient.

**Loans outstanding** were down by 1.7% compared to the first quarter 2023, and volumes stabilised compared to the fourth quarter 2023 (-0.8%). Pricing continues to be adjusted across all customer segments. **Deposits** were down by 5.0% compared to the first quarter 2023, with a stabilisation of individual customer deposits. Off-balance-sheet savings rose by 4.0% compared to 31 March 2023, and net asset inflows into life insurance was high (+0.9 billion euros in the first quarter 2024).

Customer acquisition continues at **Hello bank!** (~+65K clients, +32.0% compared to the first quarter 2023), boosted by the start of integration of Orange Bank customers. Private Banking achieved good net asset inflows of 1.5 billion euros.

**Revenues**<sup>18</sup> came to 1,638 million euros, down by 1.9%. Net interest revenues were down by 8.0%. Margins rose but were offset by the impact of inflation hedges (-54 million euros, in the process of normalising) and the non-remuneration of mandatory reserves (-20 million euros). Excluding these two effects, net interest revenues were stable. Fees rose (+5.1% compared to the first quarter 2023), driven by financial fees (cross-selling with BNP Paribas Cardif). **Cash Management** was up.

At 1,171 million euros, **operating expenses**<sup>18</sup>, decreased by 0.8%. They were kept under control despite inflation, due to the ongoing impact of savings measures.

Gross operating income<sup>18</sup> came to 467 million euros, down by 4.7%.

**Cost of risk**<sup>18</sup> stood at 116 million euros (75 million euros in the first quarter 2023), or 20 basis points of customer loans outstanding – a low level (21 basis points in 2023).

As a result, after allocating one third of Private Banking's Net Income to Wealth Management (IPS division), CPBF achieved pre-tax income<sup>20</sup> of 301 million euros, down by 19.8%.

#### CPBS - BNL banca commerciale (BNL bc)

BNL bc revenues rose sharply, the jaws effect was very positive and the cost of risk continued to decrease.

**Loans outstanding** were down by 7.1% compared to the first quarter 2023 and down by 5.8% on the perimeter excluding non-performing loans. Loans to individual were resilient, while corporate loans were down. Management of margins was disciplined in a competitive environment. **Deposits** were up by 8.1% compared to the first quarter 2023, with an increase in corporate and Private Banking deposits offset partially by a decline in individual customer deposits. Margins continued to improve. Off-balance-sheet savings were down by 5.2% compared to 31 March 2023. Net asset inflows into Private Banking were very good (1.4 billion euros).

**Revenues**<sup>21</sup> rose sharply, by 7.9% to 729 million euros. Net interest revenues rose very steeply, by 13.7%, driven by the margin on deposits and capital gains on disposals of securities, partly offset by the decrease in volumes and tightening on loan margins. Fees were stable compared to the first

9



quarter 2023, in connection with strong increase in financial fees offset by the decrease in banking fees.

At 440 million euros, **operating expenses**<sup>21</sup> were up by 2.2%, showing a contained increase. The jaws effect was very positive (+5.8 points).

**Gross operating income**<sup>21</sup> rose by 18.2%, to 288 million euros.

At 72 million euros, cost of  $risk^{21}$  receded, with releases of provisions on performing loans (stages 1 and 2) and a decrease of provisions on non-performing loans (stage 3). Cost of risk stood at 39 basis points of customer loans outstanding.

As a result, after allocating one third of Private Banking's Net Income to Wealth Management (IPS division), BNL bc achieved **pre-tax income**<sup>22</sup> of 209 million euros, up sharply, by 50.3%.

#### CPBS - Commercial & Personal Banking in Belgium (CPBB)

CPBB confirmed a good resilience of the business, with the first quarter 2024 featuring the successful integration of bpost bank into BNP Paribas Fortis.

**Loans outstanding** rose by 1.7% compared to the first quarter 2023, driven by the increase in mortgage and corporate loans. **Deposits** fell by 4.7% compared to the first quarter 2023 (-0.3% excluding the impact of the issuance of Belgian government bonds maturing in September 2024). Corporate customer deposits rose by +2.7% compared to the first quarter 2023. Off-balance sheet savings rose sharply, by 5.7% compared to 31 March 2023, driven by mutual funds. Private Banking achieved net asset inflows of 0.8 billion euros this quarter.

**Revenues**<sup>21</sup> were down by 8.6% at 929 million euros. Net interest revenues<sup>21</sup> were down by 11.0% (-1.7% compared to the first quarter 2023, excluding the impact of the non-remuneration of mandatory reserves and Belgian government bonds (-68 million euros)). Margins on corporate deposits rose, offset by tightening loan margins in a highly competitive environment. Fees<sup>21</sup> decreased by 2.5%, due to the decline in banking fees, including consumer finance, offset by the increase in financial fees, particularly in Private Banking.

At 955 million euros, **operating expenses**<sup>21</sup> were up by 4.9%, in connection with inflation and the bank levies (+2.6% compared to the first quarter 2023 excluding the IFRIC impact).

Gross operating income<sup>21</sup> amounted to -27 million euros.

At 28 million euros (8 million in the first quarter 2023),  $\cos t$  of  $risk^{21}$  is still low and stood at 8 basis points of customer loans outstanding.

As a result, after allocating one third of Private Banking's Net Income to Wealth Management (IPS division), CPBB achieved **pre-tax income**<sup>22</sup> **of -61 million euros**.

10



#### CPBS - Commercial & Personal Banking in Luxembourg (CPBL)

CPBL results were up sharply.

**Loans outstanding** were down by 2.8%, and **deposits** decreased by 1.6% compared to the first quarter 2023

**Revenues**<sup>21</sup> rose by 6.8% to 155 million euros. Net interest revenues<sup>21</sup> were up sharply, by 9.0%, in connection with good resiliency in margins on deposits, particularly in corporate deposits and capital gains on divestments of securities. CPBL achieved a good level of fees. They decreased by 3.6%<sup>21</sup> compared to the first quarter 2023.

At 81 million euros, **operating expenses**<sup>21</sup> rose by 1.4%. The jaws effect was quite positive (+5.4 points).

**Gross operating income**<sup>21</sup> rose sharply, by 13.4%, to 74 million euros.

At 1 million euros, **cost of risk**<sup>21</sup> is still at a very low level.

After allocating one third of Private Banking's Net Income to Wealth Management (IPS division), CPBL achieved **pre-tax income**<sup>22</sup> of 72 million euros, up sharply by 14.7%.

#### <u>CPBS - Europe-Mediterranean</u>

Europe-Mediterranean confirmed good business momentum in Poland, a normalisation of the environment in Türkiye, and the reconsolidation of businesses in Ukraine.

**Loans outstanding** were up by  $3.7\%^{14}$  compared to the first quarter 2023. Origination was prudent in individual customers in Poland, and production momentum recovered in Türkiye across all customer segments. Deposits rose by  $8.7\%^{14}$  compared to the first quarter 2023, driven by Türkiye and Poland.

**Revenues**<sup>21</sup>, at 745 million euros, were by  $3.1\%^{23}$ , driven mainly by good growth in net interest revenues in Poland and increased fees in Türkiye.

Operating expenses<sup>21</sup>, at 503 million euros, rose by 10.3%<sup>23</sup>, due to high inflation.

Gross operating income<sup>21</sup>, at 242 million euros, decreased by 10.8%<sup>23</sup>.

Cost of  $risk^{21}$  stood at 40 million euros (1 million euros in the first quarter 2023), or 45 basis points of customer loans outstanding. It increased from a low first quarter 2023 base (releases of stage 1 and 2 provisions).

**The hyperinflation situation in Türkiye**<sup>24</sup> caused a decrease in "Other non-operating items" of 76 million euros.

After allocating one third of Private Banking's Net Income to Wealth Management (IPS division), Europe-Mediterranean thus achieved **pre-tax income**<sup>22</sup> **of 184 million euros**, up sharply by 49.2%<sup>23</sup>.

11



#### <u>CPBS - Specialised Businesses - Personal Finance</u>

In the first quarter 2024, Personal Finance continues to implement the geographical refocusing of its activities and the reorganisation of its operating model. Ten entities were divested or placed into run-off, particularly in Central Europe and Mexico. Business drive was good, and the jaws effect was positive.

**Loans outstanding** were up by 10.9% compared to the first quarter 2023, driven mainly by an increase in mobility. Selectivity in granting loans increased. Margins on production rose constantly, despite continued pressure.

The impacts of the implementation of **partnerships in auto loans** continued and contributed to the expansion in volumes and the structural improvement in the risk profile (+ 6 points in the share of auto loans compared to the first quarter 2023).

**Revenues**, at 1,296 million euros, rose by 0.7% driven by the effect of higher volumes, partly offset by pressure on margins and higher financing costs.

**Operating expenses**, at 753 million euros, decreased by 1.5%, thanks to cost-saving measures. The jaws effect was positive (+2.1 points).

**Gross operating income** rose by 3.8% to 543 million euros.

**Cost of risk** stood at 394 million euros (358 million euros in the first quarter 2023), or 143 basis points of customer loans outstanding, stable compared to the first quarter 2023 (145 basis points) and down compared to the fourth quarter 2023 (179 basis points), supported by the structural improvement in the risk profile.

**Pre-tax income thus came to 278 million euros**, up by 65.2%, thanks to the positive impact of the capital gain on divestment of businesses in Mexico.

#### CPBS - Specialised Businesses - Arval & Leasing Solutions

The first quarter 2024 was characterised by the gradual normalisation of used-car prices at a high level. The volume impact was favourable on vehicle sales, in relation to shorter delivery times (109,000 vehicles sold in the first quarter 2024). With more than 1.7 million financed vehicles<sup>25</sup>, the expansion in the Arval financed fleet remains strong (+6.7% compared to 31 March 2023). Outstandings rose (+24.4%<sup>26</sup> compared to the first quarter 2023). Business drive is strong, featuring a new partnership with the Chinese automaker BYD<sup>27</sup> (the world's largest maker of electric vehicles) in Spain, Germany, Italy, and Brazil.

At 23.8 billion euros, **Leasing Solutions outstandings** rose by 2.8% compared to the first quarter 2023. Business drive was good, with production volumes up by 11.0% compared to the first quarter 2023 on equipment markets and a good margin level.

**Revenues**, at 942 million euros, decreased by 4.0%. Arval's revenues decreased this quarter (-5.8% compared to the first quarter 2023), due to the gradual normalisation of used-car prices at a high level. This impact was partly offset by the volume-driven increase in Leasing Solutions revenues.

12



**Operating expenses**, at 393 million euros, rose by 3.7%, driven by inflation and business development.

Pre-tax income at Arval and Leasing Solutions decreased by 9.5% to 489 million euros.

#### <u>CPBS - Specialised Businesses - New Digital Businesses and Personal Investors</u>

**Business was robust this quarter.** Nickel instituted new pricing and rolled out new financial services, including a home insurance offering for renters in partnership with BNP Paribas Cardif and Lemonade. The number of points of sale rose (+20.5% compared to 31 March 2023), and Nickel is already the largest distribution network of current accounts in France.

Regarding **Floa**, the number of active partnerships rose very sharply (x 2.3 compared to the first quarter 2023) and the level of production is good with a tightening of credit standards.

**Personal Investors** achieved good growth in assets under management (+12.9% compared to 31 March 2023) and kept the number of transactions at a high level, driven by financial market trends.

**Revenues**<sup>28</sup>, at 258 million euros, rose by 6.0%. Momentum continues, and Personal Investors revenues stabilised at a high level.

Operating expenses<sup>28</sup>, at 185 million euros, rose by 7.9%, due to the business development strategy.

Gross operating income<sup>28</sup> amounted to 72 million euros (+1.3% compared to the first quarter 2023).

Cost of risk<sup>28</sup> stood at 24 million euros (23 million euros in the first quarter 2023).

**Pre-tax income**<sup>29</sup> at New Digital Businesses and Personal Investors, after allocating one third of Private Banking's Net Income in Germany to Wealth Management (IPS division), was stable, at 46 million euros.

#### New ambitions for the Payments & Flow initiative out to 2025

On the strength of their first-tier leadership in cash management in Europe (No.1 with large corporates, according to the 2023 Greenwich Leaders survey), CPBS and CIB are targeting €800m in increased revenue for their joint Payments & Flows initiative by 2025, compared to an initial €600m target, which was already reached late last year. These additional revenues will be derived from the Group's Cash Management, Trade Finance, and Factoring platforms, as well as electronic payments segments for individuals (PSP issuing and acquiring).



13

### INVESTMENT & PROTECTION SERVICES (IPS)

Insurance, Wealth Management and Asset Management had a very good first quarter 2024.

As of 31 March 2024, **assets under management**<sup>30</sup> amounted to 1,283 billion euros (+3.8% compared to 31 December 2023). They were driven by the impact of net asset inflows (+17.7 billion euros), the market performance effect (+27.3 billion euros) and the exchange rate effect (+2.2 billion euros). Net asset inflows were strong in all business lines, driven by the diversity of distribution networks. **Wealth Management** achieved very strong inflows, particularly in Commercial & Personal Banking. **Asset Management** achieved strong asset inflows, driven mainly by asset inflows into moneymarket funds and medium- and long-term vehicles. **Insurance** received strong asset inflows into Savings, especially in France. As at 31 March 2024, assets under management<sup>30</sup> broke down as follows: 588 billion euros at Asset Management and Real Estate<sup>31</sup>, 432 billion euros at Wealth Management, and 262 billion euros at Insurance.

**Revenues** rose by 0.8% (+4.2% excluding the contribution of Real Estate and Principal Investments). They were driven by strong momentum at Wealth Management (+5.2%), Insurance (+4.2%) and Asset Management (+2.6% excluding the contribution of Real Estate and Principal Investments).

At 883 million euros, **operating expenses** were down by 0.1%, kept under control with investments in targeted projects. The jaws effect was positive (+0.9 point) and very positive excluding Real Estate and Principal Investments (+3.9 points).

Gross operating income rose by +2.2% to 537 million euros.

At 573 million euros, **pre-tax income** decreased by 3.2% (+5.6% excluding the contribution of Real Estate and Principal Investments), reflecting the decrease in the contribution of associates.

#### IPS - Insurance

**Savings** (47% of Insurance revenues) performed very well both in France and internationally, with gross inflows of 8.3 billion euros, up sharply (+34% compared to the first quarter 2023). Net asset inflows rose markedly, driven by very robust business drive in France.

**Protection** (53% of Insurance revenues) gross written premiums rose by 6% compared to the first quarter 2023 in all geographies. It continued to perform well in France, particularly in affinity insurance and property & casualty. Business expanded internationally in all geographies, driven by the deployment of new and existing partnerships.

**Revenues rose by 4.2%** to 546 million euros, driven particularly by the strong performance in France. **Operating expenses**, at 205 million euros, rose only moderately, by 1.7%, driven by ongoing targeted projects. **The jaws effect** was very positive (+2.5 points).

At 385 million euros, **pre-tax income** at Insurance was up by 1.0%, including the decline in contributions of associates due to first quarter 2023 base effects.

14



#### IPS - Wealth and Asset Management<sup>32</sup>

**Wealth Management** achieved good net asset inflows (8 billion euros in the first quarter 2024), particularly in Commercial & Personal Banking and with high-net-worth clients, and assets under management increased with a positive market performance impact.

**Asset Management**<sup>9</sup> inflows were sustained (7.2 billion euros in the first quarter 2024), driven by money-market funds and passively managed funds. Two new bond ETFs with an active ESG approach were launched this quarter. Revenues fell sharply at Real Estate, due to a very sluggish real-estate market.

**Wealth Management revenues**, at 431 million euros, rose by +5.2%, driven by increased fees. **Asset Management**<sup>9</sup> **revenues** rose by +2.6%, driven by the increase in assets under management. Revenues decreased due to a high base effect at Principal Investments and to lower revenues at Real Estate.

**Operating expenses** were down by -0.6%, at 678 million euros. **The jaws effect** was very positive (+4.5 points) excluding the current downturn impact at Real Estate and Principal Investments.

Pre-tax income of Wealth and Asset Management thus came to 188 million euros, down by -10.7%.

#### CORPORATE CENTRE

Since 1 January 2023, Corporate Centre includes two restatements related to the application of IFRS 17, alongside the implementation of IFRS 9 for insurance activities.

The main effects are as follows:

- Operating expenses deemed "attributable to insurance activities" are recognised in deduction
  of Revenues and no longer booked in operating expenses. The impact of these entries for
  internal distributors is presented in Corporate Centre. These entries have no impact on gross
  operating income.
- The impact of volatility generated by the fair value accounting of assets through profit and loss (IFRS 9) is presented in Corporate Centre and therefore has no impact on Insurance revenues. Effective 1 January 2023, Corporate Centre thus includes restatements, which, for a better readability, are reported separately each quarter.

Revenues of restatements related to insurance at Corporate Centre came to -274 million euros (-266 million euros in the first quarter 2023).

**Operating expenses** of restatements related to insurance at Corporate Centre came to 267 million euros (250 million euros in the first quarter 2023).

**Pre-tax income of restatements** related to insurance at Corporate Centre thus came to -7 million euros (-16 million euros in the first quarter 2023).

15



Corporate Centre's revenues excluding restatements related to insurance amounted to 153 million euros. They thus reflect the revaluation of proprietary credit risk included in derivatives (DVA) of -26 million euros (-54 million euros in the first quarter 2023).

Corporate Centre's operating expenses excluding restatements related to insurance came to 208 million euros. They include the impact of 29 million euros of restructuring and adaptation costs (30 million in the first quarter 2023) and 74 million euros of IT reinforcement costs (95 million euros in the first quarter 2023).

**Cost of risk of Corporate Centre excluding restatements related to insurance** came to 10 million euros (release of 6 million euros in the first quarter 2023).

Corporate Centre's non-operating items excluding restatements related to insurance amounted to 309 million euros. They reflect the reconsolidation of commercial banking activities in Ukraine (+226 million euros) in "Other non-operating items" and the contribution of associates.

Pre-tax income of Corporate Centre excluding restatements related to insurance thus came to 244 million euros.

#### FINANCIAL STRUCTURE

The Group has a solid financial structure.

Its common equity Tier 1 ratio stood at 13.1% as of 31 March 2024, down by 10 basis points compared to 31 December 2023, resulting mainly from the combined impact of the organic capital generation net of changes in risk-weighted assets in the 1st quarter 2024 (+30 basis points), the distribution of the first quarter 2024 result (-20 basis points), the redeployment of capital from the Bank of the West divestment (-5 basis points) and a decrease due to the updating of models and other items (-15 basis points).

The leverage ratio<sup>13</sup> stood at 4.4% as of 31 March 2024.

The **liquidity coverage ratio**<sup>33</sup> (end-of-period) stood at a high level of 134% as of 31 March 2024 (148% as of 31 December 2023).

**Immediately available liquidity reserves**<sup>34</sup> amounted to 446 billion euros as of 31 March 2024, equivalent to more than one year to manoeuvre compared to market resources.



16

## CONSOLIDATED PROFIT & LOSS ACCOUNT - GROUP

	1Q24	1Q23	1Q24 /	4Q23	1Q24 /
€m		Dist.	1Q23	Dist.	4Q23
Group					
Revenues	12,483	12,534	-0.4%	10,953	+14.0%
Operating Expenses and Dep.	-7,937	-8,058	-1.5%	-7,545	+5.2%
Gross Operating Income	4,546	4,476	+1.6%	3,408	+33.4%
Cost of Risk	-640	-592	+8.1%	-972	-34.2%
Other net losses for risk on financial instruments	-5	0	n.s.	0	n.s.
Operating Income	3,901	3,884	+0.4%	2,436	+60.1%
Share of Earnings of Equity-Method Entities	221	178	+24.2%	73	n.s.
Other Non Operating Items	241	0	n.s.	-95	n.s.
Pre-Tax Income	4,363	4,062	+7.4%	2,414	+80.7%
Corporate Income Tax	-1,166	-791	+47.4%	-337	n.s.
Net Income Attributable to Minority Interests	-94	-98	-4.1%	-70	+34.3%
Net Income from discontinued activities	0	0	n.s.	0	n.s.
Net Income Attributable to Equity Holders	3,103	3,173	-2.2%	2,007	+54.6%
Cost/income	63.6%	64.3%	-0.7 pt	68.9%	-5.3 pt



17

## BALANCE SHEET AS OF 31 MARCH 2024

	31/03/2024	31/12/2023
In millions of euros ASSETS		
Cash and balances at central banks	100.000	200 25
	199,600	288,25
Financial instruments at fair value through profit or loss	205.070	244.62
Securities	305,670	211,63
Loans and repurchase agreements	290,479	227,17
Derivative financial Instruments	282,436	292,07
Derivatives used for hedging purposes	25,071	21,69
Financial assets at fair value through equity		
Debt securities	55,438	
Equity securities	1,715	2,27
Financial assets at amortised cost		
Loans and advances to credit institutions	50,118	24,33
Loans and advances to customers	859,213	859,20
Debt securities	131,218	121,16
Remeasurement adjustment on interest-rate risk hedged portfolios	(3,871)	(2,661
Investments and other assets related to insurance activities	263,015	257,09
Current and deferred tax assets	6,487	6,55
Accrued income and other assets	169,904	170,75
Equity-method investments	7,326	6,75
Property, plant and equipment and investment property	46,568	45,22
Intangible assets	4,149	4,14
Goodwill	5,506	5,54
	5,555	-,-
TOTAL ASSETS	2,700,042	2,591,499
LIABILITIES		
Deposits from central banks	3,326	3,374
Financial instruments at fair value through profit or loss		
Securities	115,885	104,910
Deposits and repurchase agreements	355,590	273,614
Issued debt securities	90,992	83,763
Derivative financial instruments	267,792	278,892
Derivatives used for hedging purposes	39,556	38,01
Financial liabilities at amortised cost		
Deposits from credit institutions	99,041	95,175
Deposits from customers	973,165	988,549
Debt securities	207,675	191,482
Subordinated debt	26,646	24,743
Remeasurement adjustment on interest-rate risk hedged portfolios	(14,207)	(14,175
Current and deferred tax liabilities	4,026	,
Accrued expenses and other liabilities	148,685	
Liabilities related to insurance contracts	222,784	218,043
Financial liabilities related to insurance activities	18,311	18,239
Provisions for confingencies and charges	10,130	10,518
Frovisions for contingencies and charges	10,130	10,510
TOTAL LIABILITIES	2,569,397	2,462,632
EQUITY		
Share capital, additional paid-in capital and retained earnings	124,965	115,80
Net income for the period attributable to shareholders	3,103	
•	3,103	10,97
Total capital, retained earnings and net income for the period	128,068	126,78
attributable to shareholders Changes in assets and liabilities recognised directly in equity	(3,056)	/3 0/4
	( ' '	(3,042
Shareholders' equity	125,011	123,74
Minority interests	5,634	5,12
TOTAL EQUITY	130,645	128,86
TOTAL LIADILITIES AND FOULTY	0.700.010	0.501.11
TOTAL LIABILITIES AND EQUITY	2,700,042	2,591,49

18



# ALTERNATIVE PERFORMANCE MEASURES ARTICLE 223-1 OF AMF GENERAL REGULATIONS

Alternative performance measures	Definition	Reason for use
Insurance P&L aggregates (Revenues, Operating expenses, Gross operating income, Operating income, Pre-tax income)	Insurance P&L aggregates (Revenues, Gross operating income, Operating income, Pre-tax income) excluding the volatility generated by the fair value accounting of certain assets through profit and loss (IFRS 9) transferred to Corporate Centre; Gains or losses realised in the event of divestments, as well as potential long-term depreciations are included in the Insurance income profit and loss account.  A reconciliation with Group P&L aggregates is provided in the tables "Quarterly Series."	Presentation of the Insurance result reflecting operational and intrinsic performance (technical and financial)
Corporate Centre P&L aggregates	P&L aggregates of Corporate Centre, including restatement of the volatility (IFRS 9) and attributable costs (internal distributors) related to Insurance activities", following the application from 01.01.23 of IFRS 17 "insurance contracts" in conjunction with the application of IFRS 9 for insurance activities, including:  • Restatement in Corporate Centre revenues of the volatility to the financial result generated by the IFRS 9 fair value recognition of certain Insurance assets;  • Operating expenses deemed "attributable to insurance activities," net of internal margin, are recognized in deduction from revenues and no longer booked as operating expenses. These accounting entries relate exclusively to the Insurance business and Group entities (excluding the Insurance business) that distribute insurance contracts (known as internal distributors) and have no effect on gross operating income. The impact of entries related to internal distribution contracts is borne by the "Corporate Centre."  A reconciliation with Group P&L aggregates is provided in the "Quarterly Series" tables.	Transfer to Corporate Centre of the impact of operating expenses "attributable to insurance activities" on internal distribution contracts in order not to disrupt readability of the financial performance of the various business lines.
Operating division profit and loss account aggregates (Revenues, Net interest revenue, Operating expenses, Gross operating income,	Sum of CPBS' profit and loss account aggregates (with Commercial & Personal Banking' profit and loss account aggregates, including 2/3 of private banking in France, Italy, Belgium, Luxembourg, Germany, Poland and in Türkiye), IPS and CIB.  BNP Paribas Group profit and loss account aggregates = Operating division profit and loss account aggregates + Corporate Centre profit and loss account aggregates.	Representative measure of the BNP Paribas Group's operating performance

19



Alternative performance measures	Definition	Reason for use
Operating income, Pre-tax income)	Reconciliation with Group profit and loss account aggregates is provided in the tables "Results by Core businesses."  Net interest revenue mentioned in Commercial & Personal Banking includes the net interest margin (as defined in Note 3.a of the financial statements), as well as, to a lesser extent, other revenues (as defined in Notes 3.c, 3.d and 3.e of the financial statements), excluding fees (Note 3.b of the financial statements). P&L aggregates of Commercial & Personal Banking or Specialized Businesses distributing insurance contracts exclude the impact of the application of IFRS 17 on the accounting presentation of operating expenses deemed "attributable to insurance activities" in deduction of revenues and no longer operating expenses, with the impact carried by Corporate Centre.	
Profit and loss account aggregates of Commercial & Personal Banking activity with 100% of Private Banking	Profit and loss account aggregate of a Commercial & Personal Banking activity including the whole profit and loss account of Private Banking  Reconciliation with Group profit and loss account aggregates is provided in the "Quarterly series" tables.	Representative measure of the performance of Commercial & Personal Banking activity including the total performance of Private Banking (before sharing the profit & loss account with the Wealth Management business, Private Banking being under a joint responsibility of Commercial & Personal Banking (2/3) and Wealth Management business (1/3))
Profit and loss account aggregates, excluding PEL/CEL effects (Revenues, Gross operating income, Operating income, Pre-tax income)	Profit and loss account aggregates, excluding PEL/CEL effects.  Reconciliation with Group profit and loss account aggregates is provided in the "Quarterly series" tables.	Representative measure of the aggregates of the period excluding changes in the provision that accounts for the risk generated by PEL and CEL accounts throughout their lifetime.
Cost-income ratio	Ratio of costs to income	Measure of operating efficiency in the banking sector
Cost of risk/customer loans outstanding at the beginning of the period (in basis points)	Ratio of cost of risk (in €m) to customer loans outstanding at the beginning of the period  Cost of risk does not include "Other net losses for frisk on financial instruments."	Measure of the risk level by business in percentage of the volume of loans outstanding
Change in operating expenses	Change in operating expenses excluding taxes and contributions subject to IFRIC 21	Representative measure of the change in operating expenses excluding taxes and contributions subject to IFRIC 21



Alternative performance measures	Definition	Reason for use
excluding IFRIC 21 impact		booked almost entirely in the 1st half of the year, given in order to avoid any confusion compared to other quarters
Return on equity (ROE)	Details of the ROE calculation are disclosed in the Appendix "Return on Equity and Permanent Shareholders' Equity" of the results' presentation.	Measure of the BNP Paribas Group's return on equity
Return on tangible equity (ROTE)	Details of the ROTE calculation are disclosed in the Appendix "Return on Equity and Permanent Shareholders' Equity" of the results' presentation.	Measure of the BNP Paribas Group's return on tangible equity
Distributable Net Income, Group share	P&L aggregates up to Net Income adjusted in accordance with the announcements made in February 2023 to reflect the Group's intrinsic performance in 2023, pivotal year, after the sale of Bank of the West on 01.02.2023 but also as the last expected year of the ramp up of the Single Resolution Fund, marked by extraordinary items.  Adjustments are detailed in the 2023 results' presentation:  - include the effect of the anticipation of the end of the ramp-up of the Single Resolution Fund in 2023  - exclude the Net Income of entities intended to be sold (application of IFRS 5) (notably the capital gain on the sale of Bank of the West) and additional items related to the sale of Bank of the West  - exclude extraordinary items such as the extraordinary negative impact of the hedging adjustment related to changes in the TLTRO terms decided by the ECB in the fourth quarter 2022 and extraordinary provisions for litigation  The distributable Net Income is used to calculate the ordinary distribution in 2023 as well as to monitor the Group's performance in 2023.	Measure of BNP Paribas Group's Net Income reflecting the Group's intrinsic performance in 2023, pivotal year, post-impact of the sale of Bank of the West and the last expected year of the contribution to the ramp-up of the Single Resolution Fund, marked by extraordinary items.
Net Income, Group share excluding exceptional items	Net Income attributable to equity holders excluding exceptional items.  Details of exceptional items are disclosed in the slide "Main Exceptional Items" of the results' presentation.	Measure of BNP Paribas Group's Net Income excluding non-recurring items of a significant amount or items that do not reflect the underlying operating performance, notably restructuring, adaptation, IT reinforcement and transformation costs.
Coverage ratio of non-performing loans	Relationship between stage 3 provisions and impaired outstandings (stage 3), balance sheet and off-balance sheet, netted for collateral received, for customers and credit institutions, including liabilities at amortised cost and debt securities at fair value through equity (excluding Insurance)	Measure of provisioning of non- performing loans



#### Methodology: Comparative analysis at constant scope and exchange rates

The method used to determine the effect of changes in scope of consolidation depends on the type of transaction (acquisition, sale, etc.). The underlying purpose of the calculation is to facilitate period-on-period comparisons.

In cases of acquired or created entity, the results of the new entity are eliminated from the constant scope results of current-year periods corresponding to the periods when the entity was not owned in the prior-year.

In cases of divested entities, the entity's results are excluded symmetrically for the prior year for quarters when the entity was not owned.

In cases of change of consolidation method, the policy is to use the lowest consolidation percentage over the two years (current and prior) for results of quarters adjusted on a like-for-like basis.

Comparative analysis at constant exchange rates are prepared by restating results for the prior-year quarter (reference quarter) at the current quarter exchange rate (analysed quarter). All of these calculations are performed by reference to the entity's reporting currency.

#### Reminder

**Operating expenses:** sum of salary and employee benefit expenses, other operating expenses and depreciation, amortisation and impairment of property, plant, and equipment. Throughout the document, the terms "operating expenses" and "costs" may be used indifferently.

#### There are three operating divisions:

- o Corporate and Institutional Banking (CIB) including Global Banking, Global Markets, and Securities Services.
- Commercial, Personal Banking and Services (CPBS) including:
  - Commercial & Personal Banking in France, in Belgium, in Italy, in Luxembourg, in Europe-Mediterranean;
  - Specialised Businesses, with Arval & Leasing Solutions; BNP Paribas Personal Finance; New Digital Businesses (including Nickel, Lyf...) & Personal Investors;
- Investment & Protection Services (IPS) including Insurance, Wealth and Asset Management, which includes Wealth Management, Asset Management, Real Estate and Principal Investments



22

#### **END NOTES**

- Cost of risk does not include "Other net losses for risk on financial instruments".
- <sup>2</sup> Net Income, Group share
- Restatement of quarterly series reported on 29 February 2024. Results serving as a basis for calculating the 2023 distribution reflecting the Group's intrinsic performance post impact of the Bank of the West divestment and post contribution to the build-up of the Single Resolution Fund (SRF), excluding extraordinary items
- <sup>4</sup> Earnings per share at end of period calculated on the basis of Net Income excluding the remuneration of undated super subordinated notes in the first quarter 2024 and the average number of shares outstanding during the quarter
- Increase in Group revenues between 2023 (distributable) and 2024 minus the increase in Group operating expenses between 2023 (distributable) and 2024
- Internal estimate, assuming FICC revenues stable in 1024 vs. 1023
- Return on Invested Capital: estimated 2025 net income generated by capital redeployed since 2022, compared to allocated capital (CET1)
- 8 Including 100% of Private Banking (excluding PEL/CEL effects in France)
- Excluding Real Estate and Principal Investments
- $^{10}$  60% stake in Ukrsibbank, the remaining 40% being held by the European Bank for Reconstruction and Development
- End-of-period LCR calculated in accordance with Regulation (CRR) 575/2013, Art. 451a
- Liquid market assets or eligible assets in central banks (counterbalancing capacity), taking into account prudential standards, notably US standards, minus intra-day payment system needs
- Calculated in accordance with Regulation (EU) n°2019/876
- At constant scope and exchange rates
- Source: Dealogic Quarterly Rankings Debt Capital Markets 1Q24 and Dealogic Quarterly Rankings Syndicated Loans 1Q24, bookrunner rankings in volume
- Coalition Greenwich 2024 Share Leaders in European Large Corporate Cash Management, February 2024 and 2023 Share Leaders in European Large Corporate Trade Finance, October 2023
- Source: Dealogic All ESG Fixed Income, Global & EMEA Sustainable Financing (ESG Bonds and Loans), bookrunner rankings in volume, 1024
- 18 Including 100% of Private Banking (excluding PEL/CEL effects in France)
- 19 Issuance of Belgian government bonds, inflation hedges in France and non-remuneration of mandatory reserves
- <sup>20</sup> Including 2/3 of Private Banking (excluding PEL/CEL effects in France)
- Including 100% of Private Banking. Regarding the comment on cost of risk, the 726 million euros include "Other net losses for risk on financial instruments" (5 million euros) for the first quarter 2024
- <sup>22</sup> Including 2/3 of Private Banking
- <sup>23</sup> At constant scope and exchange rates excluding Türkiye (at historical exchange rates in accordance with IAS 29)
- Impact of the implementation of IAS 29 and taking into account the efficiency of the hedge in Türkiye (CPI linkers), the TRY / EUR depreciation (-6.8%), and the 15% increase in the CPI on the quarter
- <sup>25</sup> Increase in fleet at end of period
- <sup>26</sup> Average outstandings
- <sup>27</sup> Build your dreams.
- <sup>28</sup> Including 100% of Private Banking in Germany
- <sup>29</sup> Including 2/3 of Private Banking in Germany
- 30 Including distributed assets
- 31 Real Estate assets under management: €26bn
- <sup>32</sup> Asset Management, Wealth Management, Real Estate and Principal Investments
- <sup>33</sup> Calculated in accordance with Regulation (CRR) 575/2013, Art. 451a.
- <sup>34</sup> Liquid market assets or eligible assets in central banks (counterbalancing capacity), taking into account prudential standards, notably US standards, minus intra-day payment system needs.





# [Left intentionally blank]

# **FIRST QUARTER 2024 RESULTS**

25 APRIL 2024



The bank for a changing world

1

#### DISCLAIMER

The figures included in this presentation are unaudited.

As a reminder, on 29 February 2024 BNP Paribas reported restated quarterly series for 2023 to reflect, in particular, the end of the build-up of the Single Resolution Fund (SRF), effective 1 January 2024, and the assumption of a similar contribution to local bank taxes at a level estimated at about 200 million euros annually beginning in 2024, as well as an accounting heading separated from cost of risk and entitled "Other net losses for risks on financial instruments", beginning in the fourth quarter 2023. This presentation reflects this restatement.

This presentation includes forward-looking statements based on current beliefs and expectations about future events. Forward-looking statements include financial projections and estimates and their underlying assumptions, statements regarding plans, objectives and expectations with respect to future events, operations, products and services, and statements regarding future performance and avensubject to inherent risks, uncertainties and assumptions about BNP Paribas and its subsidiaries and investments, developments of BNP Paribas and its subsidiaries, banking industry trends, future capital expenditures and acquisitions, changes in economic conditions globally, or in BNP Paribas' principal local markets, the competitive market and regulatory factors. Those events are uncertain, their outcome may differ from current expectations which may in turn significantly affect expected results.

Consequently, actual results may differ from those projected or implied in these forward-looking statements due to a variety of factors. These factors include among others: i) BNP Paribas's ability to achieve its objectives, ii) the impacts from central bank interest rate policies, whether due to continued elevated interest rates or potential significant reductions in interest rates, iii) changes in regulatory capital and liquidity rules, iv) continued elevated levels of, or any resurgence in, inflation and its impacts, vy) the various geopolitical uncertainties and impacts related notably to the invasion of Ukraine and the conflict in the Middle East, or vi) the precautionary statements included in this presentation.

BNP Paribas undertakes no obligation to publicly revise or update any forward-looking statements in light of new information or future events. It should be recalled in this regard that the Supervisory Review and Evaluation Process is carried out each year by the European Central Bank, which can modify each year its capital adequacy ratio requirements for BNP Paribas.

The information contained in this presentation as it relates to parties other than BNP Paribas or derived from external sources has not been independently verified and no representation or warranty expressed or implied is made as to, and no reliance should be placed on, the fairness, accuracy, completeness or correctness of the information or opinions contained herein. Neither BNP Paribas nor its representatives shall have any liability whatsoever in negligence or otherwise for any loss however arising from any use of this presentation or its contents or otherwise arising in connection with this presentation or any other information or material discussed


The sum of values contained in the tables and analyses may differ slightly from the total reported due to rounding. The alternative performance measures are defined in the press release published jointly with this presentation.

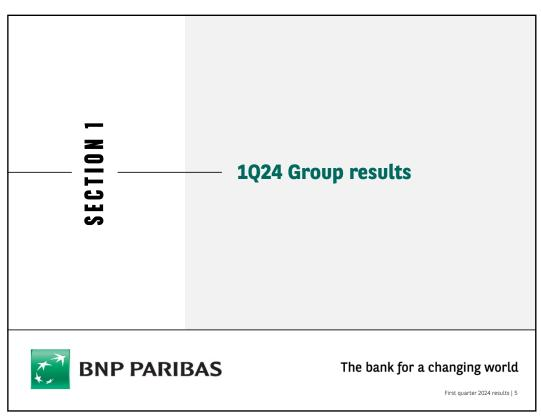


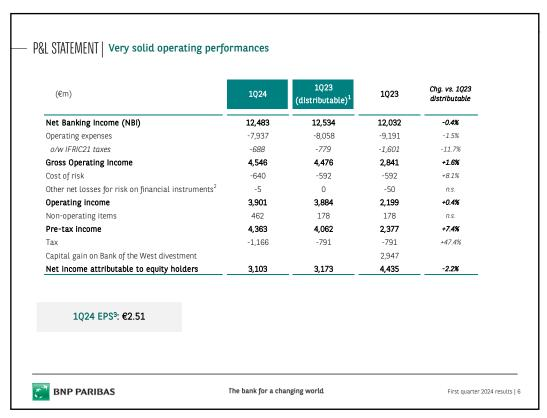
The bank for a changing world

First quarter 2024 results | 2

		1Q24 (€m)	Chg. vs. 10: distributab
Stable revenues driven by very solid business performances within each operating division, offsetting a high 1Q23 base effect at Global Markets. Excluding this effect, revenues rose by ~ 3%.²	— Revenues	12,483	-0.4%
• <b>Positive jaws effect</b> (+1.1 pt). Effects of additional operating efficiency measures (€400m) expected, starting in 2Q24	<ul> <li>Operating expenses</li> </ul>	7,937	-1.5%
Cost of risk <sup>3</sup> still low, due to the quality of the loan portfolio	— Cost of risk <sup>3</sup>	29 bps	
Pre-tax income up sharply	— Pre-tax income	4,363	+7.4%
Very high Net Income <sup>4</sup> , driven by operational performances	— Net Income <sup>4</sup>	3,103	-2.2%
• €1.05bn <b>share buyback</b> finalised on 23 April 2024, and a €4.6 <b>dividend</b> subject to AGM approval on 14 May 2024			
Earnings Per Share <sup>5</sup> up sharply	— Earnings Per Share <sup>5</sup>	€2.51	
Very solid financial structure	— CFT1	13.1%	
<ul> <li>Active management of capital, including the divestment of Personal Finance in Mexico</li> </ul>	02.1	20.270	
Ongoing redeployment of capital from the Bank of the West divestment			
divestment			

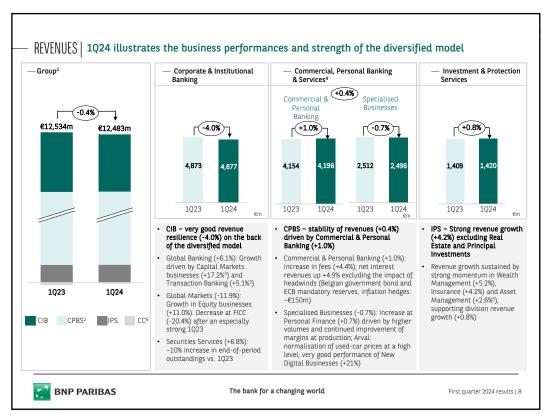


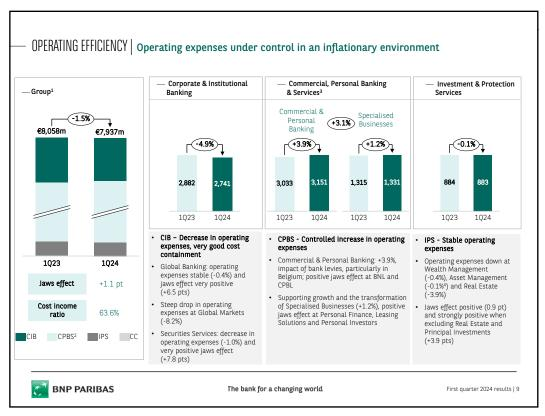


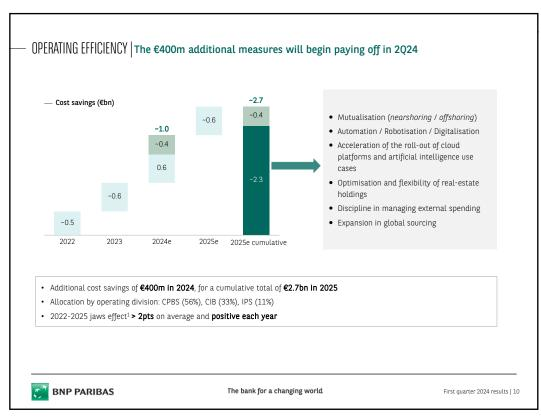


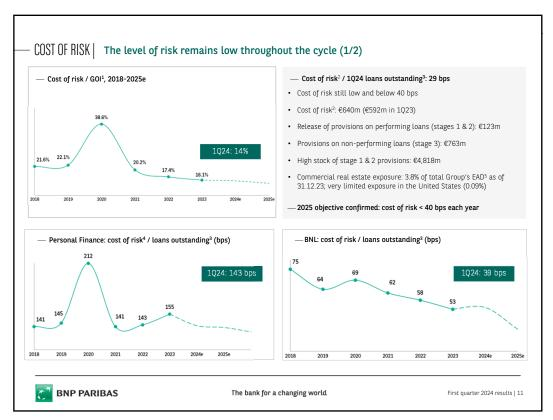
#### EXCEPTIONAL ITEMS | Active portfolio management and impacts of the hyperinflation situation in Türkiye 1023 1Q24 (€m) (distributable) -30 Restructuring costs and adaptation costs (Corporate Centre) -29 IT reinforcement costs (Corporate Centre) -74 -95 Total exceptional operating expenses -103 -125 Reconsolidation of activites in Ukraine<sup>2</sup> (Corporate Centre) 226 Capital gain on the sale of Personal Finance in Mexico (Personal Finance) 118 344 Total other non-operating items Total exceptional items (pre-tax) 241 -125 265 -92 Total exceptional items (after tax) Effects of the hyperinflation situation in Türkiye<sup>3</sup> -107 -29 Impact on pre-tax income Impact on Net Income, Group share -106 -72 BNP PARIBAS The bank for a changing world First quarter 2024 results | 7

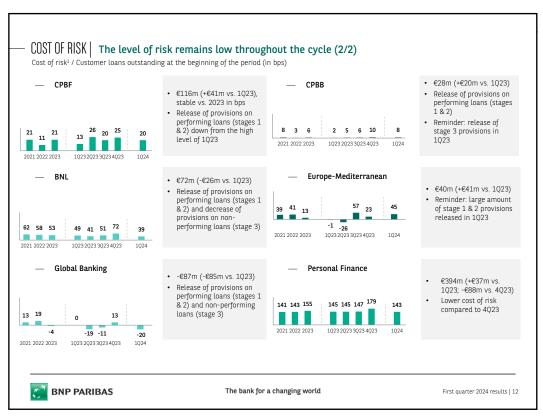
7

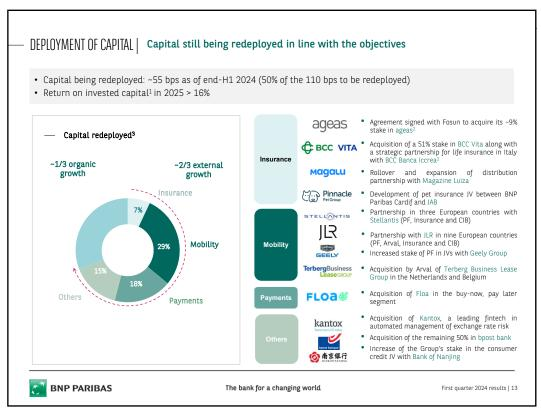


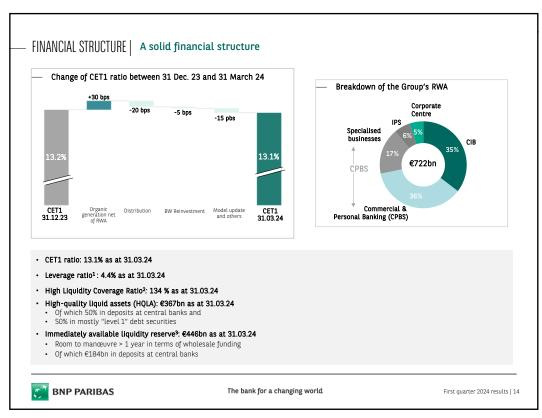


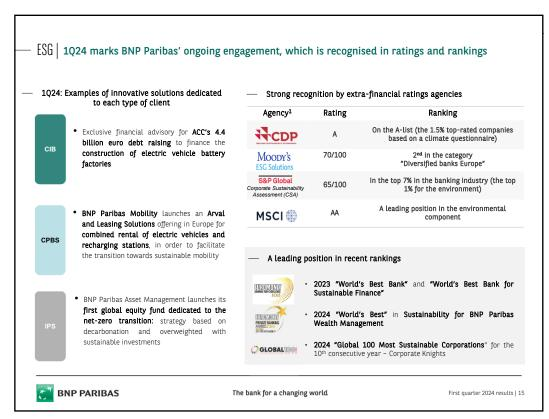


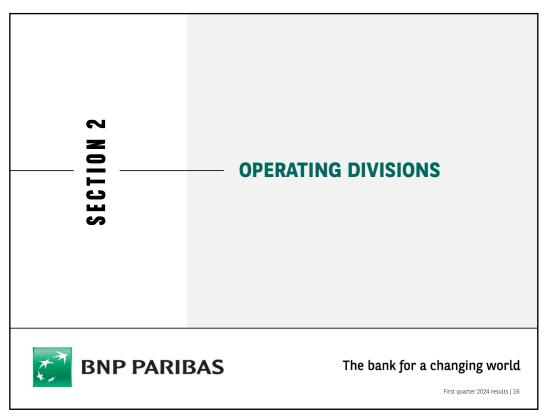


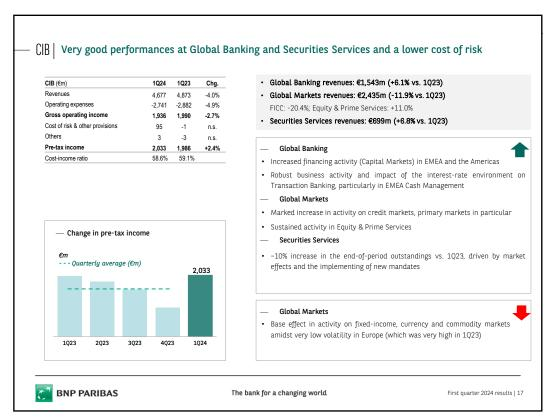


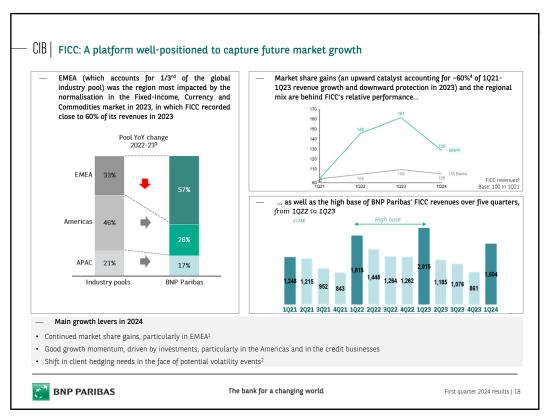


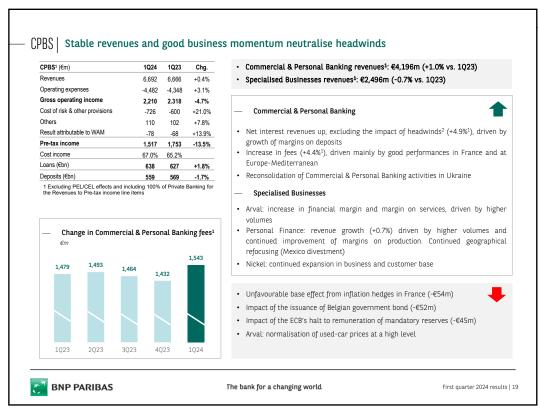


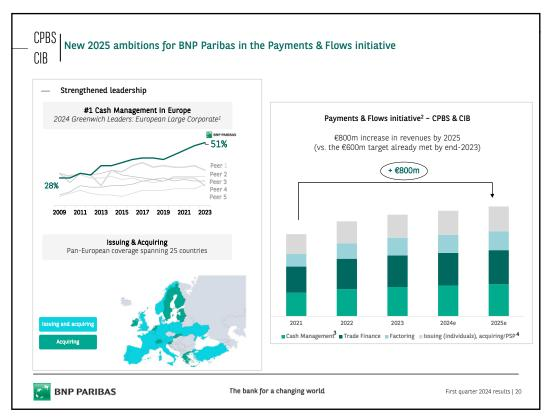


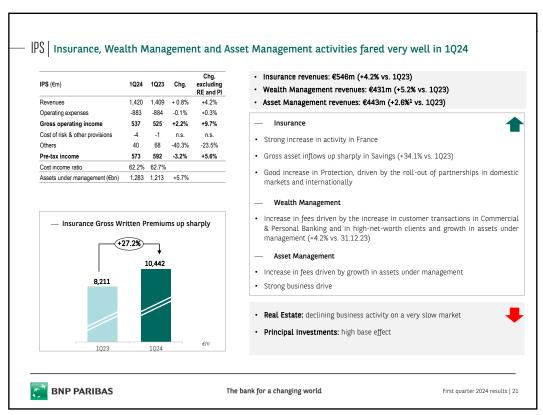


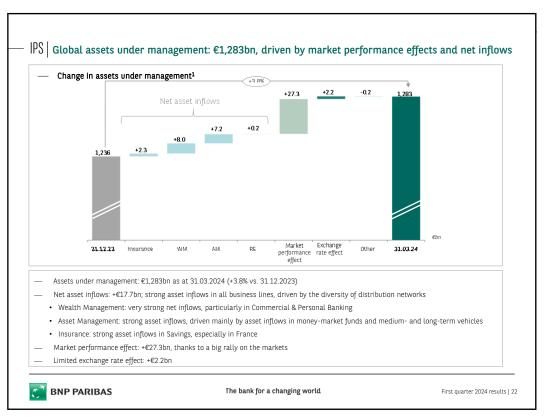












### A REINFORCED INTERNAL CONTROL SET-UP

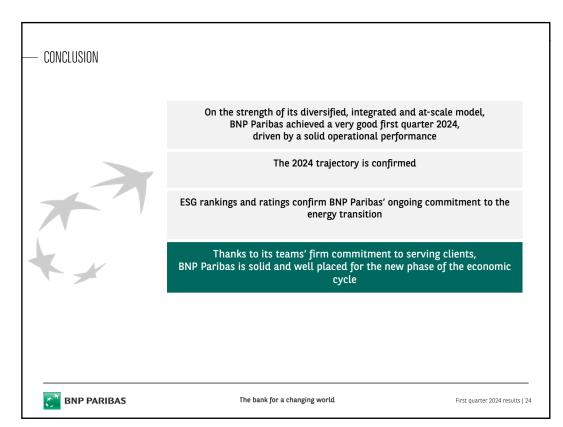
- An even more solid control and compliance set-up and ongoing efforts in inserting a reinforced compliance culture into daily operations
- Ongoing improvement of the operating model for combating money laundering and terrorism financing:
  - A standards-based, risk-adjusted approach, with a risk management set-up shared between business lines and Compliance (know-your-client, reviewing unusual transactions, etc.)
  - · Group-level steering with regular reporting to monitoring and supervisory bodies
- Ongoing reinforcement of set-up for complying with international financial sanctions:
- · Thorough and diligent implementation of measures necessary for enforcing international sanctions as soon as they have been published
- Broad dissemination of the procedures and intense centralisation, guaranteeing effective and consistent coverage of the surveillance perimeter
- · Continuous optimisation of cross-border transaction filtering tools and screening of relationship databases
- · Ongoing improvement of the anti-corruption framework with increased integration into the Group's operational processes
- Intensified on-line training programme: compulsory programmes for all employees on financial security (Sanctions & Embargos, Combating Money Laundering & Terrorism Financing and on Combating Corruption), protecting clients' interests, market integrity, and all topics dealt in the Group's Code of Conduct.
- Ongoing regular missions of the General inspection dedicated to ensuring financial security within entities generating USD flows. These
  successive missions have been conducted since the start of 2015 in the form of 18-month cycles. The first five cycles achieved a steady improvement in
  processing and audit mechanisms. The trend was confirmed during the sixth cycle, which was completed in December 2023.
- The "Cease and Desist Order" order of 30 June 2014, pertaining to violations of US laws and regulations governing economic sanctions, issued jointly by the Prudential Control and Resolution Authority (ACPR) in France and the Board of Governors of the Federal Reserve Board (FRB) in the United States, has been lifted, thus confirming the Group's full accomplishment of its obligations under the remediation plan.



The bank for a changing world

First quarter 2024 results | 23

23



### NOTES (1/2)

Slide 3

1. Restatement of quarterly series reported on 29 February 2024. Results serving as a basis for calculating the distribution in 2023 and reflecting the Group's intrinsic performance post impact of the Bank of the West sale and post ramp-up of the Single Resolution Fund (SRF) excluding extraordinary items

2. Excluding the base effect on Fice In 1223, see Appendix

3. Cost of risk does not include "Other net losses for risk on financial instruments"

- 4. Net Income, Group Share
  5. Earnings per share at end of period calculated on the basis of Net Income excluding the remuneration of undated super subordinated notes in the first quarter 2024 and the average number of shares outstanding during the quarter, see Appendix.

- Slide 4

  1. Change of Group revenues between 2023 (distributable) and 2024 minus change of Group operating expenses between 2023 (distributable) and 2024

  2. Group share

  3. Restatement of quarterly series reported on 29 February 2024. Results serving as a basis for calculating the distribution in 2023 and reflecting the Group's intrinsic performance post impact of the Bank of the West sale and post ramp-up of the Single Resolution Fund (SRF) excluding extraordinary items

  4. Return on Invested Capital: estimated 2025 net Income generated by capital redeployed since 2022, compared to allocated capital (CET1)

Nuce to 1. Restatement of quarterly series reported on 29 February 2024. Results serving as a basis for calculating the distribution in 2023 reflecting the Group's intrinsic performance post impact of the Bank of the West sale and post contribution to the build-up of the Single Resolution Fund (SRF) excluding extraordinary items 2. Charges related to risk of invalidation or non-enforceability of financial instruments granted 3. EPS. Earnings per share calculated on the basis of the 1<sup>st</sup> quarter 2024 Net Income and the average number of shares outstanding during the period; see Appendix

Stude 7.

1. Restatement of quarterly series reported on 29 February 2024. Results serving as a basis for calculating the distribution in 2023 reflecting the Group's intrinsic performance post impact of the Bank of the West sale and post contribution to the build-up of the Single Resolution Fund (SRF) excluding extraordinary items 2.60% stake in Ukrsibbank. The remaining 40% is held by the European Bank for Reconstruction and Development 3. Impact of the implementation of IAS 29 and taking into account the efficiency of the hedge in Türkiye (CPI Linkers)

- Slide 8

  1. Distributable base for 1023
  2. Including 2/3 of Private Banking (excluding PEL/CEL effects in France)
  3. At constant scope and exchange rates
  4. Including 100% of Private Banking (excluding PEL/CEL effects in France)
  5. Excluding Real Estate and Principal Investments
  6. Corporate Centre

- Slide 9
- Sulter 9

  1. Distributable base for 1023

  2. Including 2/3 of Private Banking (excluding PEL/CEL effects in France)

  3. Including 100% of Private Banking (excluding PEL/CEL effects in France)

  4. Excluding Real Estate and Principal Investments

Slide 10
1. 2022-2025 CAGR of Group Revenues less 2022-2025 CAGR of Group operating expenses, excluding Bank of the West



The bank for a changing world

First quarter 2024 results | 25

25

### NOTES (2/2)

Slide 11

GOI: Excluding exceptional items, excluding contribution of Bank of the West and 2023 distributable base to reflect the Group's intrinsic performance post impact of the divestment of Bank of the West and post SRF build-up; application of IFRS 17 and IFRS 5 effective 2022

2. Cost of risk excluding "Other net losses for risk on financial instruments"

3. Customer loans outstandings at start of period

4. Personal Finance: Cost of risk / Ioans outstanding, 2024e and 2025e data only include strategic Personal Finance activities

5. Group's Exposure at Default (EAD)

### Slide 12

Cost of risk excluding "Other net losses for risk on financial instruments"

- Stude 13

  1. Return on Invested Capital: Estimated 2025 Net Income generated by capital redeployed since 2022, compared to allocated capital (CET1)

  2. Subject to necessary regulatory authorisations

  3. 2025 projection of capital based on capital redeployed as of 31.12.2023

- Sude 14

  1. Calculated in accordance with Regulation (EU) 2019/876

  2. LCR at the end of the period calculated in accordance with Regulation (CRR) 575/2013 Art. 451a

  3. Liquid market assets or eligible assets in central banks (counterbalancing capacity), taking into account prudential standards, notably US standards, minus intra-day payment system needs

ding to rating agencies reports, (MSCI, March 2024; Moody's, Sept. 2023; CDP, 2023; S&P DGSI, April 2024)

#### Slide 18

- Slide 18

  FICC gained market shares in 2023 in EMEA
  2.Elections, Central banks decisions in particular
  3. Source: revenue pools based on Coalition Greenwich FY23 Competitor Analytics. Geographical mix based on internal revenues and taxonomy of BNP Paribas, FICC refers to Global Macro and Global Credit businesses, excluding Fixed Income Prime Brokerage.

  4. Source: Group's internal estimates based on available market data
  5. Based on published revenues, including XVA. US banks: Citi, MS, GS, JPM, BoA. BNP Paribas revenues include DCM and DEC Commodities in 2021, 2022, 2023 and 2024
- Slide 19

- Including 100% of Private Banking excluding PEL/CEL effects
   Issuance of Belgian government bonds, inflation hedges in France and non-remuneration of mandatory reserves


2. Isolated by Designa, preclamatic programs and programs


1. Excluding Real Estate and Principal Investments Slide 22 1. Including distributed assets



The bank for a changing world

First quarter 2024 results | 26





# FIRST QUARTER 2024 RESULTS

# **APPENDICES**

25 APRIL 2024



The bank for a changing world

1

### DISCLAIMER

The figures included in this presentation are unaudited.

As a reminder, on 29 February 2024 BNP Paribas reported restated quarterly series for 2023 to reflect, in particular, the end of the build-up of the Single Resolution Fund (SRF), effective 1 January 2024, and the assumption of a similar contribution to local bank taxes at a level estimated at about 200 million euros annually beginning in 2024, as well as an accounting heading separated from cost of risk and entitled "Other net losses for risks on financial instruments", beginning in the fourth quarter 2023. This presentation reflects this restatement.

This presentation includes forward-looking statements based on current beliefs and expectations about future events. Forward-looking statements include financial projections and estimates and their underlying assumptions, statements regarding plans, objectives and expectations with respect to future events, operations, products and services, and statements regarding future performance and avensubject to inherent risks, uncertainties and assumptions about BNP Paribas and its subsidiaries and investments, developments of BNP Paribas and its subsidiaries, banking industry trends, future capital expenditures and acquisitions, changes in economic conditions globally, or in BNP Paribas' principal local markets, the competitive market and regulatory factors. Those events are uncertain, their outcome may differ from current expectations which may in turn significantly affect expected results.

Consequently, actual results may differ from those projected or implied in these forward-looking statements due to a variety of factors. These factors include among others: i) BNP Paribas's ability to achieve its objectives, ii) the impacts from central bank interest rate policies, whether due to continued elevated interest rates or potential significant reductions in interest rates, iii) changes in regulatory capital and liquidity rules, iv) continued elevated levels of, or any resurgence in, inflation and its impacts, vy) the various geopolitical uncertainties and impacts related notably to the invasion of Ukraine and the conflict in the Middle East, or vi) the precautionary statements included in this presentation.

BNP Paribas undertakes no obligation to publicly revise or update any forward-looking statements in light of new information or future events. It should be recalled in this regard that the Supervisory Review and Evaluation Process is carried out each year by the European Central Bank, which can modify each year its capital adequacy ratio requirements for BNP Paribas.

The information contained in this presentation as it relates to parties other than BNP Paribas or derived from external sources has not been independently verified and no representation or warranty expressed or implied is made as to, and no reliance should be placed on, the fairness, accuracy, completeness or correctness of the information or opinions contained herein. Neither BNP Paribas nor its representatives shall have any liability whatsoever in negligence or otherwise for any loss however arising from any use of this presentation or its contents or otherwise arising in connection with this presentation or any other information or material discussed

The sum of values contained in the tables and analyses may differ slightly from the total reported due to rounding. The alternative performance measures are defined in the press release published jointly with this presentation.



The bank for a changing world

First quarter 2024 results | 2

2

### GROUP | 1Q24 Simplified profit & loss statement

	1Q24	1Q23	1Q24 /	1Q23	1Q24 /
€m		Distributable	1Q23 Distr.		1Q23
Group					
Revenues	12,483	12,534	-0.4%	12,032	+3.7%
Operating Expenses and Dep.	-7,937	-8,058	-1.5%	-9, 191	-13.6%
Gross Operating Income	4,546	4,476	+1.6%	2,841	+60.0%
Cost of Risk	-640	-592	+8.1%	-592	+8.1%
Other net losses for risk on financial instruments	-5	0	n.s.	-50	-90.0%
Operating Income	3,901	3,884	+0.4%	2,199	+77.4%
Share of Earnings of Equity-Method Entities	221	178	+24.2%	178	+24.2%
Other Non Operating Items	241	0	n.s.	0	n.s.
Pre-Tax Income	4,363	4,062	+7.4%	2,377	+83.5%
Corporate Income Tax	-1,166	-791	+47.4%	-791	+47.4%
Net Income Attributable to Minority Interests	-94	-98	-4.1%	-98	-4.1%
Net Income from discontinued activities	0	0	n.s.	2,947	n.s.
Net Income Attributable to Equity Holders	3,103	3,173	-2.2%	4,435	-30.0%
Cost/income	63.6%	64.3%	-0.7 pt	76.4%	-12.8 pt

Allocated equity available in quarterly series

 Based on the restatement of quarterly series reported on 29 February 2024. 2023 distributable result serving as a basis for calculating the distribution in 2023 and reflecting the Group's intrinsic performance post impact of the Bank of the West sale and post ramp-up of the Single Resolution Fund (SRF) excluding extraordinary items

BNP PARIBAS

The bank for a changing world

First quarter 2024 results | 3

3



4

### CIB | 1024 Simplified profit & loss statement

	1Q24	1Q23	1Q24 /
€m			1Q23
Corporate and Institutional Banking			
Revenues	4,677	4,873	-4.0%
Operating Expenses and Dep.	-2,741	-2,882	-4.9%
Gross Operating Income	1,936	1,990	-2.7%
Cost of Risk and others	95	-1	n.s.
Operating Income	2,031	1,990	+2.1%
Share of Earnings of Equity-Method Entities	3	3	-7.6%
Other Non Operating Items	0	-6	-95.6%
Pre-Tax Income	2,033	1,986	+2.4%
Cost/Income	58.6%	59.1%	-0.5 pt

Allocated equity available in quarterly series

- Operating expenses: -4.9% vs. 1Q23 (-4.7% at constant scope and exchange rates)
- Decrease in operating expenses in part due to the base effect with respect to local banking taxes similar to the contributions to the Single Resolution Fund
- Positive jaws effect of 0.9 pt (1.2 pts at constant scope and exchange rates)
- Net provision releases of €95m, including in Stage 3
- Pre-tax income: +2.4% vs. 1Q23 (+2.9% at constant scope and exchange rates)

🌌 BNP PARIBAS

The bank for a changing world

First quarter 2024 results | 5

5

### $\text{CIB} \mid \text{Global Banking}$ – Very strong performance and lower cost of risk

#### Very strong business drive

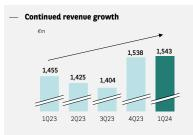
- In financing, very good business momentum in EMEA in bond markets (market up by  $26\%^1$  vs. 1Q23) and syndicated loans (market up by  $14\%^1$
- Transaction Banking: very good activity in EMEA and the Americas, particularly in Cash Management
- Loans (€178bn, -1.4%2 vs. 1Q23): loans up by 0.4%2 vs. 4Q23
- Deposits (€217bn, +1.0%² vs. 1Q23): further growth in deposits

#### Confirmed leadership

- Leader¹ in EMEA in syndicated loans and bond issuance
- Leader<sup>3</sup> in European Large Corporate Transaction Banking (trade finance
- · Global and EMEA leader4 in sustainable financing

### Record revenues this quarter, up by 6.1% vs. 1Q23

- · Increase in EMEA and the Americas
- Very strong increase in the Capital Markets platform in the Americas (+30%  $^{\rm 5}$  vs. 1Q23) and EMEA (+19%  $^{\rm 5}$  vs. 1Q23)
- Strong increase in Transaction Banking, particularly in EMEA (+11% vs. 1023) with deposits in Cash Management almost stable during the quarter







🌠 BNP PARIBAS

The bank for a changing world

First quarter 2024 results | 6

### CIB | Global Banking - 1Q24 Simplified profit & loss statement

	1Q24	1Q23	1Q24 /
€m			1Q23
Global Banking			
Revenues	1,543	1,455	+6.1%
Operating Expenses and Dep.	-730	-733	-0.4%
Gross Operating Income	813	721	+12.7%
Cost of Risk and others	87	1	n.s.
Operating Income	900	723	+24.5%
Share of Earnings of Equity-Method Entities	1	1	+45.7%
Other Non Operating Items	0	0	n.s.
Pre-Tax Income	901	724	+24.5%
Cost/Income	47.3%	50.4%	-3.1 pt

Allocated equity available in quarterly series

- Operating expenses: -0.4% vs. 1Q23
- Very positive jaws effect (+6.5 pts)
- Net provision releases of €87m, including in Stage 3

Pre-tax income: +24.5% vs. 1Q23 (+25.7% at constant scope and exchange rates)



🌌 BNP PARIBAS

The bank for a changing world

First quarter 2024 results | 7

7

### $\hbox{\it CIB} \ | \ \hbox{\it Global Markets} - \hbox{\it Sustained activity on credit and equity markets}$

#### Credit markets:

- Overall activity up sharply, particularly in primary markets in the
- Equity markets:
- Sustained activity, in particular in prime brokerage
- Fixed income, currencies and commodities markets:
- Market normalised in 1Q24 with very low volatility, particularly in the first two months, which led to less robust activity compared to the high volumes of 1Q23, with demand picking up, however, in March
- Confirmation of leadership on multi-dealer electronic platforms
- Revenues: 11.9% vs. 1023
- Equity & Prime Services (+11.0% vs. 1Q23): good performance driven particularly by prime brokerage activities (revenues up by 44% with an increase in balances). Steep increase in APAC



Rankings on multi-dealer electronic platforms

Currency markets

#1 in global volumes $^1$ 

Fixed-Income markets #1 in € government bonds² #1 on local market swaps³


#2 on iTraxx CDS indexes in €4 Credit markets

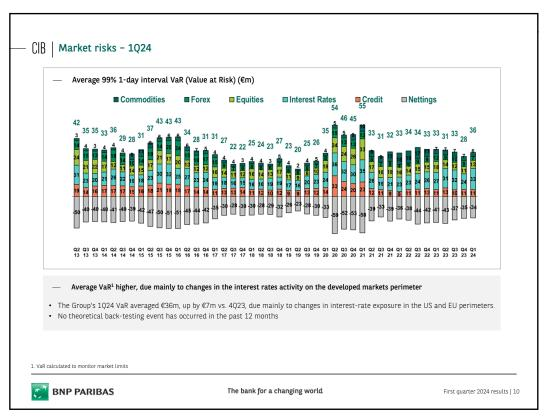


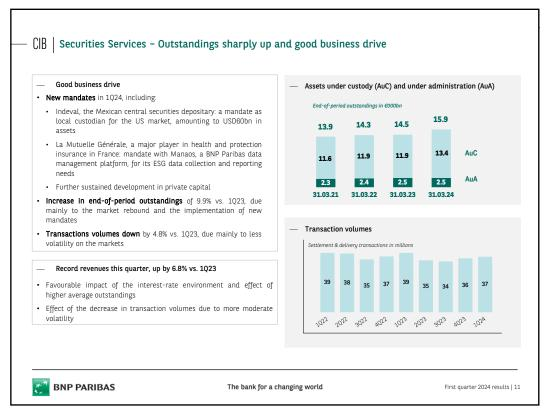
BNP PARIBAS

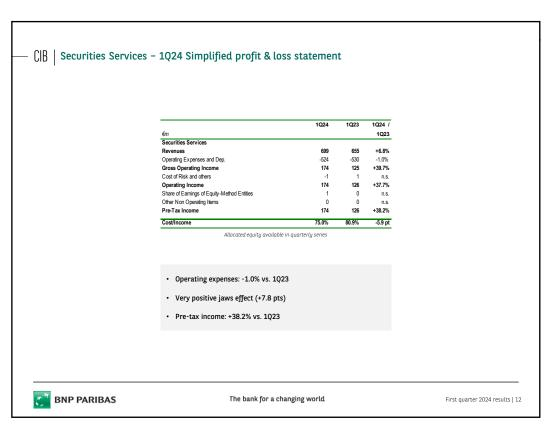
The bank for a changing world

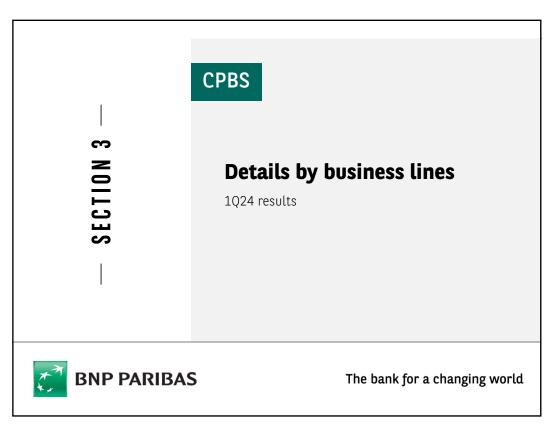
First quarter 2024 results | 8



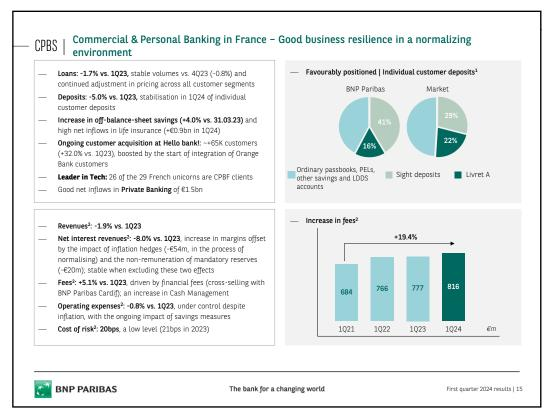


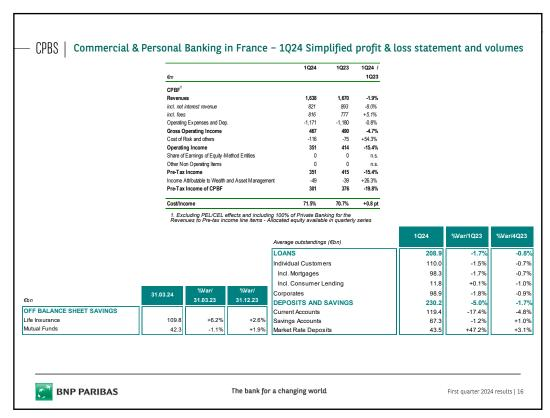


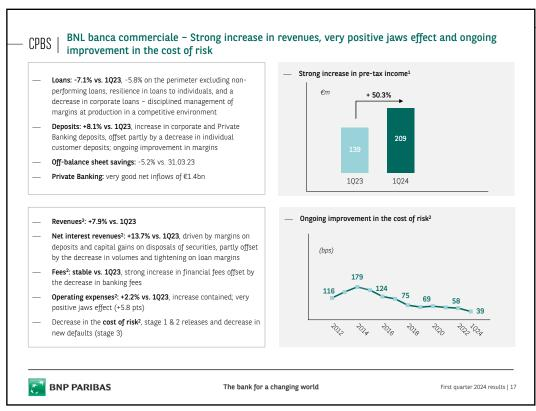


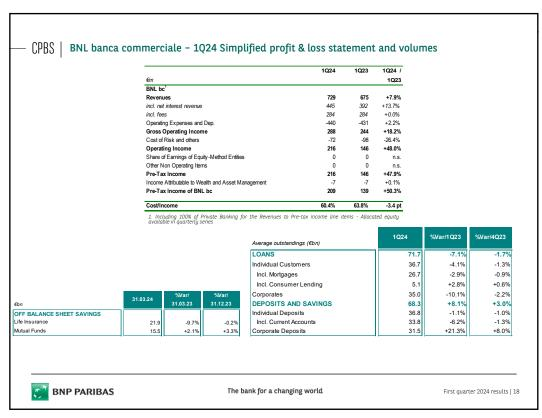


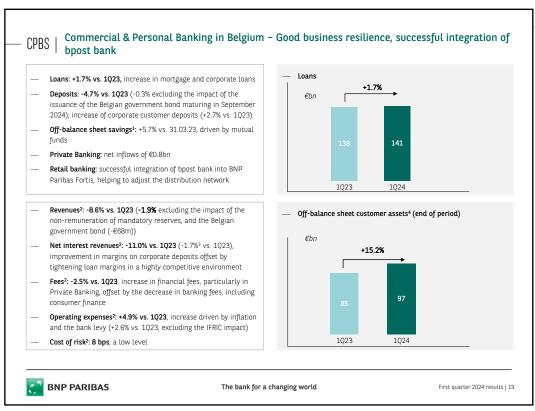
#### CPBS | 1Q24 Simplified profit & loss statement 1Q24 / 1Q23 Commercial, Personal Banking & Services<sup>1</sup> Operating Expenses and Dep. Gross Operating Income Cost of Risk and others +3.1% -4.7% +21.0% -13.6% 2,318 -600 1,718 Operating Income Share of Earnings of Equity-Method Entities Other Non Operating Items +1.8% 1,821 -12.4% Pre-Tax Income Income Attributable to Wealth and Asset Management +13.9% 67.0% 65.2% +1.8 pt Excluding PEL/CEL effects and Including 100% of Private Banking for the Revenues to Pre-tax income line items - Allocated equity available in quarterly series Revenues1: +0.4% vs. 1Q23 Increase in Commercial & Personal Banking revenues (+1.0%), driven by the increase in net interest revenues (+4.9%), excluding the negative impacts of the non-remuneration of ECB mandatory reserves, inflation hedges, and the Belgian government bond, and good resiliency in fees • Decrease in revenues at Specialised Businesses (-0.7%) related to the normalisation of used-car prices at Arval • Increase in Personal Finance revenues (+0.7%), driven by volume growth (Stellantis) Nickel: continued expansion in business and customer base Operating expenses1: +3.1% vs. 1023 Impacts of inflation, particularly in Türkiye and Poland, the reconsolidation of Ukraine, and the Belgian bank levies, partly offset by savings, particularly in France and at Personal Finance with the geographical refocusing $Positive\ jaws\ effects:\ BNL,\ CPBL,\ Personal\ Finance,\ Leasing\ Solutions\ and\ Personal\ Investors$ Cost of risk1: increase due in particular to the base effect at Europe-Mediterranean and CPBF (stage 1 and 2 releases in 1Q23) Pre-tax income<sup>2</sup>: -13.5% vs. 1Q23, related to the change in cost of risk 🌠 BNP PARIBAS The bank for a changing world First quarter 2024 results | 14

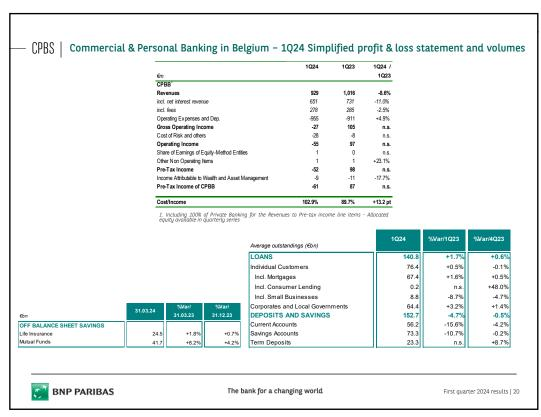


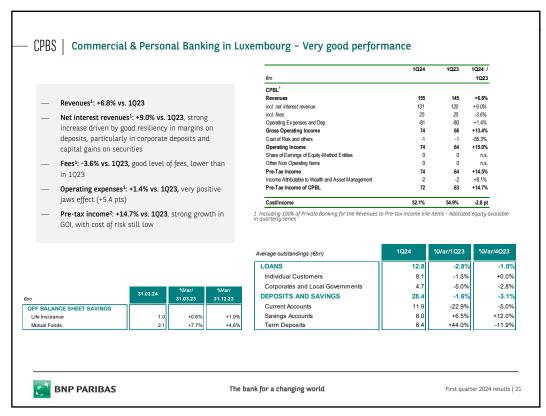


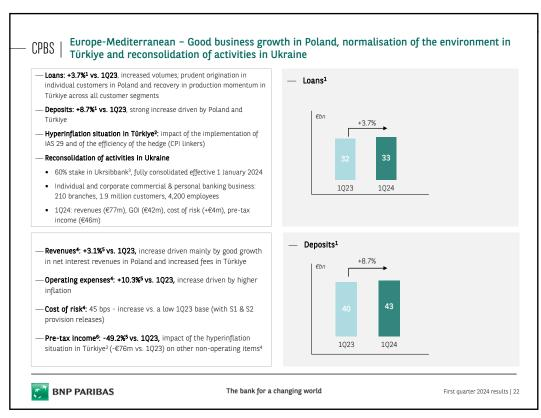


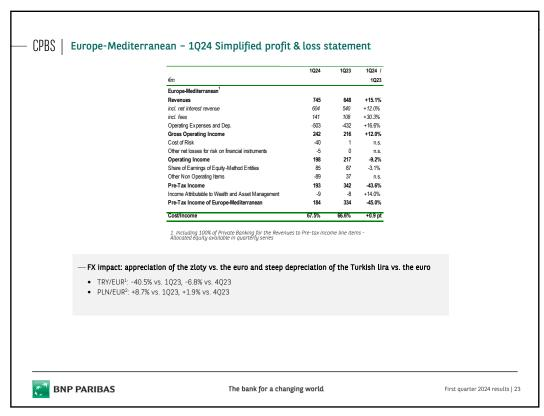


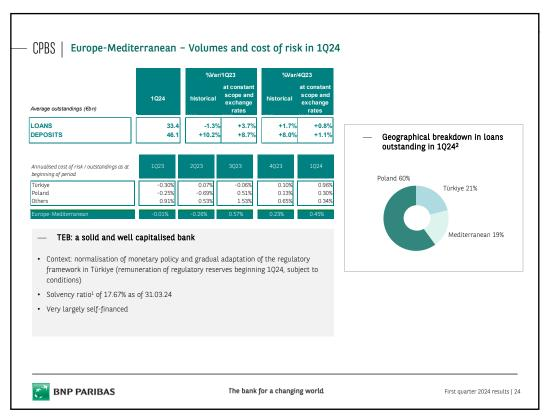


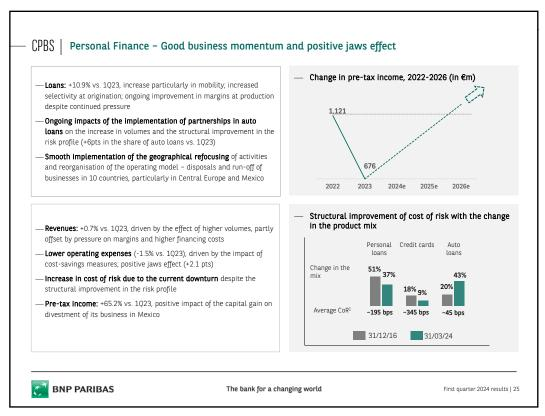





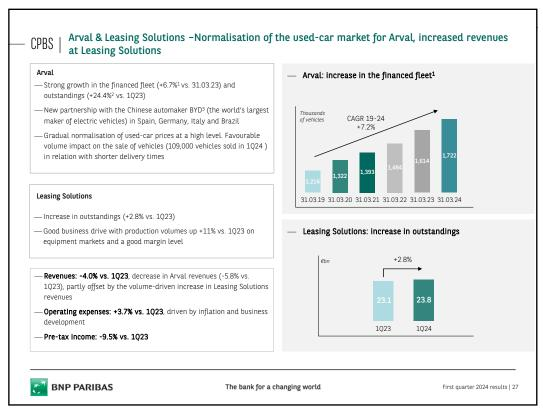
















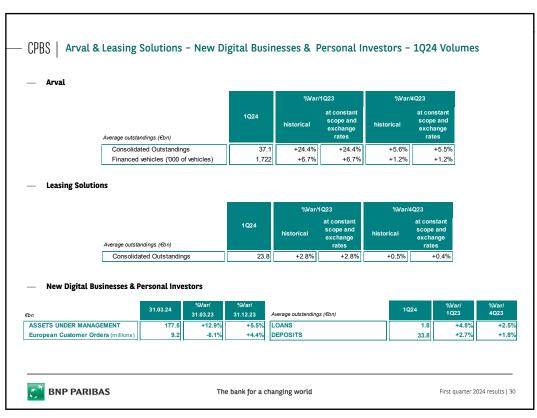



The bank for a changing world

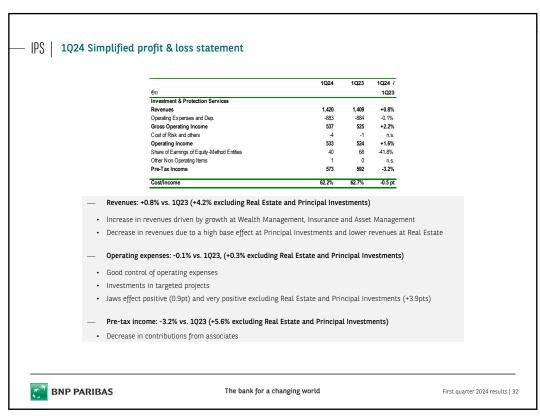
First quarter 2024 results | 29

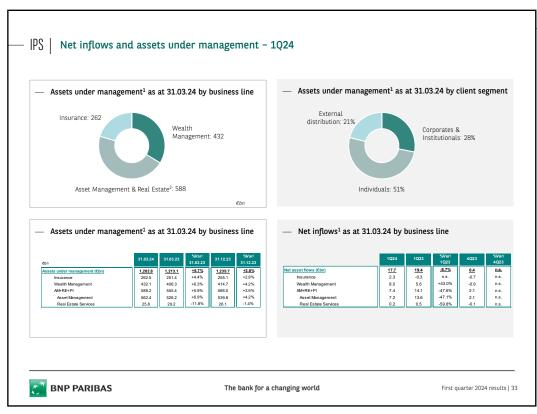
29

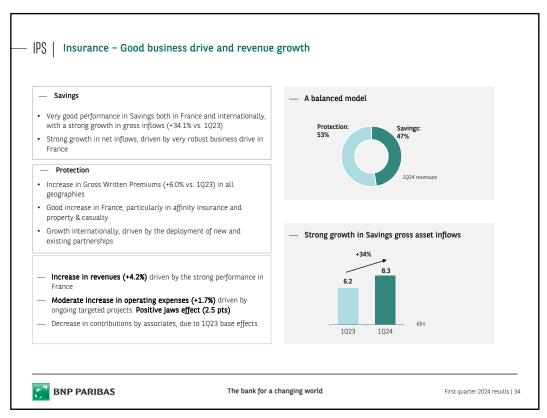
🌌 BNP PARIBAS











### IPS | Insurance - 1Q24 Simplified profit & loss statement

	1Q24	1Q23	1Q24 /
€m			1Q23
Insurance			
Revenues	546	524	+4.2%
Operating Expenses and Dep.	-205	-202	+1.7%
Gross Operating Income	341	322	+5.8%
Cost of Risk and others	0	0	n.s.
Operating Income	341	322	+5.8%
Share of Earnings of Equity-Method Entities	43	59	-27.5%
Other Non Operating Items	1	0	n.s.
Pre-Tax Income	385	381	+1.0%
Cost/Income	37.6%	38.5%	-0.9 pt

Allocated equity available in quarterly series

- IFRS 17 "Insurance contracts" has replaced IFRS 4 "Insurance contracts" since 01.01.23. IFRS 17 entered into force at the same time as the implementation of IFRS 9 for insurance activities.
- The impact of volatility generated by the fair value accounting of assets through profit and loss (IFRS 9) is presented in Corporate Centre and therefore has no impact on Insurance revenues.

BNP PARIBAS

The bank for a changing world

First quarter 2024 results | 35

35

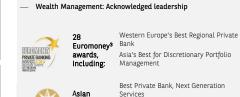
#### Wealth and Asset Management<sup>1</sup> - Dynamic business activity and revenue growth at Wealth Management and Asset Management<sup>2</sup>

### Wealth Management

Good net asset inflows (€8bn in 1Q24) especially in Commercial & Personal Banking and with high-net-worth clients and increase in assets under management with a positive market  $% \left( 1\right) =\left( 1\right) \left( 1\right) \left$ performance impact

### Asset Management<sup>2</sup>:

- Sustained net inflows (€7.2bn in 1Q24), driven by net inflows into money-market funds and passively managed funds
- Launch of two new bond ETFs with an active ESG approach
- Real Estate: Strong decline in revenues, due to the slowdown in the real-estate market
- Good growth of revenues at Wealth Management (+5.2% vs. 1023), driven by increased fees, and at Asset Management<sup>2</sup> (+2.6% vs. 1023), driven by the increase in assets under management
- Revenues down with a high base effect at Principal Investments and lower revenues in a market that slowed considerably at Real
- Very positive jaws effect (+4.5 pts) excluding the current downturn impact at Real Estate and Principal Investments



Banker4



Best International Private Bank


Discretionary Portfolio Management

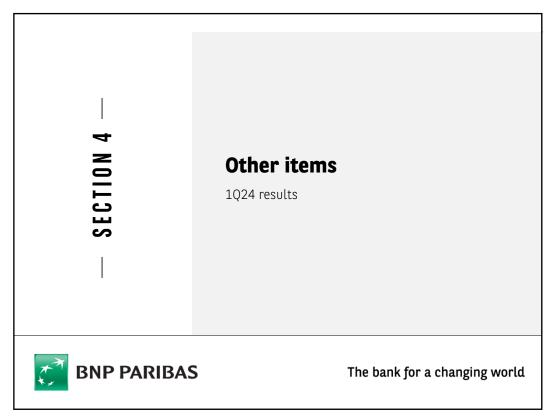


🌠 BNP PARIBAS

The bank for a changing world

First quarter 2024 results | 36





# - CORPORATE CENTRE | Restatements of the volatility and attributable operating expenses related to insurance activities

	1Q24	1Q23	1Q24 /
€m			1Q23
Corporate Center: restatement related to insurance activities of the volatility (IFRS9) and attributable	e costs (internal distribu	tors)	
Revenues	-274	-266	+3.2%
Incl. Restatement of the volatility (Insurance business)	-7	-16	-59.3%
Incl. Restatement of attributable costs (Internal Distributors)	-267	-250	+7.2%
Operating Expenses and Dep.	267	250	+7.2%
Incl. Restatement of attributable costs (Internal Distributors)	267	250	+7.2%
Gross Operating Income	-7	-16	-59.3%
Operating Income	-7	-16	-59.3%
Pre-Tax Income	-7	-16	-59.3%

Allocated equity available in quarterly series

- As of 01.01.23, Corporate Centre includes two restatements related to the application of IFRS 17, alongside the implementation of IFRS 9 for insurance activities. For a better readability, these restatements will be reported separately each quarter.
- Operating expenses deemed "attributable to insurance activities" are recognised in deduction of Revenues and no longer booked in operating expenses. The impact of these entries for internal distributors is presented in Corporate Centre. These entries have no impact on gross operating income
- The impact of volatility generated by the fair value accounting of assets through profit and loss (IFRS 9) is presented in Corporate Centre and therefore has no impact on Insurance revenues.

BNP PARIBAS

The bank for a changing world

First quarter 2024 results | 39

39

### CORPORATE CENTRE | Excluding the restatements related to insurance activities

	1Q24	1Q23	1Q24 /	1Q23
€m		Distributable	1Q23 Dist	
Corporate Center excl. restatement related to insurance activities of the volatil	ity (IFRS9) and attributable cos	sts (internal distrib	utors)	
Revenues	153	24	n.s.	-478
Operating Expenses and Dep.	-208	-297	-30.2%	-1,430
Incl. Restructuring, IT Reinforcement and Adaptation Costs	-103	-125	-17.6%	-361
Gross Operating Income	-54	-273	-80.1%	-1,909
Cost of Risk	-10	6	n.s.	6
Other net losses for risk on financial instruments	0	0	n.s.	-50
Operating Income	-64	-267	-75.8%	-1,952
Share of Earnings of Equity-Method Entities	82	12	n.s.	12
Other Non Operating Items	227	-1	n.s.	-1
Pre-Tax Income	244	-256	n.s.	-1.941

Allocated equity available in quarterly serie

- Revenues
- Revaluation of proprietary credit risk included in derivatives (DVA): -€26m (-€54m in 1Q23)
- A favourable interest-rate environment
- Operating expenses
- Restructuring and adaptation costs: -€29m (-€30m in 1Q23)
- IT reinforcement costs: -€74m (-€95m in 1Q23)
- Other non-operating expenses:
- Reconsolidation of commercial banking activities in Ukraine: +€226m
- Contribution of associates
- 1024 pre-tax income: +€244m



The bank for a changing world

First quarter 2024 results | 40

### IFRIC 21 | Breakdown of taxes and contributions subject to IFRIC 21 - 1Q24

m€	1024	1Q23 distributable	1Q23 restated
CIB	-71	-194	-194
Global Banking	-28	-52	-52
Global Markets	-37	-128	-128
Securities Services	-6	-13	-13
Commercial, Personal Banking and Services	-538	-522	-522
Commercial & Personal banking in the Euro Zone	-442	-430	-430
Commercial & Personal Banking in France <sup>1</sup>	-68	-73	-73
BNL bc 1	-7	-15	-15
Commercial & Personal Banking in Belgium <sup>1</sup>	-359	-331	-331
Commercial & Personal Banking in Luxembourg <sup>1</sup>	-8	-11	-11
Commercial & Personal Banking outside the Euro Zone	-34	-30	-30
Europe-Mediterranean1	-34	-30	-30
Specialised Businesses	-61	-63	-63
Personal Finance	-46	-46	-46
Arval & Leasing Solutions	-10	-16	-16
New Digital Businesses & Personal Investors <sup>1</sup>	-5	-1	-1
Investment & Protection Services	-27	-27	-27
Insurance	-1	-3	-3
Wealth Management	-22	-21	-21
Asset Management (including Real Estate & Principal Investments)	-4	-3	-3
Corporate Centre	-52	-36	-858
TOTAL	-688	-779	-1,601

 Reminder: end of the buildup of the Single Resolution Fund (SRF) starting in 2024

–€1,002m contribution to SRF paid in 2023 (including €797m in 1023)

n 1023)

Reminder: 29 February 2024
restatement reflecting the end of the build-up of the SRF and the assumption of a similar contribution to local banking taxes at a level estimated at €200m, allocated to divisions and business lines

1.Including 2/3 of Private Banking

BNP PARIBAS

S The bank for a changing world

First quarter 2024 results | 41

41

### NUMBER OF SHARES AND EARNINGS PER SHARE

Number of Shares

in millions	31-Mar-24	31-Mar-23
Number of Shares (end of period)	1,147	1,234
Number of Shares excluding Treasury Shares (end of period)	1,137	1,232
Average number of Shares outstanding excluding Treasury Shares	1,145	1,233

Reminder: 16,666,738 shares acquired between 4 March 2024 and 23 April 2024 under 2024 BNP Paribas' share buyback programme, of which 8,222,191 shares as at 29 March 2024

Earnings Per Share (EPS)

in millions	31-Mar-24
Net income attributable to equity holders	3,103
Remuneration net of tax of Undated Super Subordinated Notes	-167
Exchange rate effect on reimbursed Undated Super Subordinated Notes	-58
Net income attributable to equity holders, after remuneration and exchange rate effect on Undated Super Subordinated Notes	2,878
Average number of Shares outstanding excluding Treasury Shares	1,145

BNP PARIBAS

The bank for a changing world

First quarter 2024 results | 42

### BOOK VALUE PER SHARE

in millions of euros	31-Mar-24	31-Mar-23	
Shareholders' Equity Group share	125,011	127,145	(1)
of which Changes in assets and liabilities recognised directly in equity (valuation reserve)	-3,057	-3,199	
of which Undated Super Subordinated Notes	12,143	13,471	(2)
of which Remuneration net of tax payable to holders of Undated Super Subordinated Notes	141	113	(3)
Net Book Value (a)	112,727	113,561	(1)-(2)-(3)
Goodwill and intangibles	9,600	9,119	•
Tangible Net Book Value (a)	103,127	104,442	
Number of Shares excluding Treasury Shares (end of period) in millions	1,137	1,232	
Book Value per Share (euros)	99.1	92.2	
of which book value per share excluding valuation reserve (euros)	101.8	94.8	
Net Tangible Book Value per Share (euros)	90.7	84.8	

(a) Excluding Undated Super Subordinated Notes and remuneration net of tax payable to holders of Undated Super Subordinated Notes

BNP PARIBAS

The bank for a changing world

First quarter 2024 results | 43

43

### RETURN ON EQUITY AND PERMANENT SHAREHOLDERS' EQUITY (1/2)

 Permanent Shareholders' Equity Group share, not revaluated, used for the calculation of ROE and ROTE (based on reported results)

in millions of euros	31-Mar-24	31-Mar-23	
Net Book Value	112,727	113,561	(1)
of which changes in assets and liabilities recognised directly in equity (valuation reserve)	-3,057	-3,199	(2)
of which 2022 dividend distribution project		5,773	(3)
of which 2023 dividend distribution project	5,790	7,909	(4)
of which assumption of distribution of 2024 net income	7,450		(5)
Annualisation of restated result (a)	10,104	10,227	(6)
Restatement of remuneration of Undated Super Subordinated Notes for the annualised calculation	-565	-463	(7)
Permanent shareholders' equity, not revaluated, used for the calculation of ROE (b)	112,083	112,842	(1)-(2)-(3)-(4)-(5)+(6)+(7)
Goodwill and intangibles	9,600	9,119	
Tangible permanent shareholders' equity, not revaluated, used for the calculation of ROTE (b)	102,483	103,723	
Average permanent shareholders' equity, not revaluated, used for the ROE calculation (c)	109,430	109,971	
Average tangible permanent shareholders' equity, not revaluated, used for the ROTE calculation (d)	99,802	99,416	

- a) 3 \* 1024 Net Income Group share excluding exceptional items but including IT reinforcement, adaptation and restructuring costs and excluding contribution to levies after tax (see details on IFRIC 21 slide)
- (b) Excluding Undated Super Subordinated Notes, remuneration net of tax payable to holders of Undated Super Subordinated Notes, and including the assumptions of distribution of net income
- (c) Average Permanent shareholders' equity: average between beginning of the year and end of the period including in particular annualised net income as at 31 March 2024 with exceptional items and contribution to taxes not annualised (Permanent Shareholders' equity = Shareholders' equity attributable to shareholders changes in assets and liabilities recognised directly in equity Undated Super Subordinated Notes remuneration net of tax payable to holders of Undated Super Subordinated Notes dividend distribution assumption)
- (d) Average Tangible permanent shareholders' equity: average between beginning of the year and end of the period including in particular annualised net income as at 31 March 2024 with exceptional items and contribution to taxes not annualised (Tangible permanent shareholders' equity = permanent shareholders' equity intangible assets goodwill)



The bank for a changing world

First quarter 2024 results | 44

### RETURN ON EQUITY AND PERMANENT SHAREHOLDERS' EQUITY (2/2)

Calculation of Return on Equity

in millions of euros	31-Mar-24	31-Mar-23
Net income Group share	3,103	4,435
Exceptional items (after tax) (a)	265	2,383
of which exceptional items (not annualised)	334	2,470
of which IT reinforcement and restructuring costs (annualised)	-69	-87
Contribution to the Single Resolution Fund (SRF) and levies after tax	-599	-1,444
Net income Group share, not revaluated (exceptional items, contribution to SRF and taxes not annualised) (b)	13,483	15,009
Remuneration net of tax of Undated Super Subordinated Notes and exchange effect	-790	-610
Impact of annualised IT reinforcement and restructuring costs	-276	-348
Net income Group share used for the calculation of ROE/ROTE (c)	12,417	14,052
Average permanent shareholders' equity, not revaluated, used for the ROE calculation (d)	109,430	109,971
Return on Equity (ROE)	11.3%	12.8%
Average tangible permanent shareholders' equity, not revaluated, used for the ROTE calculation (e)	99,802	99,416
Return on Tangible Equity (ROTE)	12.4%	14.1%

- (a) See slide 7
- (b) Based on annualised reported 1Q24 Net Income, Group share, (6)=4\*[(1)-(2)-(5)]+(3)+(5)
- (c) Based on annualised reported 1024 Net income, Group share
  (d) Average Permanent shareholders' equity: average between beginning of the year and end of the period including in particular 1024 annualised reported Net Income with exceptional items and taxes not annualised (Permanent Shareholders' equity = Shareholders' equity attributable to shareholders changes in assets and liabilities recognised directly in equity Undated Super Subordinated Notes remuneration net of tax payable to holders of Undated Super Subordinated Notes dividend distribution assumption)
- (e) Average Tangible permanent shareholders' equity: average between beginning of the year and end of the period including in particular annualised reported 1024 Net Income with exceptional items and taxes not annualised (Tangible permanent shareholders' equity = permanent shareholders' equity intangible assets goodwill)



The bank for a changing world

First quarter 2024 results | 45

45

### DOUBTFUL LOANS / GROSS OUTSTANDING AND COVERAGE RATIO

Doubtful loans/gross outstandings

	31-Mar-24	31-Mar-23
Doubtful loans (a) / Loans (b)	1.7%	1.7%

- (a) Impaired loans (stage 3) to customers and credit institutions, not netted of guarantees, including on-balance sheet and off-balance sheet and debt securities measured at amortized costs or at fair value through shareholders' equity (b) Gross outstanding loans to extomers and credit institutions, on Folance sheet and off-balance sheet and including debt securities measured at amortized costs or at fair value through shareholders' equity (excluding insurance)

Coverage ratio

€bn	31-Mar-24	31-Mar-23
Allowance for loan losses (a)	13.7	14.0
Doubtful loans (b)	19.6	19.4
Stage 3 coverage ratio	69.8%	72.2%

(a) Stage 3 provisions
(b) Impaired Loans (stage 3) to customers and credit institutions, on-balance sheet and off-balance sheet, netted of guarantees received, including debt securities measured at amortized costs or at fair value through shareholders' equity (excluding insurance)



The bank for a changing world

First quarter 2024 results | 46

### COMMON EQUITY TIER 1 RATIO

#### Basel 3 Common Equity Tier 1 ratio<sup>1</sup>

(Accounting capital to prudential capital reconciliation)

€bn	31-Mar-24	31-Dec-23
Consolidated Equity	130.6	128.9
Undated super subordinated notes	-12.1	-13.5
2023 net income distribution project <sup>2</sup> (dividend)	-5.2	-5.3
2024 net income distribution project (dividend)	-1.7	
Share buy back project		-1.1
Regulatory adjustments on equity <sup>3</sup>	-2.0	-1.8
Regulatory adjustments on minority interests	-3.6	-3.0
Goodwill and intangible assets	-7.7	-8.0
Deferred tax assets related to tax loss carry forwards	-0.3	-0.3
Other regulatory adjustments	-2.1	-1.5
Deduction of irrevocable payments commitments	-1.5	-1.5
Common Equity Tier One capital	94.4	92.9
Risk-weighted assets	722	704
Common Equity Tier 1 Ratio	13.1%	13.2%

1. CRD5; 2. Subject to the approval of the General Meeting of 14 May 2024; 3. Including Prudent Valuation Adjustment

Capital ratios

	31-Mar-24	31-Dec-23
Total Capital Ratio (a)	17.1%	17.3%
Tier 1 Ratio (a)	15.1%	15.3%
Common equity Tier 1 ratio (a)	13.1%	13.2%

BNP PARIBAS

The bank for a changing world

First quarter 2024 results | 47

47

### MEDIUM/LONG TERM REGULATORY FUNDING | Continued presence in debt markets

2024 MLT regulatory issuance plan €23.0bn€¹

Around 52% of the regulatory issuance plan realised as of 2 April 2024

#### Capital instruments: €4.5bn1

- AT1: €2.5bn¹, ~€1.4bn already issued² including
  - \$1.5bn, PerpNC7.5<sup>3</sup>, 8.00% coupon (sa, 30/360) equiv. US Treasury+372.7 bps
- Tier 2: €2.0bn¹, ~€0.4bn already issued² including
  - SGD550m, 10NC5<sup>4</sup>, 4.75% coupon (sa, act/365) equiv. mid-swap SORA-OIS+190.1 bps

#### Senior debt: €18.5bn1

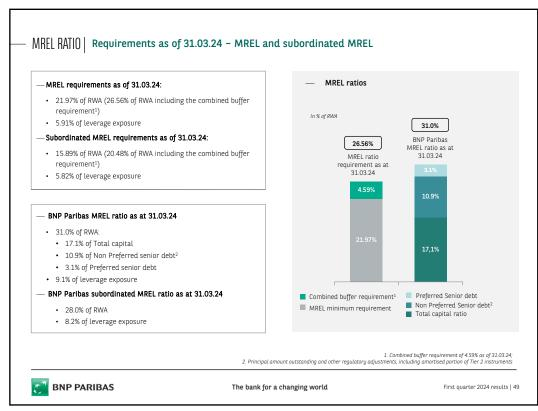
- Non-Preferred: ~€5.6bn already issued<sup>2</sup> including
  - €750m, 8NC7<sup>5</sup>, mid-swap€+160 bps
  - €1.5bn, 10y bullet, mid-swap€+140 bps
     \$1.75bn, 6.25NC5,25<sup>6</sup>, US Treasury+138 bps
  - \$1.5bn, 11NC10<sup>7</sup>, US Treasuries+158 bps
- Preferred: ~€4.6bn already issued² including
- \$2.0bn 11NC10<sup>7</sup>, US Treasury+155 bps (issued in December 2023)
- \$1.75bn, 6NC58, US Treasury+125 bps
- CHF210m, 8y bullet, CHF mid-swap SARON+94 bps
- A\$1.2bn (fixed/FRN), 5y bullet, BBSW+137 bps

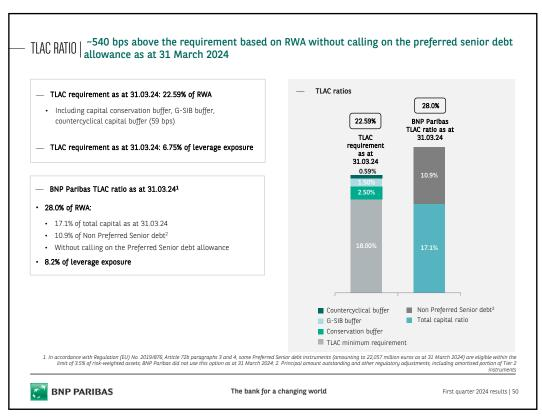
1. Please refer to the Fixed Income presentation as of 29 December 2023, subject to market conditions, indicative amounts; 2. Valuation in ê bosed on historical FX rates for cross-currency swapped issuances and on trade date for others; 3. Perpetual, caliable on year 7.5, and every 5 year thereafter, 4. 10-year maturity caliable on year 5 only; 6. 8-year maturity caliable on year 7.0 nly; 6. 6. 825-year maturity caliable on year 5. only; 7. 11-year maturity caliable on year 10 only; 8. 6-year maturity caliable on year 5. only.

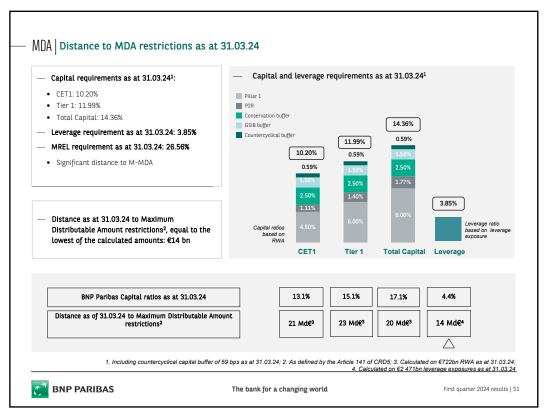


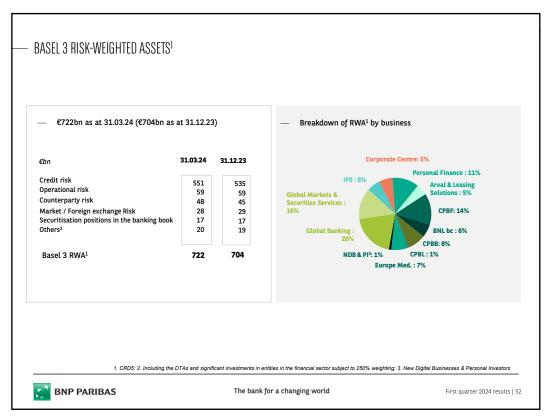
The bank for a changing world

First quarter 2024 results | 48









### LIQUIDITY | A diversified base of deposits and disciplined, prudent and proactive management

Favourable positioning and integrated & diversified model supporting stability of resources

#### Base of deposits supported by the Group's diversification, its long-term approach to clients, and its leading positions in flows

- #1 European in cash management #1 in Securities Services in EMEA - #1 Private Bank in the Eurozone
- · Deposits diversified by geographies, entities and currencies: CPBF (25%), CPBB (17%), other Commercial & Personal Banking (20%), Global Banking (23%), Securities Services (11%) and IPS (5%)
- · Deposits diversified by client segment: 46% from retail deposits, of which ~2/3 insured, 42% from corporates, of which 20% operational, and 12% from financial clients  $^{\!1}\!,$  of which 81% operational

#### Prudent and proactive management

- Measures and monitoring done at various levels (consolidated, sub-consolidated and by entity): by currencies, on horizons from  $\ensuremath{\mathbf{1}}$ day to 20+ years, using internal and regulatory metrics, and based on normal and stressed conditions
- · Indicators integrated into the operating management of business lines (budgetary process, customer follow-up, origination, pricing,



1. Excluding non-operational deposits under one month; 2. Liquid market assets or eligible assets in central banks (counterbalancing capacity), taking into account prudential standards, notably US standards, minus intra-day payment system needs



BNP PARIBAS

The bank for a changing world

First quarter 2024 results | 53

53

### ENDNOTES (1/2)

- Slide 6

  Source: Dealogic Quarterly Rankings Debt Capital Markets 1024, and Dealogic Quarterly Rankings Syndicated Loans 1024, bookrunner rankings in volume
  Average outstandings at constant scope and exchange rates
  Source: Coalition Greenwich 2024 Share Leaders in European Large Corporate Cash Management, February 2024, and 2023 Share Leaders in European Large
- Corporate Trade Finance, October 2023 Source: Dealogic – All ESG Fixed Income, Global & EMEA Sustainable Financings (ESG Bonds and Loans), bookrunner rankings in volume, 1024
- At constant scope and exchange rates

- Slide 8

  1. Bloomberg and FXall, 1Q24
  2. Bloomberg and Tradeweb, 1Q24
  3. Tradeweb, 1Q24
- Tradeweb, 1Q24
   Bloomberg, 1Q24

Slide 10
1. VaR calculated to monitor market limits

#### Slide 14

- Including 100% of Private Banking
   Including 2/3 of Private Banking

Source: Banque de France, February 2024: sight deposits, Livret A, ordinary passbook accounts, PELs, other savings accounts, LDDS accounts
Including 100% of Private Banking excluding PEL/CEL effects (NBI impacts: +€2.3m in 1024; +€3.2m in 1024)

#### Slide 17

- Including 2/3 of Private Banking
- 2. Including 100% of Private Banking

- Life insurance and mutual funds Including 100% of Private Banking
- Excluding the impact of the non-remuneration of mandatory reserves, and the Belgian government bonds (-€68m) Life insurance and mutual funds and securities accounts (including the Belgian government bonds)

- Including 100% of Private Banking Including 2/3 of Private Banking



BNP PARIBAS

The bank for a changing world

First quarter 2024 results | 54

54

### ENDNOTES (2/2)

- Silde 22

  1. At constant scope and exchange rates
  2. Impact of the implementation of IAS 29 and taking into account the efficiency of the hedge in Türkiye (CPI linkers), the TRY / EUR depreciation (-6.8%), and the 15% increase in the CPI on the quarter
  3. 40% stake held by the European Bank for Reconstruction and Development
  4. Including 100% of Private Banking
  5. At constant scope and exchange rates excluding Türkiye (at historical exchange rates in accordance with IAS 29)
  6. Including 2/3 of Private Banking

- Slide 23
  1. End-of-period exchange rate in Türkiye, in accordance with IAS 29
  2. Average exchange rate

#### Slide 24

- Capital Adequacy ratio (CAR)
   At constant scope and exchange rates

Slide 25
1. 2019-1Q24 average calculated on the basis of management figures and average outstandings, excluding Floa

- Slide 27
  1. Increase in the fleet as at the end of the period
  2. Average outstandings
  3. Build your dreams

#### Slide 28

- Accounts opened since inception, total for all countries
   Including 100% of Private Banking in Germany
   Including 2/3 of Private Banking in Germany

- Slide 33
  1. Including distributed assets
  2. Assets under management of Real Estate Investment Management: €26bn; Assets under management of Principal Investments included in Asset Management following the creation of the Private Assets franchise

### Slide 36

- Slide 36

  1. Asset Management, Wealth Management, Real Estate and Principal Investments
  2. Excluding Real Estate and Principal Investments
  3. Euromoney Private Banking Awards 2024
  4. Asian Private Banker Awards for Distinction 2023
  5. Including Principal Investments



The bank for a changing world

First quarter 2024 results | 55

2. Risks and capital adequacy - Pillar 3 (unaudited)



## PILLAR 3 - CHAPTER 5 of the UNIVERSAL REGISTRATION DOCUMENT 31 March 2024



### **KEY FIGURES**

The capital ratio data below take into account the transitional provisions related to the introduction of IFRS 9 (Article 473a of Regulation (EU) No. 2020/873). The impact of these transitional measures on regulatory capital and regulatory ratios is presented under *Regulatory capital* (see Table 16 IFRS9-FL).

On 4 March 2024, the Group announced the launch of the share buyback programme scheduled for 2024 for a maximum amount of EUR 1.055 billion and for which authorisation was obtained from the European Central Bank. At 23 April 2024, the programme has been fully implemented.

Update of the 2023 Universal registration document, table 1 page 308.

#### ► TABLE 1: KEY INDICATORS (EU KM1)

	а	b	С	d	е
	31 March	31 December	30 September	30 June	31 March
In millions of euros	2024	2023	2023	2023	2023
Available own funds					
1 Common Equity Tier 1 (CET1) capital	94,383	92,857	93,983	95,036	94,098
2 Tier 1 capital	109,146	107,501	108,716	108,345	107,380
3 Total capital	123,246	121,744	124,497	124,347	124,179
Risk-weighted assets					
4 Total risk-weighted assets	722,349	703,694	699,257	697,533	694,407
Capital ratios (as a percentage of risk-weighted assets)					
5 Common Equity Tier 1 ratio	13.07%	13.20%	13.44%	13.62%	13.55%
6 Tier 1 ratio	15.11%	15.28%	15.55%	15.53%	15.46%
7 Total capital ratio	17.06%	17.30%	17.80%	17.83%	17.88%
Additional own funds requirements in relation to on SREP (Pillar 2 requ	irement as a perce	entage of risk-we	eighted assets)		
EU 7a Total Pillar 2 requirements	1.77%	1.57%	1.57%	1.57%	1.57%
EU 7b Of which Additional CET1 SREP requirements	1.11%	0.88%	0.88%	0.88%	0.88%
EU 7c Of which Additional AT1 SREP requirements	1.40%	1.18%	1.18%	1.18%	1.18%
EU 7d Total SREP own funds requirements	9.77%	9.57%	9.57%	9.57%	9.57%
Combined buffer requirement (as a percentage of risk-weighted assets)					
8 Capital conservation buffer	2.50%	2.50%	2.50%	2.50%	2.50%
EU 8a Conservation buffer due to macro-prudential or systemic risk identified at the level of a Member State (%)					
9 Countercyclical capital buffer	0.59%	0.40%	0.41%	0.35%	0.14%
EU 9a Systemic risk buffer (1)	0.00%	0.00%	0.00%	0.00%	0.07%
10 Global Systemically Important Institution buffer (G-SIB)	1.50%	1.50%	1.50%	1.50%	1.50%
EU 10a Other Systemically Important Institution buffer (D-SIB)	1.50%	1.50%	1.50%	1.50%	1.50%
11 Combined buffer requirement (2)	4.59%	4.40%	4.41%	4.35%	4.21%
EU 11a Total overall capital requirements (3)	14.36%	13.97%	13.98%	13.92%	13.78%
12 CET1 available after meeting the total SREP own funds requirements	7.29%	7.73%	8.06%	8.24%	8.17%
Leverage ratio					
13 Leverage ratio total exposure measure	2,471,247	2,346,500	2,423,620	2,405,785	2,464,153
14 Leverage ratio	4.42%	4.58%	4.49%	4.50%	4.36%
Additional own funds requirements to address risks of excessive levera	age (as a percenta	ge of leverage ra	tio total exposure	measure)	
EU 14a Additional requirements to address risk of excessive leverage	0.00%	0.00%	0.00%	0.00%	0.00%
EU 14b Of which Additional AT1 leverage ratio requirements (%)	0.00%	0.00%	0.00%	0.00%	0.00%
EU 14c Total SREP leverage ratio requirements	3.10%	3.00%	3.00%	3.00%	3.00%
Buffer and total leverage ratio requirement (as a percentage of leverage	ratio total exposu	ire measure)			
EU 14d Applicable leverage buffer	0.75%	0.75%	0.75%	0.75%	0.75%
EU 14e Overall leverage ratio requirements	3.85%	3.75%	3.75%	3.75%	3.75%
Liquidity Coverage Ratio					
Total high-quality liquid assets (HQLA) (Weighted value - average)	397,582	408,476	420,636	436,951	446,763
EU 16a Cash outflows - Total weighted value	516,104	519,311	532,522	544,367	557,137
EU 16b Cash inflows - Total weighted value	225,538	219,452	219,522	217,017	220,069
16 Total net cash outflows (adjusted value)	290,566	299,859	313,001	327,349	337,068
17 Liquidity coverage ratio	136.92%	136.47%	134.61%	133.74%	132.63%
Net Stable Funding Ratio					
18 Total available stable funding	1,004,717	984,120	975,976	977,327	1,004,613
19 Total required stable funding	887,452	848,977	846,468	838,082	864,714
20 Net Stable Funding Ratio	113.21%	115.92%	115.30%	116.61%	116.18%

<sup>(1)</sup> Since 30 June 2023, non-applicability of the sectoral systemic risk buffer (SyRB) on mortgage portfolios in Belgium at BNP Paribas Group consolidated level.

As at 31 March 2024, CET1 capital requirement stood at 10.20% of risk-weighted assets. The minimum requirement for LCR and NSFR ratios is 100%.

 $<sup>^{(2)}</sup>$  The buffer requirements take into account the highest buffer between G-SIB and D-SIB.

 $<sup>^{(3)}</sup>$  Excluding non-public Pillar 2 guidance (P2G)

Update of the 2023 Universal registration document, table 2 page 309.

#### ► TABLE 2: MREL AND TLAC RATIOS (EU KM2)

	,						
		а	b	С	d	е	f
		MREL			TLAC		
In milli	ons of euros	31 March 2024	31 March 2024	31 December 2023	30 September 2023	30 June 2023	31 March 2023
Own	funds and eligible liabilities, ratios and components						
1	Total capital and other eligible liabilities	223,992	201,935	198,082	203,100	201,683	202,664
EU- 1a	of which own funds and subordinated liabilities	201,935					
	Risk-weighted assets	722,349	722,349	703,694	699,257	697,533	694,407
3	Own funds and eligible liabilities ratio, in percentage of risk-weighted assets	31.01%	27.96%	28.15%	29.05%	28.91%	29.19%
EU- 3a	of which own funds and subordinated liabilities	27.96%					
4	Leverage ratio total exposure measure	2,471,247	2,471,247	2,346,500	2,423,620	2,405,785	2,464,153
	Own funds and eligible liabilities ratio, in percentage of leverage ratio total exposure measure	9.06%	8.17%	8.44%	8.38%	8.38%	8.22%
EU- 5a	of which own funds or subordinated liabilities	8.17%					
	Application of the exemption provided by Article 72b(4) of EU Regulation 2019/876 <sup>(1)</sup>		Not applicable	Not applicable	Not applicable	Not applicable	Not applicable
6b	In case of application of Article 72b, paragraph 3 of Regulation (UE) No. 2019/876: total amount of preferred senior debt eligible to TLAC ratio <sup>(1)</sup>		Not applied	Not applied	Not applied	Not applied	Not applied
6c	In case of application of Article 72b, paragraph 3 of Regulation (UE) No. 2019/876: proportion of preferred senior debt used in the calculation of the TLAC ratio (1)		Not applied	Not applied	Not applied	Not applied	Not applied
Pegui	rement of own funds and eligible liabilities						
	Requirement in percentage of risk-weighted assets	21.97%	18.00%	18.00%	18.00%	18.00%	18.00%
EU-8	of which to be met with own funds or subordinated liabilities	15.89%					
	Requirement in percentage of risk-weighted assets, including combined buffer requirement	26.56%	22.59%	22.40%	22.41%	22.35%	22.21%
	of which to be met with own funds or subordinated liabilities	20.48%					
	Requirement in percentage of leverage ratio total exposure measure	5.91%	6.75%	6.75%	6.75%	6.75%	6.75%
EU- 10	of which to be met with own funds or subordinated liabilities	5.82%					

<sup>(1)</sup> In accordance with Regulation (EU) No. 2019/876, article 72b paragraphs 3 and 4, some preferred senior debt instruments (amounting to EUR 22,057 million as at 31 March 2024) were eligible within the limit of 3.5% of risk-weighted assets. The Group did not use this option at 31 March 2024.

#### **REGULATORY CAPITAL**

Update of the 2023 Universal registration document, table 13 page 343.

#### ► TABLE 13: REGULATORY CAPITAL

In millions of euros	31 March 2024	31 December 2023
Common Equity Tier 1 (CET1) capital: instruments and reserves		
Capital instruments and the related share premium accounts (1)	21,253	21.253
of which ordinary shares <sup>(1)</sup>	21,253	21,253
Retained earnings (2)	87,425	86,227
Accumulated other comprehensive income (and other reserves, to include unrealised gains and losses under the applicable accounting standards)	(2,824)	(2,809)
Minority interests (amount allowed in consolidated CET1)	2,101	2,048
Independently reviewed interim profits net of any foreseeable charge or distribution (3)	1,225	·
COMMON EQUITY TIER 1 (CET1) CAPITAL BEFORE REGULATORY ADJUSTMENTS	109,179	106,719
Common Equity Tier 1 (CET1) capital: regulatory adjustments (4)	(14,796)	(13,862)
COMMON EQUITY TIER 1 (CET1) CAPITAL	94,383	92,857
Additional Tier 1 (AT1) capital: instruments	15,259	15,150
Additional Tier 1 (AT1) capital: regulatory adjustments	(496)	(506)
ADDITIONAL TIER 1 (AT1) CAPITAL	14,763	14,644
TIER 1 CAPITAL (T1 = CET1 + AT1)	109,146	107,501
Tier 2 (T2) capital: instruments and provisions (5)	17,355	17,476
Tier 2 (T2) capital: regulatory adjustments	(3,256)	(3,233)
TIER 2 (T2) CAPITAL	14,100	14,243
TOTAL CAPITAL (TC = T1 + T2)	123,246	121,744

<sup>(1)</sup> Including as at 31 December 2023, -EUR 5 billion in capital reduction related to the cancellation in 2023 of shares acquired in connection with the implementation of the 2023 share buyback programme carried out in full in 2023.

Excluding first quarter results, CET1 capital amounted to EUR 93,123 million, Tier 1 capital to EUR 107,887 million and total capital to EUR 121,986 million as at 31 March 2024.

<sup>(2)</sup> Taking into account as at 31 December 2023, an anticipated distribution of 60% (of which -EUR 1.055 billion in the form of share buyback) in respect of distributable income after taking into account the compensation cost of undated super subordinated notes and subject to customary conditions.

 $<sup>^{(3)}</sup>$  Taking into account a 60% proposed distribution of result subject to usual conditions.

<sup>(4)</sup> Including, as at 31 March 2024, -EUR 1.055 billion relating to the 2024 share repurchase programme carried out in full at 23 April 2024.

 $<sup>^{(5)}</sup>$  In accordance with the grandfathered debt eligibility rules applicable to Tier 2 capital.

Update of the 2023 Universal registration document, table 16 page 345.

# ► TABLE 16: EFFECT OF THE APPLICATION OF TRANSITIONAL ARRANGEMENTS FOR IFRS 9 ACCOUNTING STANDARD (EU IFRS9-FL)

In n	nillions of euros	31 March 2024	31 December 2023
Ava	ailable capital		
1	Common Equity Tier 1 (CET1) capital	94,383	92,857
2	Common Equity Tier 1 (CET1) capital as if IFRS 9 transitional arrangements had not been applied	94,383	92,857
3	Tier 1 capital	109,146	107,501
4	Tier 1 capital as if IFRS 9 transitional arrangements had not been applied	109,146	107,501
5	Total capital	123,246	121,744
6	Total capital as if IFRS 9 transitional arrangements had not been applied	123,246	121,744
Ris	k-weighted assets		
7	Risk-weighted assets	722,349	703,694
8	Risk-weighted assets as if IFRS 9 transitional arrangements had not been applied	722,349	703,694
Cap	pital ratios		
9	Common Equity Tier 1 (CET1) capital	13.07%	13.20%
10	Common Equity Tier 1 (CET1) capital as if IFRS 9 transitional arrangements had not been applied	13.07%	13.20%
11	Tier 1 capital	15.11%	15.28%
12	Tier 1 capital as if IFRS 9 transitional arrangements had not been applied	15.11%	15.28%
13	Total capital	17.06%	17.30%
14	Total capital as if IFRS 9 transitional arrangements had not been applied	17.06%	17.30%
Lev	verage ratios		
15	Leverage ratio total exposure measure	2,471,247	2,346,500
16	Leverage ratio	4.42%	4.58%
17	Leverage ratio as if IFRS 9 transitional arrangements had not been applied	4.42%	4.58%

#### **CAPITAL REQUIREMENT AND RISK-WEIGHTED ASSETS**

Update of the 2023 Universal registration document, table 17 page 346.

#### ► TABLE 17: OVERVIEW OF RISK WEIGHTED EXPOSURE AMOUNTS (EU OV1)

31 March 2024 31 March 2024 ons of euros Credit risk er 202 535,141 550,666 44,053 2 Of which the standardised approach 188.315 188.191 15.065 Of which the foundation IRB (FIRB) approach Of which slotting approach 48 543 FU 4a 45 941 3 883 Of which equities under the simple weighting approach Of which the advanced IRB (A-IRB) approach 313,807 287,009 25,105 Of which other risk exposure 14,000 47.715 3.817 45.025 6 Counterparty credit risk 7 Of which SACCR (Derivatives) 3,183 3,287 255 8 31,677 2,534 Of which internal model method (IMM) 28,904 EU 8a Of which exposures to CCP related to clearing activities 7.905 7.193 632 EU 8b Of which CVA 4,561 5,189 365 Of which other 389 452 31 15 Settlement risk 8 0 16 Securitisation exposures in the banking book 17,374 16,589 1,390 17 Of which internal ratings-based approach (SEC-IRBA) 8,694 8,829 18 Of which external ratings-based approach (SEC-ERBA) 1.246 1.258 100 19 Of which standardised approach (SEC-SA) 7,434 6,502 595 EU 19a Of which exposures weighted at 1,250% (or deducted from own funds) (1) 2.249 28.110 28.783 20 Market risk 21 Of which the standardised approach 6,983 9,768 559 21,127 22 Of which internal model approach (IMA) 19,015 1,690 23 Operational risk 58.544 58.897 4.683 EU 23a Of which basic indicator approach 3,554 3,911 284 Of which standardised approach 10,207 10,215 817 44.783 EU 23c Of which advanced measurement approach 44.771 3.583 24 Amounts below the thresholds for deduction (subject to 250% risk weight) 19,938 19,252 1,595 29 TOTAL 722,349 703,694 57,788

<sup>(1)</sup> The Group opted for the deductive approach rather than a weighting of 1,250%. The amount of securitisation exposures in the banking book deducted from own funds stands at EUR 239 million at 31 March 2024 (270 million at 31 December 2023).

Update of the 2023 Universal registration document, table 31 page 387.

#### ► TABLE 31: CREDIT RISK-WEIGHTED ASSETS MOVEMENTS BY KEY DRIVER (EU CR8)

► 1st quarter 2024

			а		
			RWAs		Capital Requirements
In i	nillions of euros	Total	of which IRB approach	Total	of which IRB approach
1	31 December 2023	535,141	287,009	42,811	22,961
2	Asset size	5,527	3,773	442	302
3	Asset quality	(1,259)	(1,635)	(101)	(131)
4	Model update	9,077	24,277	726	1 942
5	Methodology and policy	1,423		114	
6	Acquisitions and disposals	(1,282)		(103)	
7	Currency	1,569	1,316	126	105
8	Others	469	(933)	38	(75)
9	31 March 2024	550,666	313,807	44,053	25,105

Update of the 2023 Universal registration document, table 79 page 477.

#### ► TABLE 79: COUNTERPARTY CREDIT RWA MOVEMENTS BY KEY DRIVER (EU CCR7)

► 1st quarter 2024

	RWAs - Cou	RWAs - Counterparty credit risk		ents - Counterparty credit risk
		of which internal model method		of which internal model method
In millions of euros	Total	(IMM) <sup>(1)</sup>	Total	(IMM)
1 31 December 2023	45,025	28,904	3,602	2,312
2 Asset size	1,909	2,239	153	179
3 Asset quality	323	133	26	11
4 Model update	662	662	53	53
5 Methodology and policy				
6 Acquisitions and disposals				
7 Currency	(4)	1		
8 Other	(200)	(262)	(16)	(21)
9 31 March 2024	47,715	31,677	3,817	2,534

<sup>(1)</sup> Internal model method related to bilateral counterparty model (excluded CCP clearing).

Update of the 2023 Universal registration document, table 83 page 480.

#### ▶ TABLE 83: MARKET RISK-WEIGHTED ASSETS MOVEMENTS BY KEY DRIVER (EU MR2-B)

▶ 1st quarter 2024

		а	b	С	d	е	f	g
In i	millions of euros	VaR	SVaR	IRC <sup>(1)</sup>	CRM <sup>(2)</sup>	Standardised approach	Total RWAs	Total capital requirements
1	31 December 2023	4,134	9,050	5,170	661	9,768	28,783	2,303
2	Asset size and quality	907	(296)	1,360	137	(81)	2,027	162
3	Model update							
4	Methodology and policy							
5	Acquisitions and disposals					(321)	(321)	(26)
6	Currency							
7	Other	2	2			(2,383)	(2,379)	(190)
8	31 March 2024	5,043	8,756	6,529	799	6,983	28,110	2,249

<sup>(1)</sup> Incremental Risk Charge.

<sup>(2)</sup> Comprehensive Risk Measure.

#### LIQUIDITY RISK

Update of the 2023 Universal registration document, table 98 p. 503.

#### ► TABLE 98: SHORT-TERM LIQUIDITY RATIO (LCR) (1) - ITEMISED (EU LIQ1)

		а	b	С	d	е	f	g	h
				Unwe	ghted value			Weighted value	
In milli	ons of euros	31 March 2024	31 December	30 September 2023	30 June 2023	31 March 2024	31 December 2023	30 September 2023	30 June 2023
	Number of data points used in the calculation of averages	12	12	12	12	12	12	12	12
	HIGH QUALITY LIQUID ASSETS (HQLA)								
1	TOTAL HIGH QUALITY LIQUID ASSETS (HQLA)					397,582	408,476	420,636	436,951
	CASH OUTFLOWS								
2	Retail deposits (including small businesses)	422,446	423,972	432,121	440,215	30,687	31,077	32,046	32,893
3	Of which stable deposits	245,985	249,034	254,490	260,292	12,299	12,452	12,725	13,015
4	Of which less stable deposits	157,979	159,938	165,121	168,507	18,326	18,545	19,203	19,697
5	Unsecured non-retail funding	479,145	490,373	510,230	537,281	215,823	222,958	234,633	248,694
6	Of which operational deposits	163,111	163,363	166,440	172,777	40,188	40,256	40,978	42,502
7	Of which non-operational deposits	302,508	313,896	330,609	351,386	162,109	169,588	180,475	193,074
8	Of which unsecured debt	13,526	13,115	13,180	13,119	13,526	13,115	13,180	13,119
9	Secured non-retail funding (of which repos)					97,444	93,645	91,116	88,304
10	Additional requirements	385,516	385,746	390,921	392,540	104,181	103,752	104,403	102,242
11	Of which outflows related to derivative exposures and other collateral requirements	48,974	48,604	48,334	44,761	47,614	47,463	47,611	44,321
12	Of which outflows on secured debt	7,196	7,430	7,498	8,020	7,196	7,430	7,498	8,020
13	Of which credit and liquidity facilities	329,345	329,712	335,089	339,759	49,370	48,859	49,294	49,901
14	Other contractual funding obligations	60,821	61,133	63,615	65,514	60,821	61,133	63,615	65,514
15	Other contingent funding obligations	142,122	139,214	137,295	138,667	7,149	6,746	6,711	6,720
16	TOTAL CASH OUTFLOWS					516,104	519,311	532,522	544,367
	CASH INFLOWS								
17	Secured lending (of which reverse repos)	471,994	453,725	441,809	445,077	96,369	93,698	92,466	93,950
18	Inflows from fully performing exposures	87,138	87,373	90,998	93,786	68,448	68,319	71,490	73,167
19	Other cash inflows	71,585	67,430	65,025	59,732	60,720	57,436	55,566	49,900
20	TOTAL CASH INFLOWS	630,717	608,529	597,832	598,595	225,538	219,452	219,522	217,017
EU-20c	Inflows subject to 75% cap	454,620	436,026	427,000	424,511	225,538	219,452	219,522	217,017
21	LIQUIDITY BUFFER					397,582	408,476	420,636	436,951
22	TOTAL NET CASH OUTFLOWS					290,566	299,859	313,001	327,349
23	LIQUIDITY COVERAGE RATIO (%)					136.92%	136.47%	134.61%	133.74%

<sup>(1)</sup> The data presented in this table are calculated as the rolling average over the twelve latest month-end values.

#### Qualitative information on LCR (EU LIQ-B)

The Group's rolling month-end average LCR over the last 12 months stands at 137%, which corresponded to a liquidity surplus of EUR 107 billion compared with the regulatory requirement. The Group ratio averaged between 134% and 137%.

After application of the regulatory haircuts (weighted values), the Group's rolling month-end average liquid assets over the last 12 months amounted to EUR 398 billion, and mainly consist of central bank deposits (50% at the end of March) and government and sovereign bonds (50%).

Rolling month-end average cash outflows over the last 12 months under the thirty-day liquidity stress scenario amount to EUR 291 billion, a large part of which corresponds to thirty-day deposit outflow assumptions of EUR 247 billion. Reciprocally, cash inflows on loans under the thirty-day liquidity regulatory stress scenario amount to EUR 68 billion.

Cash flows on financing transactions and collateralised loans, representing repurchase agreements and securities exchanges, record net rolling month-end average outflows over the last 12 months of EUR 1 billion, given the

regulatory haircuts applied to collaterals. Flows linked to derivative instruments and regulatory stress tests record net outflows of EUR 18 billion after netting of cash outflows (EUR 48 billion) and inflows (EUR 30 billion).

Lastly, the rolling month-end average drawdown assumptions on financing commitments over the last 12 months amounted to EUR 49 billion.

There was no excessive imbalance on any significant currency.

Update of the 2023 Universal registration document, appendix 3 p. 566.

#### ► SYSTEMIC RISK BUFFER (G-SIB)

In millions of euros	31 December 2023
Cross-jurisdictional activity	
1 Cross-jurisdictional claims	1,348,201
2 Cross-jurisdictional liabilities	1,208,729
Size	
3 Total exposures	2,608,724
Interconnectedness	
4 Intra-financial system assets	359,736
5 Intra-financial system liabilities	271,664
6 Securities outstanding	377,326
Substitutability	
7 Assets under custody	6,482,818
Trading volume fixed income	1,636,803
Trading volume equities and other securities	3,127,562
Financial institution infrastructure	
8 Payment activity	54,455,027
Underwritten transactions in debt and equity markets	
9 Underwritten transactions in a debt and equity markets	214,706
Complexity	
10 Notional amount of over-the-counter (OTC) derivatives	30,496,579
11 Level 3 assets	30,584
12 Trading and available for sale (AFS) securities	88,054

### Governance

Section 2.1.1 "Presentation of directors and corporate officers" of Chapter 2 "Corporate Governance and Internal Control" is modified to insert the presentation of two new directors:

#### Marie-Christine LOMBARD

#### Principal function: Chairwoman of the Executive Board of Geodis

Date of birth: 6 December 1958

Nationality: French

Term start and end dates: 10 January 2024 - 2024 AGM Date first appointed to the Board of directors: 10 January 2024

Number of BNP Paribas shares held (1): 0 Business address: 26 quai Charles Pasqua 92 110 Levallois-Perret **FRANCE** 

#### **Education**

Graduate of École Supérieure des Sciences Économiques et Commerciales ("Essec")

Offices(1) held in listed or unlisted companies of the

BNP Paribas Group, in France or abroad

BNP Paribas(\*), director

Offices(1) held under the principal function

Geodis, Chairwoman of the Executive Board SNCF, member of the Executive Committee

Other offices(1) held in listed or unlisted companies outside the BNP Paribas Group, in France or abroad

Vinci<sup>(\*)</sup>, director

Participation(1) in specialised committees of French or foreign companies

BNP Paribas, Member of the Remuneration Committee Vinci, Chairwoman of the Remuneration Committee and member of the Appointments and Corporate Governance Committee

#### Offices held at 31 December in previous financial years

(the companies mentioned are the parent companies of the groups in which the functions were carried out)

2023:

Chairwoman of the **Executive Board:** Geodis

Director: Vinci

Member: SNCF Executive

Committee

(1) At 25 April 2024.

(\*) Listed company.

#### Vanessa LEPOULTIER

#### **Principal function: BNP Paribas Wealth Advisor**

Date of birth: 20 January 1983

Nationality: French

Term start and end dates: elected by BNP Paribas technician employees for three years from 16 February 2024  $-\,15$ 

February 2027

Date first appointed to the Board of directors: 16 February 2024

Number of BNP Paribas shares held(1): 66(2) Business address: 150 rue du Faubourg-Poissonnière

75010 PARIS **FRANCE** 

Offices(1) held in listed or unlisted companies of the BNP Paribas Group, in France or abroad

BNP Paribas(\*), director

Participation(1) in specialised committees of French or foreign companies

BNP Paribas, member of the Financial Statements Committee Others(1)

N/A

#### Offices held at 31 December in previous financial years

(the companies mentioned are the parent companies of the groups in which the functions were carried out)

NA

- (1) At 25 April 2024
- Including 66 BNP Paribas shares held under the Company Savings Plan.
- Listed company.

The table page 50 of section 2.1.2 "BNP Paribas Corporate governance" of Chapter 2 "Corporate Governance and Internal Control" is deleted and replaced by the following table that takes into account membership changes to the specialised committees.

#### The Board of directors (as at 25 April 2024)

Chairman: Jean Lemierre

#### Missions and controls in the following areas:

- Orientations and strategic operations
- Promotion of CSR
- Governance, internal control and financial statements
- Risk management oversight
- Financial communication
- Remuneration
- Preventive recovery plan
- Monitoring the application of the Code of conduct

Financial Statements

#### Members

Committee (CdC)

\$

Christian Noyer (C) (i) Jacques Aschenbroich (i) Juliette Brisac (iii) Vanessa Lepoultier (ii) Lieve Logghe (i) Daniela Schwarzer (i)

#### Missions

- Monitoring the preparation of the financial information
- Monitoring of the efficiency of the internal control systems and of risk management systems concerning accounting and financial matters
- Monitoring of the statutory auditing of the annual financial statements and of the consolidated financial statements by the Statutory Auditors as well as of the independence of the Statutory Auditors

Internal Control, Risk Management and Compliance Committee (CCIRC)

\$

#### Members

Monique Cohen (C) (i) Hugues Epaillard (ii) Christian Noyer (i) Daniela Schwarzer (i) Michel Tilmant

#### Missions

- Reviewing the global strategy concerning risks
- Monitoring the remuneration principles in relation to risks
- Reviewing issues relating to internal control and compliance
- Reviewing the prices of products and services in relation to the risk strategy

Joint sessions of the CdC and CCIRC

Chairman: Christian Noyer (i)

#### **Missions**

- Examining the audit plan of the Statutory Auditors and preparing the work of the Board on the assessment of the risk policies and risk management measures.
- $\ensuremath{\blacksquare}$  Dealing with the common issues relating to the risk policies and their financial impacts.

Corporate Governance, Ethics, Nominations and CSR Committee (CGEN)

#### Members

Jacques Aschenbroich (C) (i) Pierre André de Chalendar (i) Monique Cohen (i) Marion Guillou (i) Daniela Schwarzer (i)

#### **Missions**

- Oversight and monitoring of the compliance of governance principles with changes in regulations and best practice in the area of corporate governance
- Identification of, selection of, and succession plan for directors and committee members
- Assessment of the Board of directors
- Periodic review of the selection of, appointment of and succession process for corporate officers
- Monitoring the implementation by the Executive Management of the Suitability policy for Key function holders provided by EBA guidelines
- Assessment of corporate officers
- Appraising the independence of the directors
- Maintaining the general balance of the Board of directors
- Regular monitoring of updates to the Code of conduct
- Monitoring CSR issues (Group's contribution to economic, sustainable, and responsible development) and inclusion of the CSR aspect in carrying out its missions

Remuneration Committee (CR)

\$

#### **Members**

Pierre André de Chalendar (C) (i) Hugues Epaillard (ii) Marion Guillou (i) Marie-Christine Lombard (i)

#### **Missions**

- Annual review of the principles that underpin the Group's remuneration policy
- Annual review of the remuneration, allowances and benefits in kind granted to the directors and corporate officers of the Company and of the Group's major French subsidiaries
- Annual review of the remuneration of the Group's regulated staff categories
- Control of the remuneration of the Head of the risk management function, Head of Compliance and Head of General Inspection

- (C) Chairperson
- (i) Independent director according to the provisions of the Afep-MEDEF Code
- (ii) Director representing employees
- (iii) Director representing employee shareholders

Section 2.3 "The Executive Committe" of Chapter 2 "Corporate Governance and Internal Control" is modified as follows:

- Jean-Laurent Bonnafé, Director and Chief Executive Officer;
- Yann Gérardin, Chief Operating Officer in charge of the Corporate & Institutional Banking division;
- Thierry Laborde, Chief Operating Officer in charge of the Commercial, Personal Banking & Services division:
- Laurent David, Deputy Chief Operating Officer;
- Renaud Dumora, Deputy Chief Operating Officer in charge of the Investment & Protection Services division;
- Isabelle Loc, Head of Commercial & Personal Banking in France;
- Charlotte Dennery, Director and Chief Executive Officer of BNP Paribas Personal Finance;
- Elena Goitini, Chief Executive Officer of BNL;
- Michael Anseeuw, Director and Chief Executive Officer and Chairman of the Executive Board of BNP Paribas Fortis;
- Yannick Jung, Head of Corporate & Institutional Banking Global Banking;
- Pauline Leclerc-Glorieux, Chief Executive Officer of BNP Paribas Cardif;
- Olivier Osty, Head of Corporate & Institutional Banking Global Markets;
- Bernard Gavgani, Chief Information Officer;
- Stéphanie Maarek, Head of Compliance;
- Lars Machenil, Chief Financial Officer;
- Sofia Merlo, Head of Human Resources;
- Frank Roncey, Chief Risk Officer;
- Antoine Sire, Head of Company Engagement.

The BNP Paribas Executive Committee has had a permanent Secretariat since November 2007.

## 4. General information

## 4.1 Documents on display

This document is available on the BNP Paribas website, <a href="https://invest.bnpparibas/en/">https://invest.bnpparibas/en/</a>, and the Autorité des Marchés Financiers (AMF) website, <a href="https://www.amf-france.org/en">https://www.amf-france.org/en</a>.

Any person wishing to receive additional information about the BNP Paribas Group can request documents, without commitment, as follows:

#### by writing to:

BNP Paribas – Finance & Strategy Investor Relations and Financial Information Palais du Hanovre 16 rue de Hanovre – CAT03B2 75002 Paris FRANCE

**by calling:** +33 (0)1 40 14 63 58

BNP Paribas' regulatory information can be viewed at: <a href="https://invest.bnpparibas.com/en/regulated-information">https://invest.bnpparibas.com/en/regulated-information</a>.

## 4.2 Significant change

Save as disclosed in this first Amendment to the 2023 Universal registration document, there have been no significant changes in the Group's financial situation since 31 March 2024, no material adverse change in the prospects of the Issuer and no significant changes in the Group's financial situation or financial performance since the end of the last financial period for which financial statements were published, and in particular since the signature of the Statutory Auditors' report on the audited consolidated financial statements on 15 March 2024.

To the best of the Group's knowledge, there have not been any recent events which are to a material extent relevant to the evaluation of BNPP's solvency since 31 March 2024.

## 4.3 Contingent liabilities

BNP Paribas (the "Bank") is party as a defendant in various claims, disputes and legal proceedings (including investigations by judicial or supervisory authorities) in a number of jurisdictions arising in the ordinary course of its business, including inter alia in connection with its activities as market counterparty, lender, employer, investor and taxpayer.

The related risks have been assessed by the Bank and are subject, where appropriate, to provisions disclosed in note 5.n "Provisions for contingencies and charges" of the consolidated Financial Statements at December 31, 2023; a provision is recognised when it is probable that an outflow of resources embodying economic benefits will be required to settle an obligation arising from a past event and a reliable estimate can be made of the amount of the obligation.

The main contingent liabilities related to pending legal, governmental, or arbitral proceedings as of 31 March, 2024 are described below. The Bank currently considers that none of these proceedings is likely to have a material adverse effect on its financial position or profitability; however, the outcome of legal or governmental proceedings is by definition unpredictable.

The Bank and certain of its subsidiaries are defendants in several actions pending before the United States Bankruptcy Court for the Southern District of New York brought by the Trustee appointed for the liquidation of Bernard L. Madoff Investment Securities LLC ("BLMIS"). These actions, known generally as "clawback claims", are similar to those brought by the BLMIS Trustee under the U.S.

Bankruptcy Code and New York state law against numerous institutions, and seek recovery of amounts allegedly received by BNP Paribas entities from BLMIS or indirectly through BLMIS-related "feeder funds" in which BNP Paribas entities held interests.

As a result of certain decisions of the Bankruptcy Court and the United States District Court between 2016 and 2018, the majority of the BLMIS Trustee's actions were either dismissed or substantially narrowed. However, those decisions were either reversed or effectively overruled by subsequent decisions of the United States Court of Appeals for the Second Circuit issued on 25 February 2019 and 30 August 2021. As a result, the BLMIS Trustee refiled certain of these actions and, as of end May 2023, has asserted aggregate claims of approximately USD 1.2 billion. BNP Paribas has substantial and credible defenses to these actions and is defending against them vigorously.

Litigation was brought in Belgium by minority shareholders of the previous Fortis Group against the Société fédérale de Participations et d'Investissement, Ageas and BNP Paribas seeking (amongst other things) damages from BNP Paribas as restitution for part of the BNP Paribas Fortis shares that were contributed to BNP Paribas in 2009, on the ground that the transfer of these shares was null and void. On 29 April 2016, the Brussels Commercial court decided to stay the proceedings until the resolution of the pending Fortis criminal proceeding in Belgium. The criminal proceeding, in which the Public Prosecutor had requested a dismissal, is definitively closed, as the Council Chamber of the Brussels Court of first instance issued on 4 September 2020 a ruling (which since became final) that the charges were time-barred. Certain minority shareholders are continuing the civil proceedings against BNP Paribas and the Société fédérale de Participations et d'Investissement before the Brussels Commercial court; BNP Paribas continues to defend itself vigorously against the allegations of these shareholders. Hearings on the matter before the Brussels Commercial court are scheduled for September and October 2024.

On 26 February 2020, the Paris Criminal Court found BNP Paribas Personal Finance guilty of misleading commercial practice and concealment of this practice. BNP Paribas Personal Finance was ordered to pay a fine of EUR 187,500 and damages and legal fees to the civil plaintiffs. On 28 November 2023, the Paris Court of Appeals upheld the Paris Criminal Court's decision relating to misleading commercial practice and the concealment of those practices. As for the damages owed to the civil plaintiffs, though the Paris Court of Appeals adjusted the calculation methodology, the majority of the damages had already been paid by provisional enforcement of the Paris Criminal Court's judgment. An agreement was also entered into with the Consommation Logement Cadre de Vie association to settle the case with customers wishing to do so.

Like many other financial institutions in the banking, investment, mutual funds and brokerage sectors, the Bank has received or may receive requests for information from, or be subject to investigations by supervisory, governmental or self-regulatory agencies. The Bank responds to such requests, and cooperates with the relevant authorities and regulators and seeks to address and remedy any issues that may arise.

In 2023, BNP Paribas premises (along with those of other financial institutions) were searched by the French financial prosecutor's office; BNP Paribas was informed that the office had opened a preliminary investigation relating to French securities transactions.

There are no other legal, governmental or arbitral proceedings (including any such proceedings which are pending or threatened) that could have, or during the last twelve months have had, significant effects on the Bank's financial condition or profitability.

## 5. Statutory auditors

#### Deloitte & Associés

6, place de la Pyramide 92908 Paris-La Défense Cedex

#### PricewaterhouseCoopers Audit

63, rue de Villiers 92208 Neuilly-sur-Seine Cedex

#### **Mazars**

61, rue Henri Regnault 92400 Courbevoie

■ Deloitte & Associés was re-appointed as Statutory Auditor at the Annual General Meeting of 24 May 2018 for a six-year period expiring at the close of the Annual General Meeting called in 2024 to approve the financial statements for the year ending 31 December 2023. The firm was first appointed at the Annual General Meeting of 23 May 2006.

Deloitte & Associés is represented by Laurence Dubois.

Deputy:

Société BEAS, 6, place de la Pyramide, Paris-La Défense Cedex (92), France, SIREN No. 315 172 445, Nanterre trade and companies register.

PricewaterhouseCoopers audit was re-appointed as Statutory Auditor at the Annual General Meeting of 24 May 2018 for a six-year period expiring at the close of the Annual General Meeting called in 2024 to approve the financial statements for the year ending 31 December 2023. The firm was first appointed at the Annual General Meeting of 26 May 1994.

PricewaterhouseCoopers Audit is represented by Patrice Morot.

Deputy:

Jean-Baptiste Deschryver, 63, rue de Villiers, Neuilly-sur-Seine (92).

• Mazars was re-appointed as Statutory Auditor at the Annual General Meeting of 24 May 2018 for a six-year period expiring at the close of the Annual General Meeting called in 2024 to approve the financial statements for the year ending 31 December 2023. The firm was first appointed at the Annual General Meeting of 23 May 2000.

Mazars is represented by Virginie Chauvin.

Deputy:

Charles de Boisriou, 61, rue Henri-Regnault, Courbevoie (92).

Deloitte & Associés, PricewaterhouseCoopers and Mazars are registered as Statutory Auditors with the Versailles Regional Association of Statutory Auditors, under the authority of the French National Accounting Oversight Board (*Haut Conseil du Commissariat aux Comptes*).

# 6. Person responsible for the Universal registration document

## PERSON RESPONSIBLE FOR THE UNIVERSAL REGISTRATION DOCUMENT AND THE ANNUAL FINANCIAL REPORT

Mr. Jean-Laurent BONNAFÉ, Chief Executive Officer of BNP Paribas

#### STATEMENT OF THE PERSON RESPONSIBLE

I hereby declare that, to the best of my knowledge, the information contained in this Amendment is in accordance with the facts and contains no omission likely to affect its import.

Paris, 25 April 2024

Chief Executive Officer

Jean-Laurent BONNAFÉ

## 7. Tables of concordance

In order to assist readers of the Universal registration document, the following table of concordance cross-references the main headings required by the Delegated Regulation (EU) 2019/980 (Annex I), supplementing European Regulation 2017/1129 known as "Prospectus 3" and refers to the pages of this Universal registration document on which information relating to each of the headings is mentioned.

	adings as listed by Annex I of Delegated gulation (EU) No.2019/980	Universal registration document Page n°	First amendment Page n°
1.	PERSONS RESPONSIBLE		
1.1	Person responsible for the Universal registration document	787	88
1.2	Statement of the person responsible for the Universal registration document	787	88
1.3	Statement or report attributed to a person as an expert		
1.4	Information from a third party		
1.5	Approval from a competent authority	1	1
2.	STATUTORY AUDITORS	786	87
3.	RISK FACTORS	311-324	
4.	INFORMATION ABOUT THE ISSUER	4-6	
5.	BUSINESS OVERVIEW		
5.1	Principal activities	7-19; 219-222; 772-778	
5.2	Principal markets	7-19; 219-222; 772-778	
5.3	History and development of the issuer	6	
5.4	Strategy and objectives	153-157; 639-641; 698- 699; 716-717	
5.5	Possible dependency	770	
5.6	Basis for any statements made by the issuer regarding its competitive position	7-19; 128-144	
5.7	Investments	280-281; 624; 685-687; 771	
6.	ORGANISATIONAL STRUCTURE		
6.1	Brief description	4; 698-699	
6.2.	List of significant subsidiaries	287-295; 614-623; 772-777	
7.	OPERATING AND FINANCIAL REVIEW		
7.1.	Financial condition	157; 174; 176; 584-585	4-69
7.2.	Operating results	128-144; 151-153; 161- 167; 174; 220; 584	20

	dings as listed by Annex I of Delegated ulation (EU) No.2019/980	Universal registration document Page n°	First amendment Page n°
8.	CAPITAL RESOURCES		
8.1.	Issuer's capital resources	178-179; 609	;62-64 ;75-80
8.2.	Sources and amounts of cash flows	177	
8.3.	Borrowing requirements and funding structure	157; 498-515	19 ;34 ;65
8.4.	Information regarding any restrictions on the use of capital resources that have materially affected, or could materially affect, the issuer's operations.	N/A	
8.5.	Anticipated sources of funds	N/A	
9.	REGULATORY ENVIRONMENT	305; 326	
10.	TREND INFORMATION	153-157; 771	
10.1.	Main recent trends	153-157; 771	85
10.2.	Trends likely to have a material impact on the issuer's outlook	153-157; 771	85
11.	PROFIT FORECASTS OR ESTIMATES		
11.1	Published earnings forecasts and estimates	N/A	
11.2	Statement on the main forecast assumptions	N/A	
11.3	Statement on the comparability of information	N/A	
12.	ADMINISTRATIVE, MANAGEMENT AND SUPERVISORY BODIES, AND SENIOR MANAGEMENT		
12.1	Administrative and management bodies	35-48; 111	
12.2	Administrative and management bodies' conflicts of interest	53-54; 68-69; 73-79; 85; 107	
13.	REMUNERATION AND BENEFITS		
13.1.	Amount of remuneration paid and benefits in kind granted	79-106; 266-273; 283-284	
13.2.	Total amounts set aside or accrued by the issuer or its subsidiaries to provide pension, retirement or similar benefits	79-106; 266-273; 283-284	
14.	BOARD PRACTICES		
14.1.	Date of expiry of the current terms of office	35-47	
14.2.	Information about members of the administrative bodies' service contracts with the issuer	N/A	81-83
14.3.	Information about the Audit Committee and Remuneration Committee	56-64	
14.4.	Corporate Governance regime in force in the issuer's country of incorporation	49-56	
14.5.	Potential material impacts on the Corporate Governance	47	

	dings as listed by Annex I of Delegated ulation (EU) No.2019/980	Universal registration document Page n°	First amendment Page n°
15.	EMPLOYEES		
15.1.	Number of employees	4; 660-661; 698	
15.2.	Shareholdings and stock options	79-106; 200-201; 674-676	
15.3.	Description of any arrangements for involving the employees in the capital of the issuer		
16.	MAJOR SHAREHOLDERS		
16.1.	Shareholders owning more than 5% of the issuer's capital or voting rights	20-21	
16.2.	Existence of different voting rights	20	
16.3.	Control of the issuer	20-21	
16.4.	Description of any arrangements, known to the issuer, the operation of which may at a subsequent date result in a change of control of the issuer	21	
17.	RELATED PARTY TRANSACTIONS	79-107; 284-285; 784-785	
18.	FINANCIAL INFORMATION CONCERNING THE ISSUER'S ASSETS AND LIABILITIES, FINANCIAL POSITION, AND PROFITS AND LOSSES		
18.1.	Historical financial information	5; 24; 128-296; 584-624	20-21
18.2.	Interim and other financial information	N/A	20-21
18.3.	Auditing of historical annual financial information	297-302; 625-630	
18.4.	Pro forma financial information	N/A	
18.5.	Dividend policy	24; 27-28; 156; 612	
18.6.	Legal and arbitration proceedings	279-280	85-86
18.7.	Significant change in the issuer's financial or trading position	771	85
19.	ADDITIONAL INFORMATION		
19.1.	Share capital	20; 274-276; 603-605; 779; 798	
19.2.	Memorandum and Articles of association	779-784	
20.	MATERIAL CONTRACTS	770	
21.	DOCUMENTS AVAILABLE	770	85