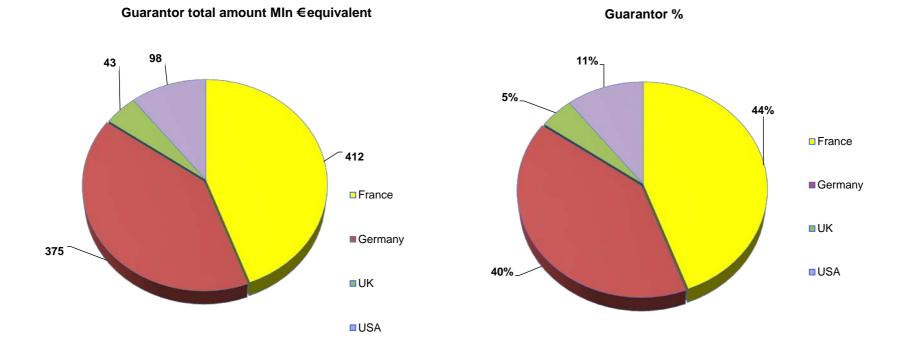




2



a. Diversity of sovereign guarantors



BNP Paribas Public Sector SCF



a. Diversity of guarantors (continued)

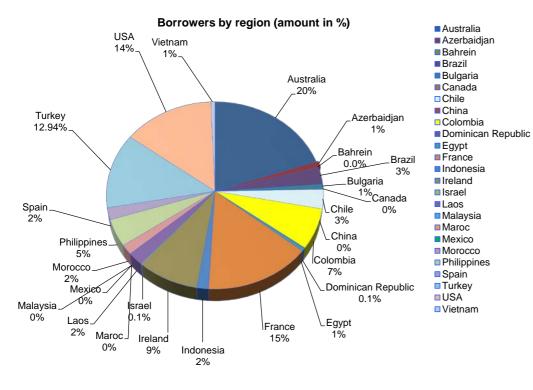
| Guarantor | Number of loans | Number of projects/deals | Total amount MIn €eq | | |
|-----------|-----------------|-----------------------------|----------------------|--|--|
| France | 46 | 30 | 412 | | |
| Germany | 32 | 22 | 375 | | |
| UK | 12 | 6 | 43 | | |
| USA | 19 | 4 | 98 | | |
| Total | 109 | 62 | 928 | | |

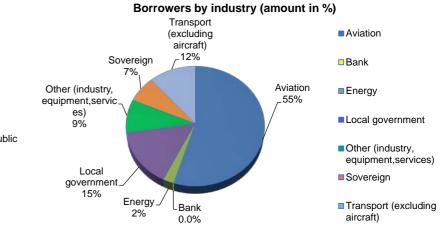
100 % of the loan receivables have been transferred by true sale and are registered on the SCF's assets side.

BNP Paribas Public Sector SCF



b. Diversity of borrowers





Five largest borrower/guarantor couples

| Total amount Min €equ | Total amount % |
|-----------------------|----------------|
| - | 0% |
| 112 | 12% |
| 81 | 9% |
| 65 | 7% |
| 31 | 3% |

BNP Paribas Public Sector SCF

4



I. ELIGIBLE ASSETS: SOVEREIGN BACKED LOANS

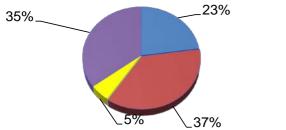
5

c. Pool seasoning

| Seasoning (years) | Total amount MIn €eq | Total Ioan balance % | |
|-------------------|----------------------|-------------------------|--|
| 0<=<2 | 0 | 0% | |
| 2<=<4 | 0 | 0% | |
| 4<=<6 | 43 | 5% | |
| 6<=<8 | 176 | 19% | |
| 8<=<10 | 571 | 63% | |
| >=10 | 121 | 13% | |
| Total | 910 | 100% | |


d. Currency split

Currency split (in %)



e. Rate type split

Rate type split (in %)

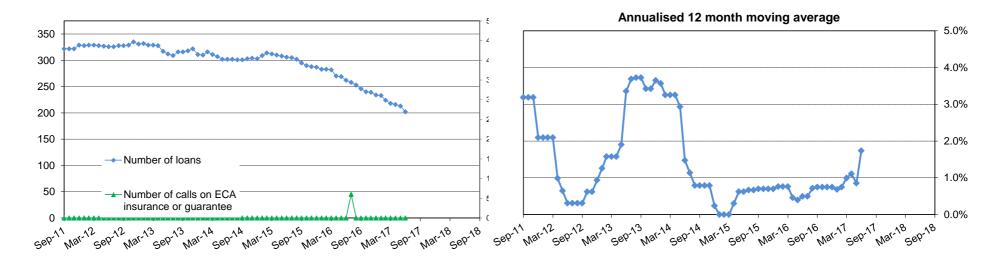




I. ELIGIBLE ASSETS: SOVEREIGN BACKED LOANS

f. Number of calls upon an ECA insurance or guarantee







| Securities | ISIN | Maturity date | Currency | Total amount MIn €eq | DBRS rating | Fitch rating | Moody's rating | S&P rating |
|------------------|--------------|---------------|----------|-------------------------|----------------|--------------|-------------------|---------------|
| EIB 28/09/2022 | XS0544644957 | 28/09/2022 | EUR | 45,000,000 | | AAA | Aaa | AAA |
| (KFW) 17/10/2019 | DE000A1RET23 | 17/10/2019 | EUR | 75,000,000 | | AAA | Aaa | AAA |
| (KFW) 15/01/2020 | DE000A1RET49 | 15/01/2020 | EUR | 80,000,000 | | AAA | Aaa | AAA |
| (KFW) 15/01/2021 | DE000A1R07V3 | 15/01/2021 | EUR | 85,000,000 | | AAA | Aaa | AAA |



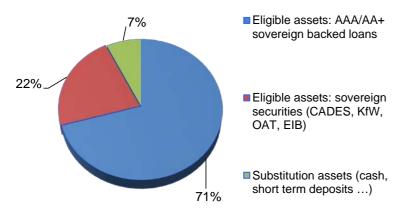




III. BALANCE SHEET OVERVIEW

a. Assets overview

Assets amount MIn €eq



b. Asset overcollateralisation

| Ratio | Minimum | Current |
|-----------------------------|------------|---------|
| Legal coverage ratio | 105% | 148.0% |
| Overcollateralisation ratio | 105,5% (*) | 130.6% |

(*) BNP Paribas SA hereby commits to maintain eligible assets, substitution assets and/or cash collateral in an aggregate amount representing not less than the product of (i) the outstanding Obligations Foncières and (ii) 105.5%.

c. Eligible assets: Central Bank (FED/ECB) eligibility

| FED/ECB eligibility | Total amount MIn €eq | Total balance % | | |
|---------------------|-------------------------|-----------------|--|--|
| no | 302 | 28% | | |
| yes | 770 | 72% | | |
| Total | 1,072 | 100% | | |

BNP Paribas Public Sector SCF

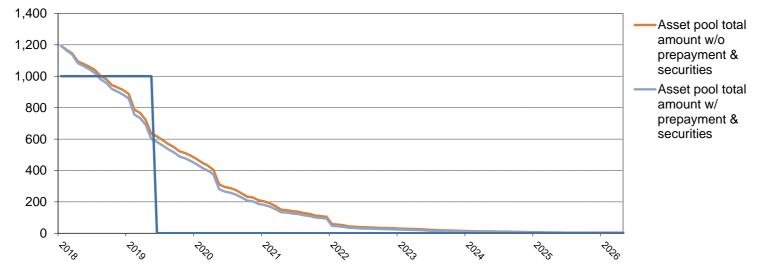


9

d. Obligations Foncières issuance overview

| Issuance | ISIN | Issue date | Maturity date | Remaining maturity (years) | Currency | Interest type | Coupon | Current amount (€eq) |
|----------|--------------|------------|---------------|----------------------------------|----------|------------------|--------|-------------------------|
| Series 2 | FR0010859967 | 26/02/2010 | 26/02/2020 | 1.4 | EUR | Fixed | 3.8% | 1,000,000,000 |

e. Amortisation profile



N.B. At end 2026 there remain eligible assets representing less than 1% of current outstanding