BNP Paribas Swiftly delivering on adaptation Well positioned for growth

Jean-Laurent Bonnafé Chief Executive Officer

> Cheuvreux Conference, Paris 19 September 2012



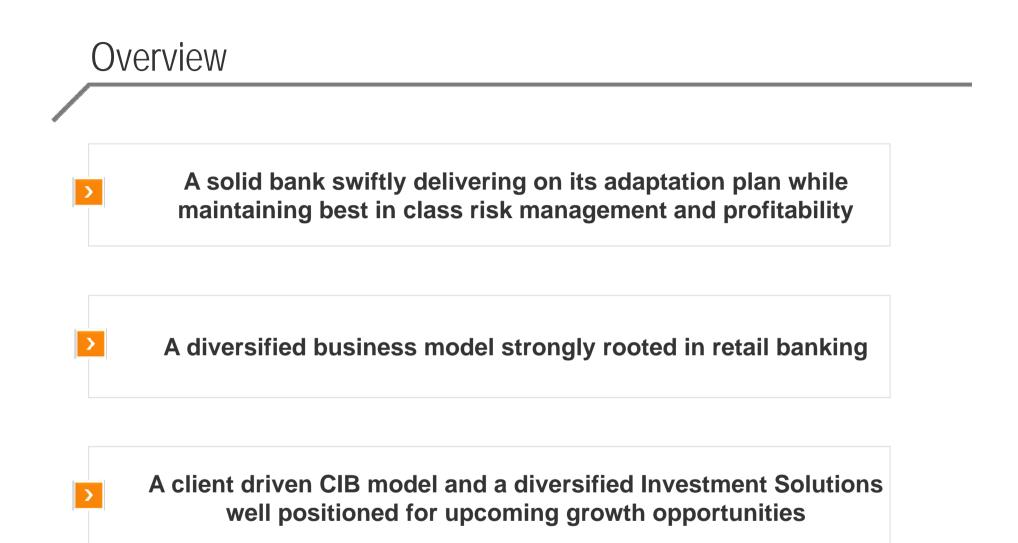
Disclaimer

Figures included in this presentation are unaudited. On 18 April 2012, BNP Paribas issued a restatement of its quarterly results for 2011 reflecting, in particular, an increase of capital allocated to each business from 7% to 9% of risk-weighted assets, the creation of the "Domestic Markets" division and transfers of businesses between business units. In these restated results, data pertaining to 2011 has been represented as though the transactions had occurred on 1st January 2011. This presentation is based on the restated 2011 quarterly data.

This presentation includes forward-looking statements based on current beliefs and expectations about future events. Forward-looking statements include financial projections and estimates and their underlying assumptions, statements regarding plans, objectives and expectations with respect to future events, operations, products and services, and statements regarding future performance and synergies. Forward-looking statements are not guarantees of future performance and are subject to inherent risks, uncertainties and assumptions about BNP Paribas and its subsidiaries and investments, developments of BNP Paribas and its subsidiaries, banking industry trends, future capital expenditures and acquisitions, changes in economic conditions globally or in BNP Paribas' principal local markets, the competitive market and regulatory factors. Those events are uncertain; their outcome may differ from current expectations which may in turn significantly affect expected results. Actual results may differ materially from those projected or implied in these forward-looking statements. Any forward-looking statement contained in this presentation speaks as of the date of this presentation. BNP Paribas undertakes no obligation to publicly revise or update any forward-looking statements in light of new information or future events.

The information contained in this presentation as it relates to parties other than BNP Paribas or derived from external sources has not been independently verified and no representation or warranty expressed or implied is made as to, and no reliance should be placed on the fairness, accuracy, completeness or correctness of, the information or opinions contained herein. None of BNP Paribas or its representatives shall have any liability whatsoever in negligence or otherwise for any loss however arising from any use of this presentation or its contents or otherwise arising in connection with this presentation or any other information or material discussed.







Delivering on the Adaptation Plan

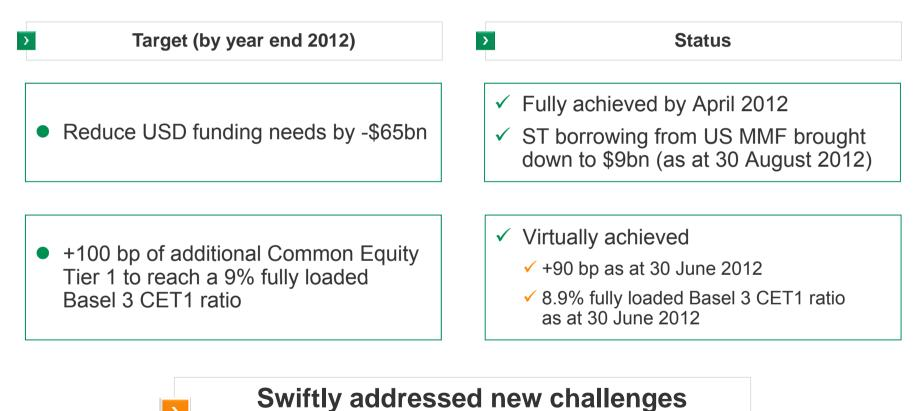
Strong Retail Banking Roots

Resilient CIB and Investment Solutions Franchises Positioning for Upcoming Growth Opportunities

Conclusion



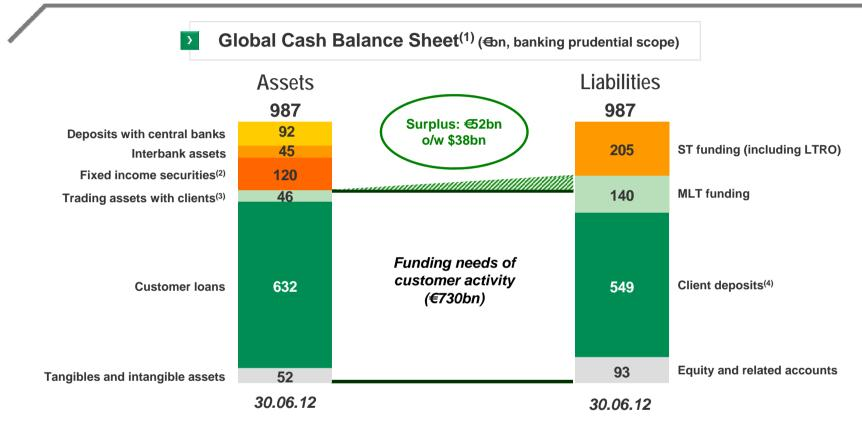
Adaptation Plan: Reminder



through proactive management



Adaptation Plan: Ample Liquidity and Funding (1/3)



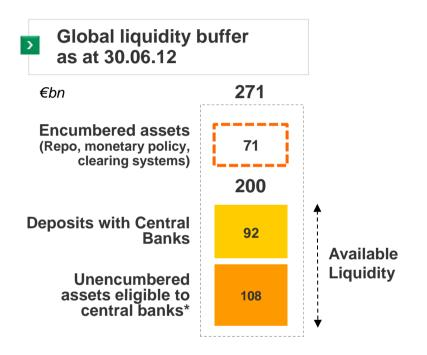
€52bn surplus of stable funding of which \$38bn

⁽¹⁾ Balance sheet with netted amounts for derivatives, repos, securities lending/borrowing and payables/receivables; ⁽²⁾ Including HQLA; ⁽³⁾ With netted amounts for derivatives, repos and payables/receivables; ⁽⁴⁾ o/w €48bn of MLT funding placed in the networks



Adaptation Plan: Ample Liquidity and Funding (2/3)

- Liquidity and eligible asset reserve immediately available: €200bn*
 - Amounting to close to 100% of short-term wholesale funding
 - Of which Fed deposits: \$29bn





€200bn of liquidity and eligible asset reserves

*After haircuts



Adaptation Plan: Ample Liquidity and Funding (3/3)

>

- 2012 MLT programme: €20bn
- €28bn completed* as at 7 September 2012
 - Average maturity: 5.6 years
 - At mid-swap +111bp on average
- Including €1bn Senior unsecured issuance on 16 August 2012
 - Maturity: 7 years
 - At mid-swap +108bp
- Including \$1.25bn Senior unsecured issuance on 7 September 2012
 - Maturity: 5 years
 - At Treasuries +178bp

2012 MLT funding programme already exceeded

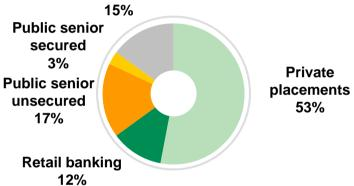
*Including issues at the end of 2011 on top of the €43bn completed under the 2011 programme

C BI

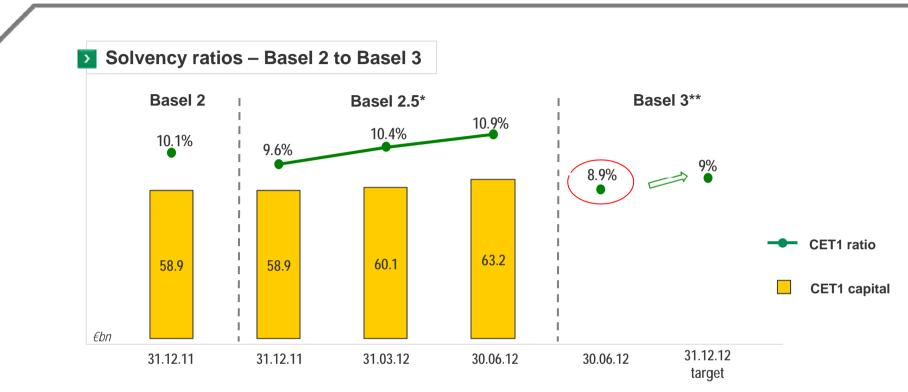
BNP PARIBAS | The bank for a changing world

Other 15% Public senior secured

2012 MLT funding structure - €28bn* -



Adaptation Plan: Strong Solvency



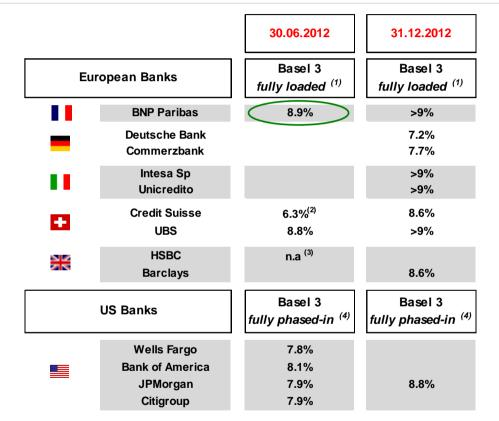
9% Basel 3 (fully loaded) ratio target virtually achieved





Solvency Ratios: Moving to Basel 3

Benchmarking of published CET1 ratio Basel 3 (fully loaded/phased-in)



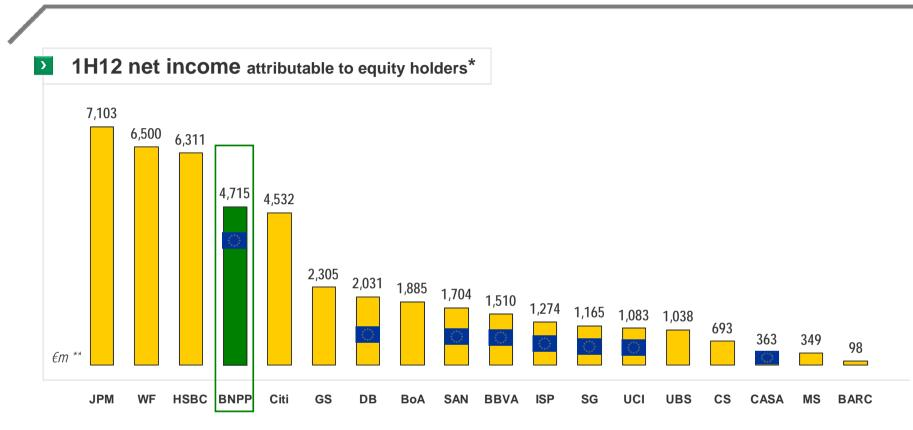
One of the best capitalised banks in the new world

(1) According to CRD4; (2) End 2Q12 adjusted for July 2012 capital measures; (3) Published 9.2% is "phased-in" ratio, i.e taken into account the phasing on Basel 3 capital impact; (4) According to the Federal Reserve's recent Notice of Proposed Rulemaking (NPR) ; for JPM, excluding the -50bp amendment required by OCC and Fed, post 2Q12 results publication

BNP PARIBAS | The bank for a changing world

>

While Ensuring Profit Generation

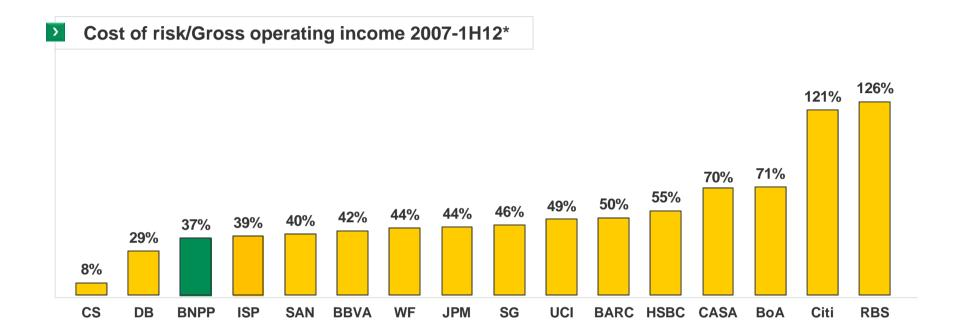


Strong profit-generation capacity

* Source: banks; **Average quarterly exchange rates



A Solid Bank: Proven Risk Management Track Record (1/3)

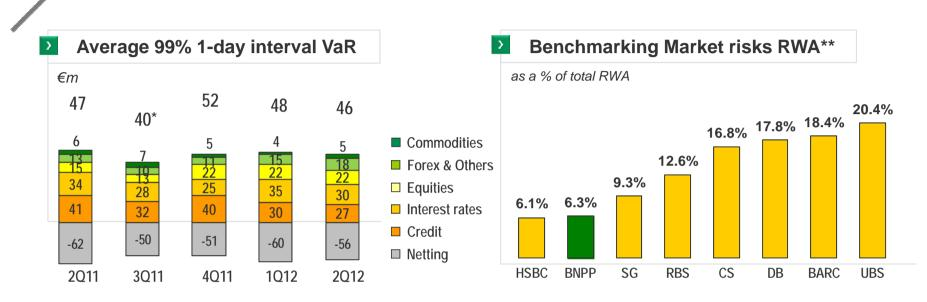


Stringent risk policy with proven effectiveness

* Source: banks; UBS not included due to negative cumulated GOI over the period

BNP PARIBAS | The bank for a changing world

A Solid Bank: Proven Risk Management Track Record (2/3)



- Low Value at Risk: <€50m on average 2010-2Q12
 - No day of losses > VaR in 2011-2Q12 despite some extremely high levels of volatility
 - Only 10 days of losses > VaR since 2007, validating the theoretical approach
- Market risk diversified across various asset classes and representing one of the lowest percentage of total RWAs amongst comparable banks

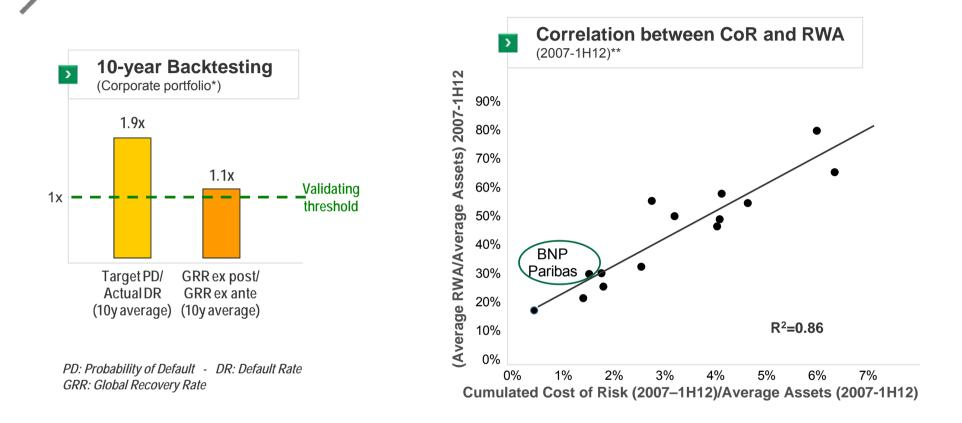
Cautious and successful management of market risks

* Including BNP Paribas Fortis integrated as of 01.07.2011 (BNP Paribas Fortis: average VaR €3.7m in 4Q11); ** Banks (31.12.11)



BNP PARIBAS | The bank for a changing world

A Solid Bank: Proven Risk Management Track Record (3/3)



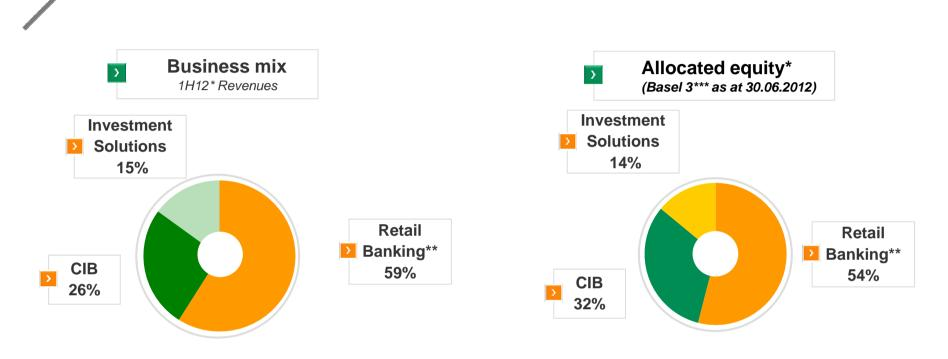
Validation of the internal model

* CIB and French Retail Banking; ** Diversified European Banks and JPM, WF and BoA for the US



BNP PARIBAS | The bank for a changing world

A Solid Bank: Unchanged Well Balanced Business Mix in the New World

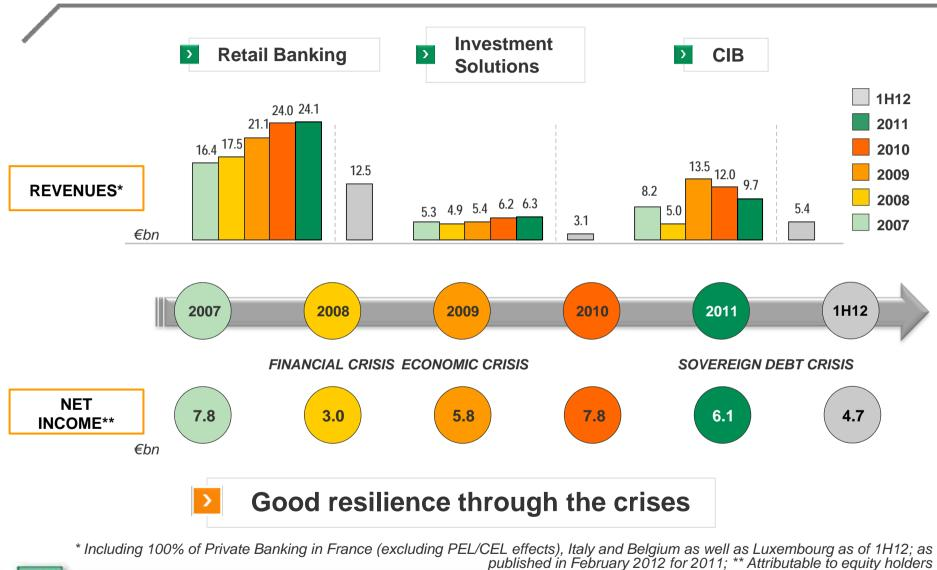


A strong foothold in retail banking (~1/2), sizeable CIB (~1/3) and asset gathering activities (~1/6)

* Operating divisions ; ** Including 2/3 of Private Banking for FRB (including PEL/CEL effects), BNL bc and BeLux RB; *** CRD4, as expected by BNP Paribas

BNP PARIBAS | The bank for a changing world

A Solid Bank: Consistent Group Performance



Cheuvreux Conference - September 2012 16

Delivering on the Adaptation Plan

Strong Retail Banking Roots

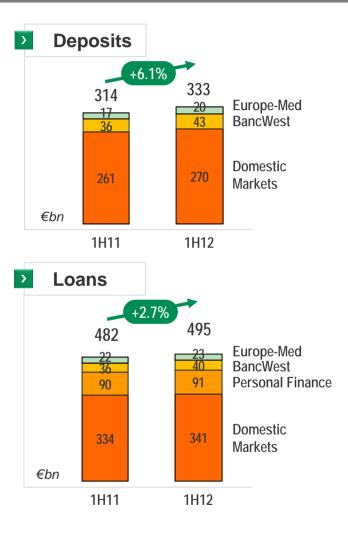
Resilient CIB and Investment Solutions Franchises Positioning for Upcoming Growth Opportunities

Conclusion



Retail Banking 1H12 Overview

- Pre-tax income*: €3.4bn (+2.7% vs. 1H11)
 - Domestic Markets: stability at a high level
 - Growth in BancWest and Europe-Mediterranean
- Business activity
 - Continued volume growth notably in deposits
 - Stable revenues at a significant level despite lower financial fees
- Cost/Income ratio: 59.7% in 1H12
 - Continuing improvement in Domestic markets
 - Ongoing investments in BancWest and Turkey
- Cost of risk: moderate in most business units (see next slide)
 - Increase in BNL bc in 1H12 as a result of the economic environment
 - Improvement in BancWest and Personal Finance; stability in France and Belgium at a low level

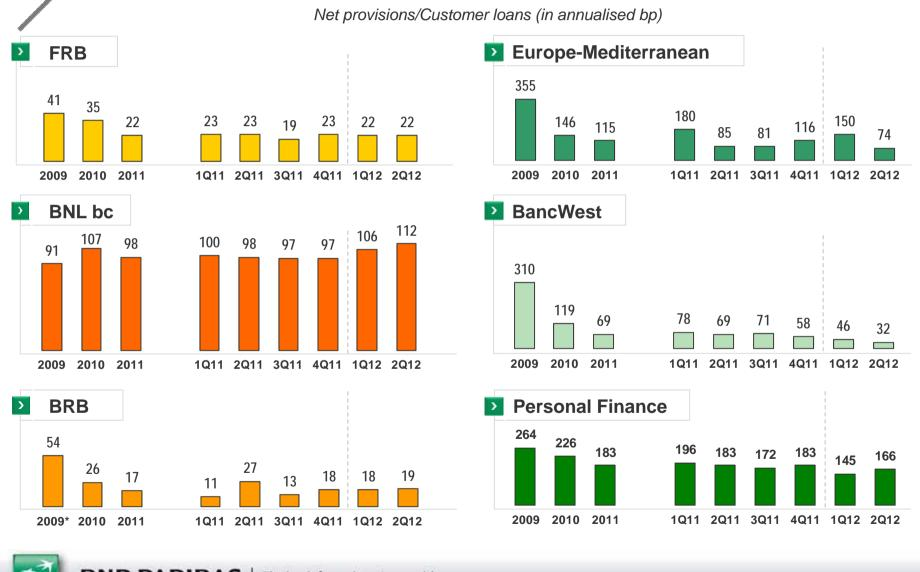


* Including 2/3 of Private Banking of the domestic markets in France (excluding PEL/CEL effects), Italy, Belgium and Luxembourg

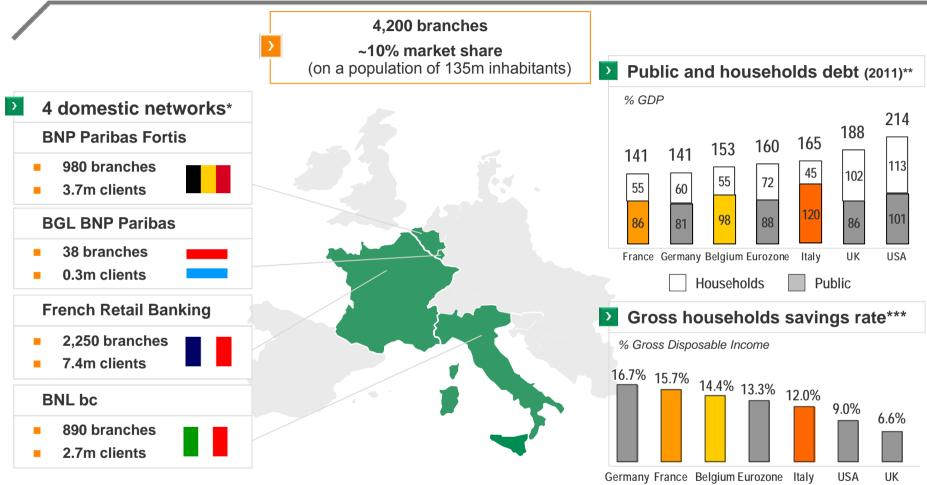


BNP PARIBAS | The bank for a changing world

Retail Banking Cost of Risk



Retail Banking Strong Presence in Wealthy Domestic Markets



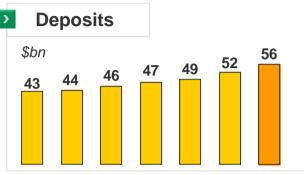
Strong retail networks serving over 14 millions clients

* As at 31.12.2011; ** Source: Eurostat and FED for US, 4Q11 BdF data for households debt in France, Italy and Germany; *** As at 31.12.2011, Source: Ameco (May 2012)

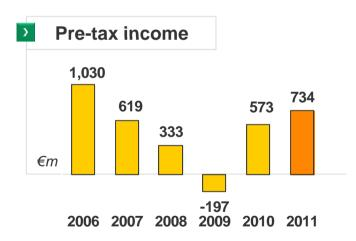
BNP PARIBAS | The bank for a changing world

Retail Banking Focus on BancWest

- Dynamic business activity in a gradually improving environment in 1H12
 - Deposits: +10.1%* vs. 1H11
 - Loans: +2.6%* vs 1H11, decrease in mortgages, rebound in corporate loans (+12.5%*)
- Expanded customer relation set-up
 - Business investments in the SME and Corporate segments
 - New Private Banking offer deployed in 2011 and 2012
 - Broadening mobile banking offer
- Significant increase in Group contribution
 - Despite higher costs due to regulatory changes
 - Benefiting from continued decrease in the cost of risk since its 2009 peak



2006 2007 2008 2009 2010 2011 1H12



Strong rebound in the contribution to Group's results

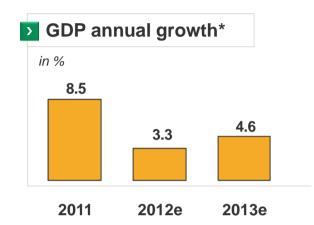
* At constant exchange rates



BNP PARIBAS | The bank for a changing world

Retail Banking Focus on Turkey

- A robust, dynamic and promising market
 - Sizeable population: 76m inhabitants
 - Strong economic growth fuelling banking volumes
 - Low banking penetration rate yet
- Merger of TEB & Fortis Bank Turkey completed, leading to a #9 ranking in Turkey***
 - Improvement of the network efficiency;
 528 branches as at 30 June 2012
 - Roll-out of the integrated model
- Contribution** to Retail results in 1H12
 - Revenues: €328m (+22.6% vs. 1H11)
 - Cost Income ratio: 68% in 2Q12 (-21pp vs. 2Q11)
 - Pre-tax income: €73m (+89.1% vs. 1H11)





A dynamic and attractive market

* Source: Eurostat June 2012 ; ** 70% consolidated; *** Loans & deposits outstandings as disclosed by companies as at 31.12.11



Delivering on the Adaptation Plan

Strong Retail Banking Roots

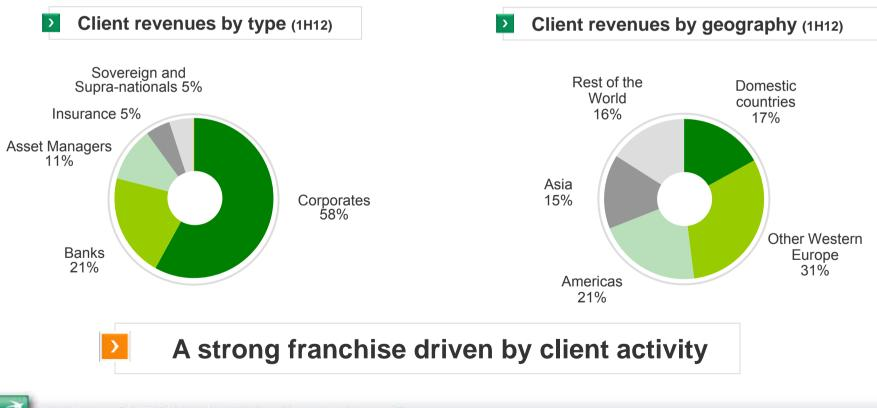
Resilient CIB and Investment Solutions Franchises Positioning for Upcoming Growth Opportunities

Conclusion



Corporate & Investment Banking A Strong Client Franchise

- Providing solutions to 15,000 clients across more than 50 countries
 - A well balanced portfolio between Corporates and Financial Institutions & Investors
 - An extensive and diversified franchise across geographies
 - Commercial set-up articulated with Domestic Markets



Corporate & Investment Banking Focus on North America

- A sizeable regional platform for CIB:
 - ~3,000 professionals
 - More than 2,000 clients covered
 - 9 locations in the USA and Canada
- A strong and diversified CIB franchise
 - Equities & Advisory: a recognized leadership in derivatives
 - Fixed income: #11 bookrunner of USD domestic bonds*
 - Corporate banking: #11 bookrunner of US syndicated loans**
 - A comprehensive distribution platform with product sale teams and a dedicated investor coverage
- North America: second market for the Group by commitments including BancWest

Breakdown by business line **Corporate Banking** 38% FICC 45% **Equities & Advisory** 17% Credit commitments: key regions*** 29% 13% 13% 11% North Belgium Italy France America

1H12 CIB North America's revenues -

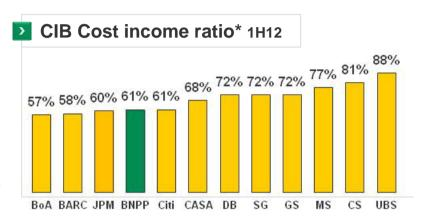
A significant presence in a strategic market

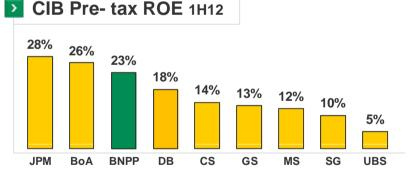
*Source: Bloomberg 2Q12; **Thomson Reuters 2Q12; ***Total gross commitments, on and off B/S unweighted, as at 30 June 2012



Corporate & Investment Banking 1H12 Results

- Resilient revenues in a challenging context: € 5.4bn (-16.7% vs. 1H11)
 - Advisory and Capital Markets: cautious risks management and low volumes due to market crisis in Q2
 - Corporate Banking held up well, in line with the adaptation plan
- Cost income ratio at best level in the industry
 - Operating expenses: -4.3% vs. 1H11
 - -10.5% at constant scope and exchange rates and excluding the cost of the adaptation plan
- Pre-tax income: €2bn (-34.8% vs.1H11)
 - Among best pre-tax ROE compared to peers
 - Low cost of risk





Resilient results in a challenging environment

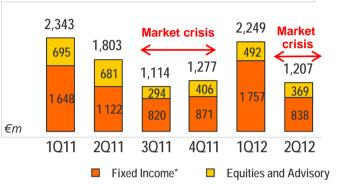
* Excluding DVA when disclosed

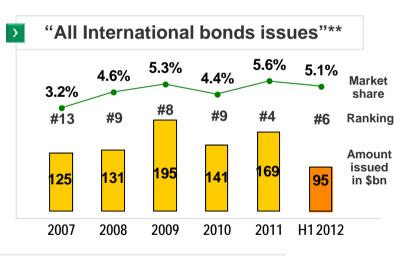
BNP PARIBAS | The bank for a changing world

Corporate & Investment Banking Advisory & Capital Markets

- Revenues 1H12: €3.5bn (-16.6% vs. 1H11) in a context of market crisis in 2Q12
 - Cautious management of market risks
 - Weak demand of clients and limited volumes
- Equity
 - A client driven model: more than 3,250 clients and 1,000 retail distributors
 - Top 3 worldwide equity derivatives franchise*
 - A wide range of products tailored to client needs (e.g. structured equity, prime brokerage, flow business, equity linked)
- Fixed Income
 - Leading franchises: #1 "All bonds in euros"**, Top 10 "All international bonds in USD"***
 - Strong and growing distribution platform in Europe and in the US







A strong platform serving issuers and investors

* By revenues – Source: bank disclosure and BNP Paribas estimates; ** Source: Thomson Reuters H1 2012; *** Source Dealogic H1 2012

Corporate & Investment Banking Corporate Banking

- Revenues 1H12: €1.9bn (-16.8% vs. 1H11)
 - Evolution in line with the deleveraging plan
 - Strong positions in origination: #1 bookrunner for syndicated financing in Europe (EMEA) by number and #4 by volume*
- A new approach to the business to better serve our clients and tend towards self-funding
- Ambition is three-fold
 - Strengthen relationships with Corporate and Institutional clients
 - Provide a comprehensive corporate banking offer from transaction banking to financing solutions, as well as IB products
 - Enhance regional dimension to reinforce client proximity at regional/local level and optimise resource management



A key strength in the new business environment

* Dealogic 1st semester 2012 ** Euromoney Nov. 2011

¢.*

BNP PARIBAS | The bank for a changing world

Corporate & Investment Banking Focus on Cash Management and Deposits

- Proactive development of cash management
 - A broad worldwide network combining CIB and Retail banking offering
 - Europe: leveraging on "One bank for corporate" launched in 2010
 - Asia: benefit from platform upgrade investments (€50m over the past 2 years) and full banking licence in 12 markets
 - #1 position in Eurozone* and #5 on a worldwide basis in 2011**



- Creation of a "Corporate deposit line"
 - Proactive marketing approach with a dedicated team of specialists
 - Innovative products adapted to clients needs and local regulation (e.g. progressive rates, call, evergreen structures)
 - Global set-up to reach all clients across geographies and business lines

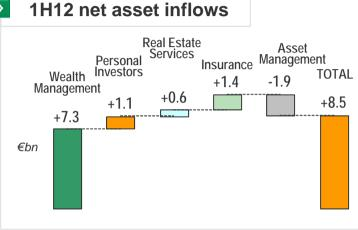
Accelerated effort on deposit gathering and Cash Management

* Greenwich 2012 ** Euromoney Nov. 2011

BNP PARIBAS | The bank for a changing world

Investment Solutions Profitable and Diversified Franchises



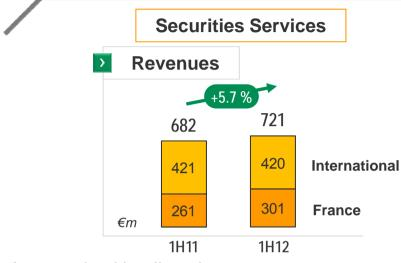


- Resilient business model
 - Integrated model with excellent complementary fit between businesses
 - €873bn assets under management as at 30 June 2012
- Strong net asset inflows in the first half of the year (+€8.5bn)
 - Across all businesses bar Asset Management due to limited client risk appetite
- Pre-tax income: €1.0bn in 1H12
 - Pre-tax ROE: 25%

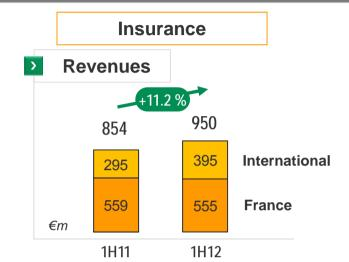


Integrated model generating strong profitability

Investment Solutions Focus on Securities Services and Insurance



- A recognised leading player
 - Undisputed #1 in Europe with unique access to fragmented exchanges
 - Hedge Fund Administration Services "Top Rated" and "Best in Class" in North America*
 - Best rated custodian in the world
- A growing and profitable business with low capital consumption and high potential liquidity contribution
 - Assets under custody: €5,029bn (+4.7% vs. 1H11)
 - Assets under administration: €938bn (+9.4% vs. 1H11)



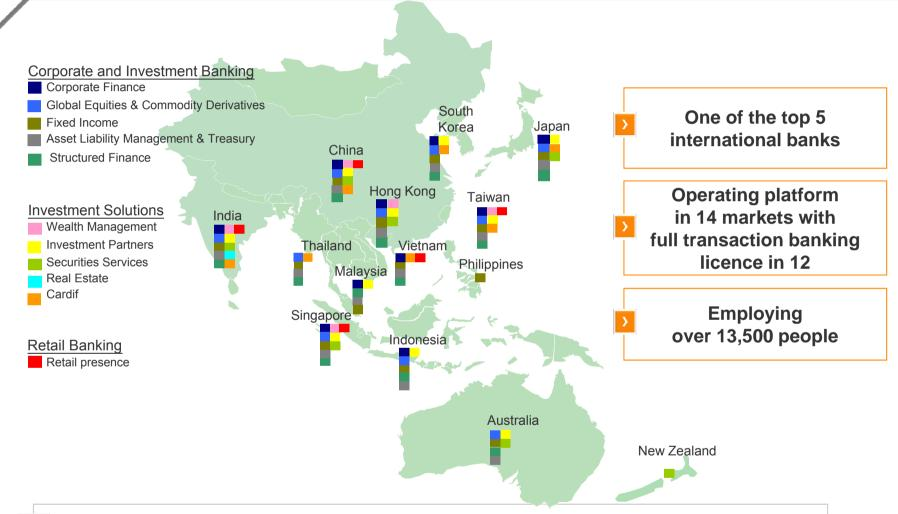
- A significant contributor to the Group's profitability
 - Becoming global: presence in 39 countries
 - Revenue growth driven by increasing managed assets (+5.4% vs. 1H11) and protection insurance (double digit growth)
- Continuing to invest in business development
 - Ambitioning to double Asian contribution over the next 5 years
 - Further developing joint ventures with top tier local partners

Major global players in their respective business

* Source: 2012 Global Custodian Survey

BNP PARIBAS | The bank for a changing world

CIB & Investment Solutions Focus on Asia-Pacific: Building on Historical Presence



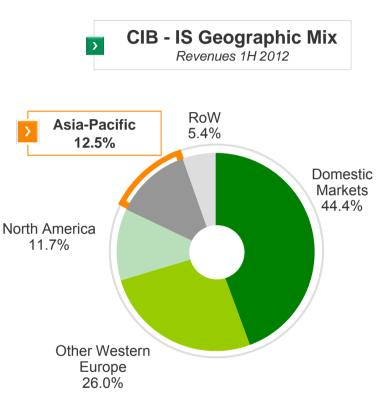
An extensive client franchise to capture fast growth in Asia

BNP PARIBAS | The bank for a changing world

CIB & Investment Solutions Focus on Asia-Pacific: Continuing Development

- Building on BNP Paribas' long-established platform
 - Sustainable and profitable business set-up
- Well positioned to seize growth opportunities and build market share
 - Seizing current European clients' expansion needs and attracting growing Asian clients' needs in Europe
 - Continuing to invest in IT to improve operational efficiency
- Continuous development of Trade Finance in Asia
 - 25 trade centers with 3 recent openings in India and China, over 40 Trade Experts (vs. 30 in 2011)
 - Trade Finance exposure on corporates increased by 35% in Asia from December 2010 to June 2012
- Fostering cross selling opportunities and increasing co-operation between CIB and Investment Solutions
 - e.g. Corporate Finance and Wealth Management, Capital Market and Securities Services
- BNP Paribas tops AsiaRisk interdealer rankings
 - #1 FX Derivatives Dealer and #1 Interest Rate Derivatives Dealer
 - #2 Credit Derivatives Dealer and #2 Equity Derivatives Dealer

BNP Paribas remains in expansion mode in Asia-Pacific



Delivering on the Adaptation Plan

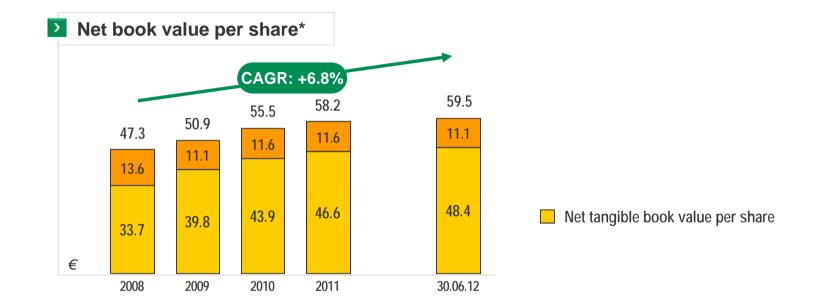
Strong Retail Banking Roots

Resilient CIB and Investment Solutions Franchises Positioning for Upcoming Growth Opportunities

Conclusion



Net Book Value per Share





* Not revaluated



BNP PARIBAS | The bank for a changing world

Conclusion

An adaptation plan virtually completed and one of the highest solvency ratios in the new world



A solid bank actively financing the economy and supporting its customers across all business areas

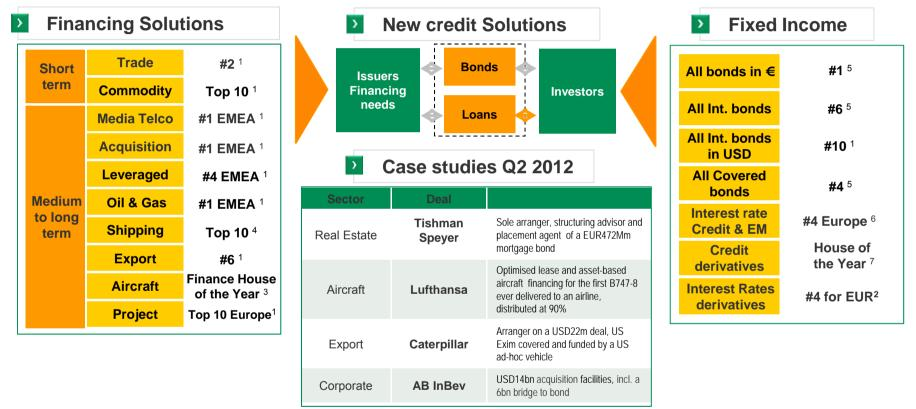


Appendix



Corporate & Investment Banking Focus on Originate to Distribute

 Provide clients with new credit solutions, by combining the expertise and competitive edge of Specialised Financing/Industries with Fixed Income

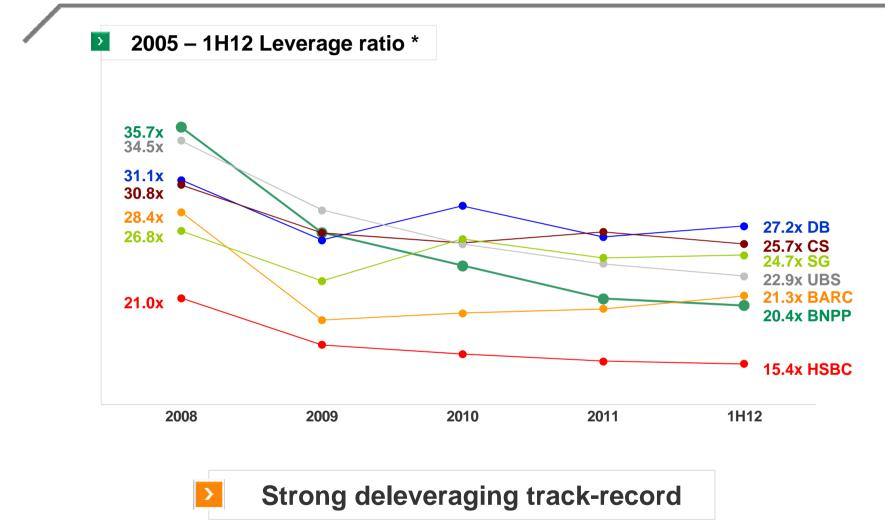


Combining strong origination and distribution capacities

Ranking by: 1) Dealogic 1H12; 2) Euromoney; 3) Jane's Transport Finance - 2011; 4) Marine Money; 5) Thomson Reuters 1H12; 6) Greenwich; 7) Asia Risk Award







* Defined as tangible assets (total assets less goodwill and intangibles) excluding derivative assets divided by Tier 1 capital, as published by banks.

BNP PARIBAS | The bank for a changing world