

BNP PARIBAS

WELL-POSITIONED TO ENTER A NEW PHASE OF GROWTH

June 2021



The bank for a changing world

Disclaimer

The figures included in this presentation are unaudited.

This presentation includes forward-looking statements based on current beliefs and expectations about future events. Forward-looking statements include financial projections and estimates and their underlying assumptions, statements regarding plans, objectives and expectations with respect to future events, operations, products and services, and statements regarding future performance and synergies. Forward-looking statements are not guarantees of future performance and are subject to inherent risks, uncertainties and assumptions about BNP Paribas and its subsidiaries and investments, developments of BNP Paribas and its subsidiaries, banking industry trends, future capital expenditures and acquisitions, changes in economic conditions globally, in particular in the context of the Covid-19 pandemic, or in BNP Paribas' principal local markets, the competitive market and regulatory factors. Those events are uncertain; their outcome may differ from current expectations which may in turn significantly affect expected results. Actual results may differ materially from those projected or implied in these forward looking statements. Any forward-looking statement contained in this presentation speaks as of the date of this presentation. BNP Paribas undertakes no obligation to publicly revise or update any forward-looking statements in light of new information or future events. It should be recalled in this regard that the Supervisory Review and Evaluation Process is carried out each year by the European Central Bank, which can modify each year its capital adequacy ratio requirements for BNP Paribas.

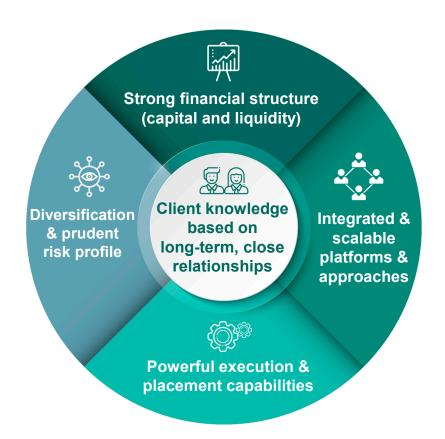
The information contained in this presentation as it relates to parties other than BNP Paribas or derived from external sources has not been independently verified and no representation or warranty expressed or implied is made as to, and no reliance should be placed on the fairness, accuracy, completeness or correctness of the information or opinions contained herein. None of BNP Paribas or its representatives shall have any liability whatsoever in negligence or otherwise for any loss however arising from any use of this presentation or its contents or otherwise arising in connection with this presentation or any other information or material discussed.

The sum of values contained in the tables and analyses may differ slightly from the total reported due to rounding.

Photo credits (cover page): Getty Images © Gary Burchell, Getty Images © 2018 Yiu Yu Hoi, © Leclercq Associés and Marc Mimram Architecture et Ingénierie, Getty Images © Santiago Urquijo



BNP Paribas' integrated and diversified model: a clear competitive advantage



Resilient as demonstrated in 2020

2020 Revenues: +1.3% vs. FY191

2020 Gross Operating Income: +10.5% vs. FY19¹

2020 Net Income²: €7,067m, -13.5% vs. FY19

With a strong potential for growth

1Q21 Revenues: +8.6% vs 1Q201

1Q21 Gross Operating Income: +18.3% vs 1Q20

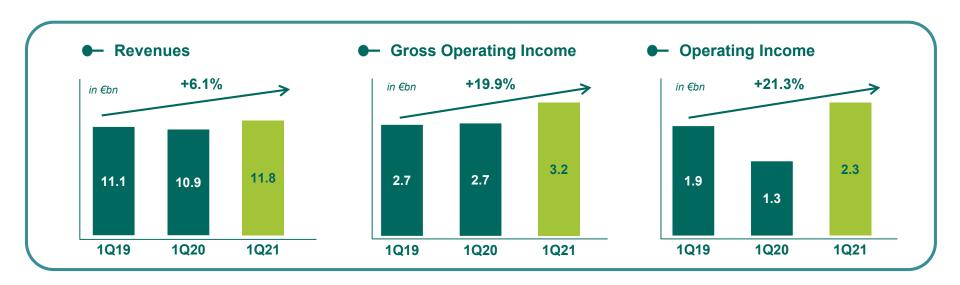
1Q21 Net Income²: €1,768m, +37.9% vs. 1Q20

1. At constant scope and exchange rates; 2. Group share



BNP Paribas business model: delivering across the cycle

- Robust level of activity driven by our client-centric approach and our business diversification
- Revenue growth fuelled by our speciality factories and strengthened franchises
- Efficiency gains amplified by our industrial and digital transformation and scalability of our platforms



BNP Paribas business model: delivering across all divisions

	Domestic Markets ¹	International Financial Services ¹	CIB ¹
Revenue growth in all operating divisions	+ 1.2% vs. 1Q20	+ 4.4% vs. 1Q20	+ 29.6% vs. 1Q20
Positive jaws in all operating divisions	+ 0.3 pts	+ 5.8 pts	+ 11.3 pts
Decrease in CoR in all operating divisions	28 bps (- 2 bps)	72 bps (- 68 bps)	37 bps (- 39 bps)

1. At constant scope and exchange rates and including 100% of Private Banking (excluding PEL/CEL impacts)



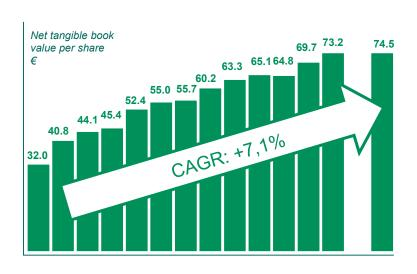
BNP Paribas business model: creating value

Continuous and strong value creation throughout economic cycles

Net Tangible Book Value per share: €74.5

+3.7€ (+6,9%) vs. 31.03.20

50% of 2020 Net Income intended for return to shareholders in 2021 i.e. €2.65 per share¹



Group's distribution policy to be reviewed

Reminder

- 2008-2012: 32% average pay-out ratio
- 2013-2016: pay-out ratio objective increased at 45%
- 2017-2020: pay out ratio objective increased at 50%

1. In the form of a €1.11 per share dividend paid out in cash on 26 May 2021 and corresponding to a shareholder return of 21 % of 2020 net income (maximum based on the ECB's recommendation of 15 December 2020 – Additional restitution of 29% of 2020 net income after September 2021 in the form of share buybacks (subject to ECB approval) or distribution of reserves (subject to ECB and AGM approval)



Increase in revenues in 2021

Domestic Markets

International **Financial Services**

CIB



Effect of the rebound on flow businesses and specialised subsidiaries



Effect of increased performances (Asset Management & Insurance)



Base effect related to the 1H20 market shocks (E&PS)



Increased momentum in the specialised businesses (Arval, Leasing Solutions)



Acceleration of the transformation into financial savings



Return to normal from exceptional volumes related to clients' specific needs during the crisis



Persistent impact of the low-interest-rate environment partly offset by volume trends



Recovery, in the course of the year, in activities impacted by public health measures



Contribution of **→** strengthened and integrated franchises accompanying client needs

Revenue generation trend well-oriented Strong tailwinds on all fronts more than offsetting headwinds on a full year basis

2021 trend: Operating expenses

Proven effectiveness of the digital and industrial transformation Acceleration in uses with the health crisis

Cost stability expected in 2021

(excluding the effect of change in scope and taxes subject to IFRIC 21)

Positive jaws

2021 trend: Decrease in the cost of risk

Anticipation of the effects of the health crisis
in 2020 and 2021



€1.4bn (16 bps) provisioning of performing loans in 2020

CoR at 42bps in 1Q21

with no releases in provisioning of performing loans (Stages 1 & 2)

- Normalisation of the cost of risk expected in 2021 after peaking in 2020
 - Absorption of shock and support of the economic and social fabric through government stimulus plans and compensation measures (particularly in France), some extended into 2021
 - Gradual return to normal of economic activity with the easing of health restrictions and the vaccination plans
 - → Cost of risk expected to decrease in 2021 to a level close to the lower end of the range 45-55 bps

Domestic Markets

Ongoing transformation and strengthened initiatives in the retail networks

Digitisation supporting the evolution of usages and the adaptation of the set-up

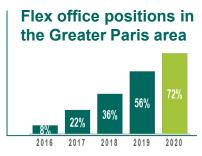
One of the best digital offerings supporting the evolution of usages¹

>4.8 M daily connections to mobile apps²

>90% of products & services available remotely³

Roll-out of service centres (integrated customer request management): 100% of sale forces equipped in France, roll-out underway in Belgium

Increase in Flex office positions with the deployment of new ways of working



Strong platforms fuelling the level of activity and accompanying the rebound

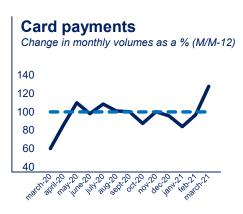
Position of leadership in Private Banking⁴ & positioning on mass affluent clients

+18.2% increase in off-balance sheet savings⁵

Intensified cooperation with Asset Gathering businesses to accelerate the transformation of deposits

Position of leadership in payments & transaction banking

Ongoing development in payment services & acquiring

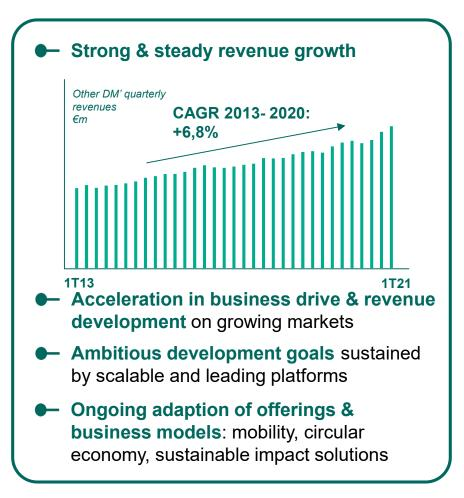


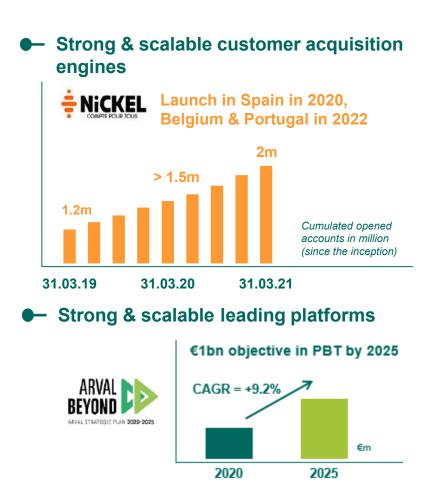
1. #1 among traditional banks for the 4" consecutive year in France for its digital offering (D-Rating ranking, November 2020, WM awarded by Private Banker International for the Most Innovative Client Solutions; 2. Scope: Individual, small, #usiness & PB customers of DM networks or digital banks (including Germany and Austria) and Nickel on average in 1Q21 & 1Q20; 3. Products & services of the networks available via digital platforms or call centers; 4. #1 in France & Belgium: I"ECHO dated 22.10.2020; for Italy as of 30.09.20: Italian Private Banker Internation; 5. As at 31.03.21 vs. 31.03.20 - Life insurance and mutual funds



Domestic Markets

Strong growth momentum in specialised factories (Arval, Leasing Solutions, Nickel, Consorsbank)





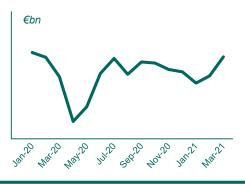


Personal Finance

A resilient business with a strong rebound dynamic

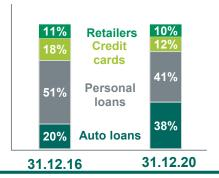
Business drive turning up as health conditions improve and consumption normalizes

Monthly production pick-up to fuel activity rebound in 2H21



Normalization in the cost of risk on the back of a proactive and efficient risk management

Evolution of the product mix between 2016 and 2020



- Strengthening of our leadership positions in the european market:
 - #1 consumer-loan specialist in Europe¹
 - Development of new partnerships in diversified sectors (finance, retail, telecom and fintech)
 - Expansion in Germany (+1.2 pts in market shares from 2017 to 2020²) and in the Nordic countries (acquisition of SevenDay in Sweden and launch of the BNP Paribas Personal Finance brand)

1. Based on FY20 revenues (Public information); 2. Increase in market shares from 1Q17 to 2Q20 – Source: ECB figures



Asset gathering businesses (Insurance, Wealth & Asset Management¹)

Strategic growth drivers in the current environment





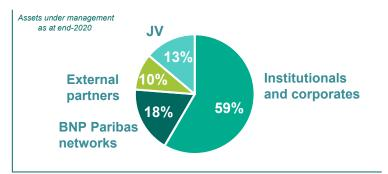
Very strong net asset inflows

+€55bn in 2020

+€8bn in MLT funds in 1Q21 (BNP Paribas Asset Management)

>50% of net inflows in unit-linked policies in 1Q21 (38% of life insurance outstandings)

Diversified Asset Management franchise



Leading platforms and recognized expertise

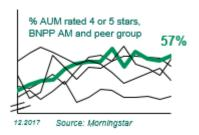
Leadership in socially responsible investment

#1 in France³
#1 in Belgium⁴
80% of open funds classified
« article 8 or 9 » (SFDR)⁵

Leadership in Private Banking

#1 EZ Private Bank in Western Europe⁶

Strong increase in performances



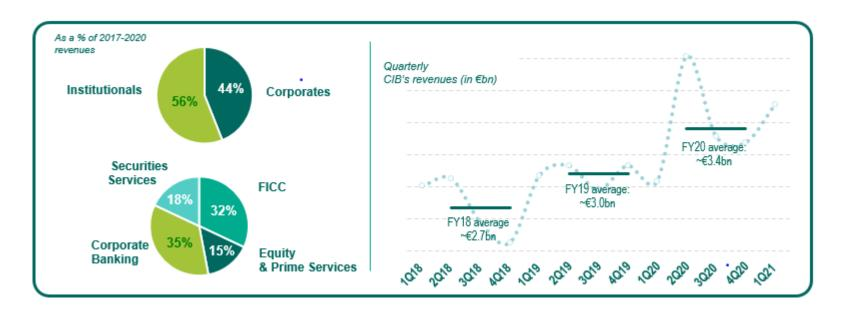
1. Including Real Estate Services; 2. As of 31.03.21 including distributed assets; 3. In AuM of SRI-certified funds in France at the end of october 2020 (source: memabelisr.fr); 4. In terms of AuM of Febelfin-certified funds in Belgium as of the end of December 2020 (Source: Towardssustainability.be, Morningstar); 5. Percentage of aggregate AuM as at 31.03.21 – SFDR: Sustainable Finance Disclosure Regulation; 6. Source: Euromoney Private Banking Survey 2020



Corporate & Institutional Banking

A successful model weathering business shocks and fuelling LT growth

- A sustainable performance driven by diversification and a LT comprehensive approach to clients' needs
 - A platform bridging corporates' financing needs with institutionals' investment needs
 - A strategic proximity strengthened by flow processing
 - A broad offering operated by leading platforms and fully integrated



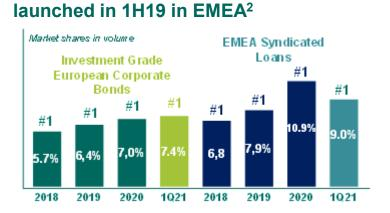
Corporate & Institutional Banking

Long term growth sustained by robust and scalable platforms

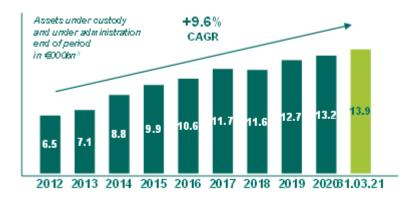
 Leading corporate and transaction banking platform in EMEA for 7 years in a row¹



Success of the Capital Market platform



 Strong and steady growth of Securities Services



Global leadership in sustainable finance

#1 worldwide⁴ in sustainable bond issuance in 2020, reaffirmed in 1Q21

#1⁵ in EMEA for Sustainability Linked Loans in 2020, reaffirmed in 1Q21

#2 worldwide⁴ in green bond issuance in 2020, reaffirmed in 1Q21

"Best House ESG" Structured Retail Products⁶



^{1.} Source: Greenwich Share Leader in European & Asian Large Corporates; 2. Source: Dealogic as at 31.03.21, bookrunner ranking in volume, EMEA: Europe, Middle East and Africa; 3.Proforma 2019-2020 assets under administration (AuA excluding assets simply on deposit); 4. Source: Bloomberg; 5. Source: Dealogic; 6. Structured Retail Products 2021 Awards

Corporate & Institutional Banking

Ongoing initiatives in Equities fuelling growth prospects

Building a stronger and better integrated Equity platform

Rolling out a broader prime services offering

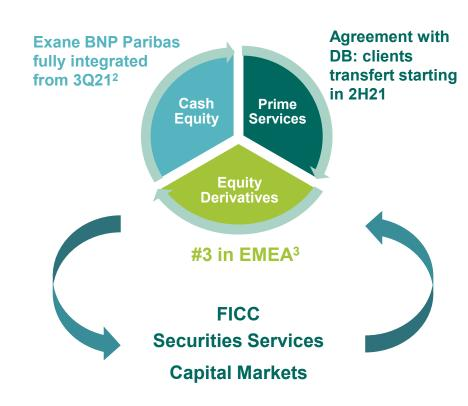
- Finalising the integration of the Deutsche Bank platform by the end of 2021
- Becoming one of the reference partners for alternative and quantitative fund managers

Integrating a full-fledged cash equity platform in 2021

- Leveraging Exane BNP Paribas' #1 positions in research and sales in European equities¹
- Strengthening further the offering and the quality of service, by liaising with derivatives platforms and prime services
- Contributing to further develop ECM positions to meet corporates' current needs

Stronger cooperation with other CIB businesses

- Developing integrated offerings with FICC and Securities Services
- Enhancing the advisory offering leveraging the entire expertise of the Group

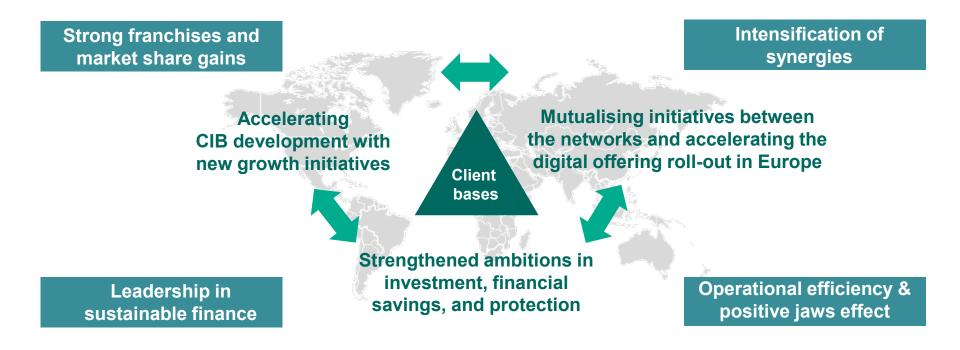


1. Source: Institutional Investors ranking – Extel; 2. Subject to regulatory approvals; 3. Source Coalition 1Q21



Preparation of the 2022-2025 plan

BNP Paribas is well-positioned to enter a new phase of growth



Employees committed to an organisational set up that is adapted to new ways of working

