

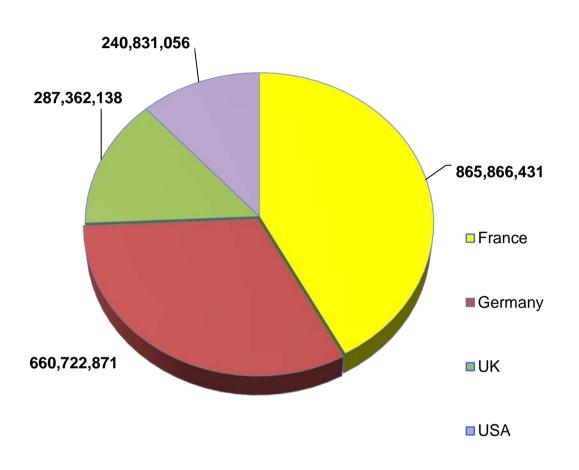
BNP Paribas Public Sector SCF

Investor Report - September 2016

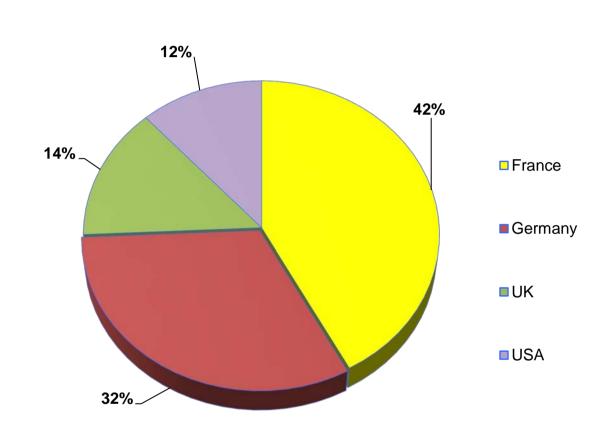


a. Diversity of sovereign guarantors

Guarantor total amount MIn €equivalent



Guarantor %





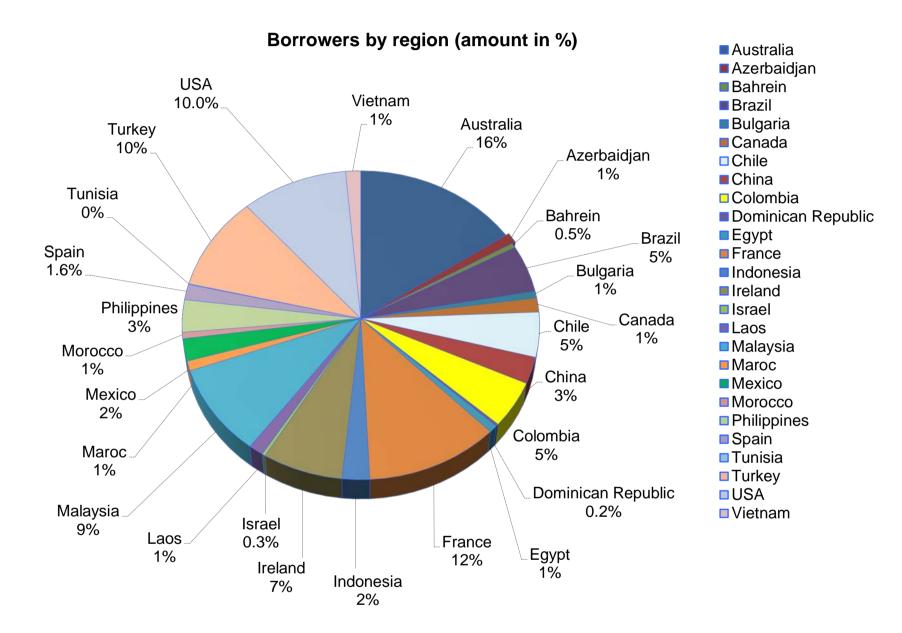
a. Diversity of guarantors (continued)

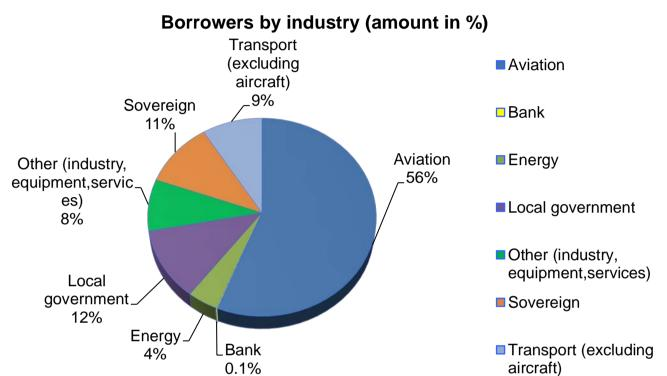
Guarantor	Number of loans	Number of projects/deals	Total amount MIn €ed		
France	105	82	865,866,431		
Germany	61	32	660,722,871		
UK	42	13	287,362,138		
USA	38	9	240,831,056		
Total	246	136	2,054,782,495		

100 % of the loan receivables have been transferred by true sale and are registered on the SCF's assets side.



b. Diversity of borrowers





Five largest borrower/guarantor couples

Total amount MIn €equ	Total amount %
20	1%
10	0%
97	5%
63	3%
22	1%

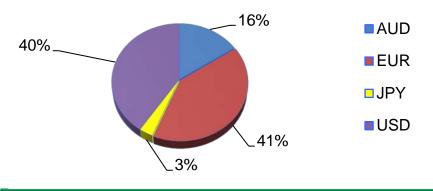


c. Pool seasoning

Seasoning (years)	Total amount MIn €eq	Total loan balance %
0<=<2	0	0%
2<=<4	127	6%
4<=<6	580	28%
6<=<8	1,136	55%
8<=<10	130	6%
>=10	83	4%
Total	2,055	100%

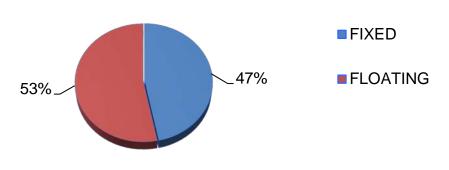
d. Currency split

Currency split (in %)



e. Rate type split

Rate type split (in %)

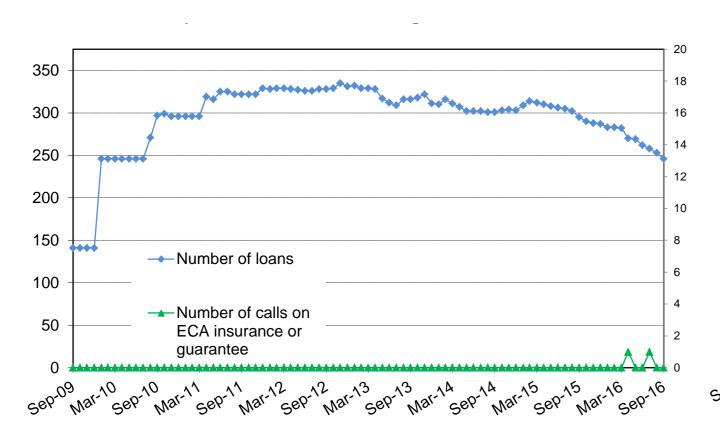


BNP Paribas Public Sector SCF

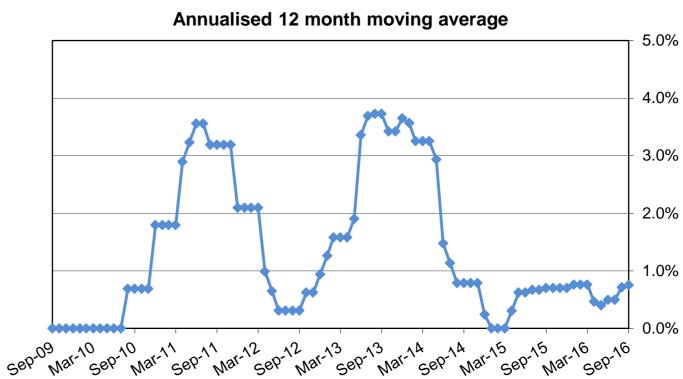
5



f. Number of calls upon an ECA insurance or guarantee



g. Prepayment rate



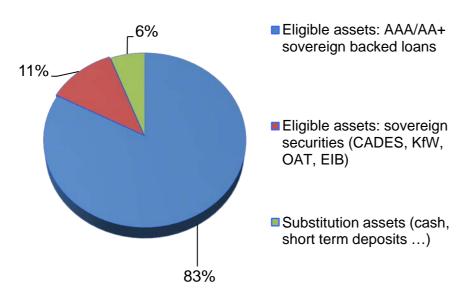


Securities	ISIN	Maturity date	Currency	Total amount MIn €eq	DBRS rating	Fitch rating	Moody's rating	S&P rating
EIB 28/09/2022	XS0544644957	28/09/2022	EUR	45,000,000		AAA	Aaa	AAA
(KFW) 17/10/2019	DE000A1RET23	17/10/2019	EUR	75,000,000		AAA	Aaa	AAA
(KFW) 15/01/2020	DE000A1RET49	15/01/2020	EUR	80,000,000		AAA	Aaa	AAA
(KFW) 15/01/2021	DE000A1R07V3	15/01/2021	EUR	85,000,000		AAA	Aaa	AAA



a. Assets overview

Assets amount MIn €eq



c. Eligible assets: Central Bank (FED/ECB) eligibility

FED/ECB eligibility	Total amount MIn €eq	Total balance %		
no	2,243	96%		
yes	97	4%		
Total	2,340	100%		

b. Asset overcollateralisation

Ratio	Minimum	Current
Legal coverage ratio	105%	221.9%
Overcollateralisation ratio	105,5% (*)	248.2%

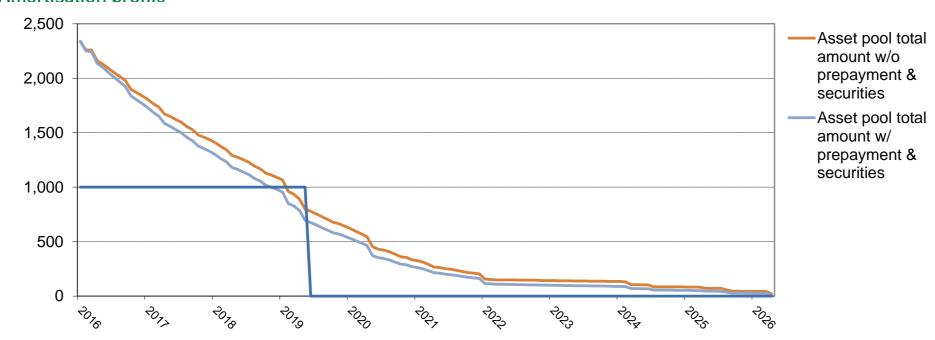
(*) BNP Paribas SA hereby commits to maintain eligible assets, substitution assets and/or cash collateral in an aggregate amount representing not less than the product of (i) the outstanding Obligations Foncières and (ii) 105.5%.



d. Obligations Foncières issuance overview

Issuance	ISIN	Issue date	Maturity date	Remaining maturity (years)	Currency	Interest type	Coupon	Current amount (€eq)
Series 2	FR0010859967	26/02/2010	26/02/2020	3.4	EUR	Fixed	3.8%	1,000,000,000

e. Amortisation profile



N.B. At end 2026 there remain eligible assets representing less than 1% of current outstanding