

BNP Paribas

Sustainable Growth and Value Creation

Baudouin Prot
Chief Executive Officer

Merrill Lynch Conference
3 October 2007



This presentation includes forward-looking statements based on current beliefs and expectations about future events. Forward-looking statements include financial projections and estimates and their underlying assumptions, statements regarding plans, objectives and expectations with respect to future events, operations, products and services, and statements regarding future performance and synergies. Forward-looking statements are not guarantees of future performance and are subject to inherent risks, uncertainties and assumptions about BNP Paribas and its subsidiaries and investments, developments of BNP Paribas and its subsidiaries, banking industry trends, future capital expenditures and acquisitions, changes in economic conditions globally or in BNP Paribas' principal local markets, the competitive market and regulatory factors. Those events are uncertain; their outcome may differ from current expectations which may in turn significantly affect expected results. Actual results may differ materially from those projected or implied in these forward-looking statements. Any forward-looking statement contained in this presentation speaks as of the date of this presentation: BNP Paribas undertakes no obligation to publicly revise or update any forward-looking statements in light of new information or future events.

The information contained in this presentation as it relates to parties other than BNP Paribas or derived from external sources has not been independently verified and no representation or warranty expressed or implied is made as to, and no reliance should be placed on the fairness, accuracy, completeness or correctness of, the information or opinions contained herein. None of BNP Paribas or its representatives shall have any liability whatsoever in negligence or otherwise for any loss however arising from any use of this presentation or its contents or otherwise arising in connection with this presentation or any other information or material discussed.

Please note that 2003 and 2004 figures are based on French accounting standards, while 2005, 2006 and 2007 figures are based on IFRS accounting standards.



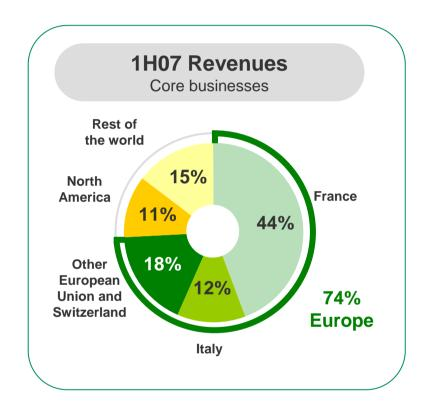


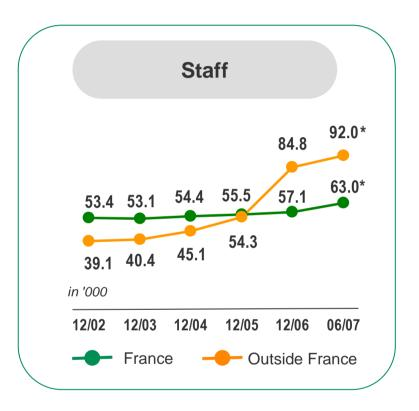
BNP Paribas A European Leader With a Global Reach

- #1 Net Income in 1H07: €4,789mn (+22.4%/1H06)
- #2 Market Capitalisation in the Eurozone, #11 worldwide*
- Fast-paced growth, mainly organic
 - Revenues + 16.8% 1H07/1H06
- A predominantly European group, with a leadership in most businesses
- A diversified business model with a strong focus on crossselling
- A track record of growth and value creation
 - EPS up 23.3% per annum since 2003, up 17.9% 1H07/1H06



BNP Paribas A Predominantly European Group



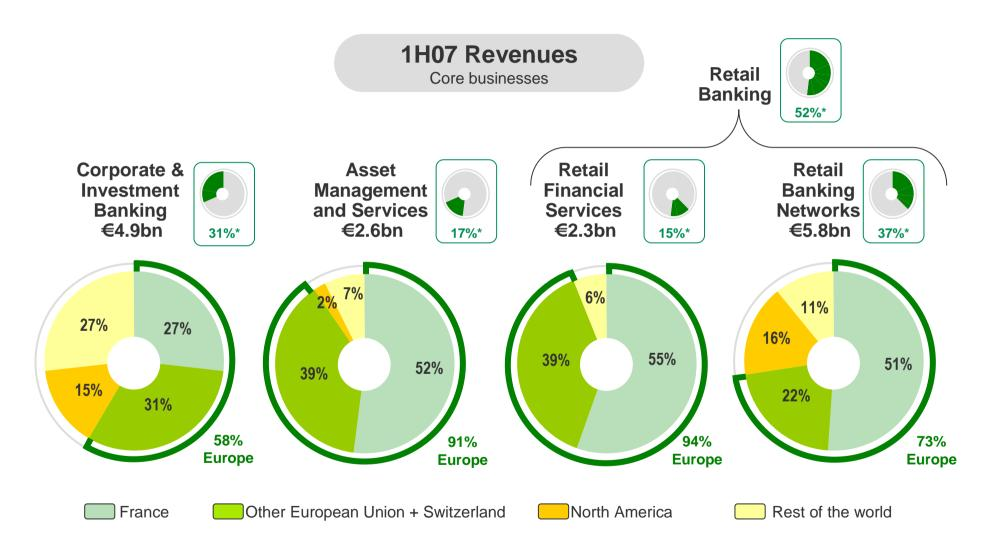


*incl. Laser Cofinoga (France 5,500, outside France 1,900)

74% of revenues in Europe



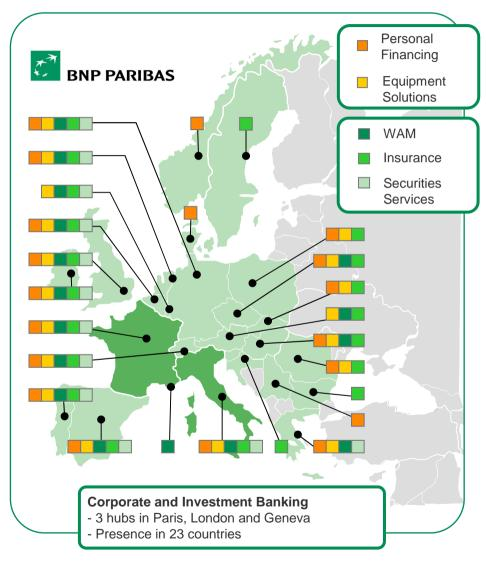
BNP Paribas A Pan-European Presence in All Businesses





BNP Paribas A Pan-European Leader

- Two domestic markets in Europe
- Corporate and Investment Banking
 - A leading European powerhouse with global reach in Derivatives and Specialised Finance
 - # 2 Worldwide in Equity Derivatives
 - Among the Global leaders in Energy & Commodities Finance
- Asset Management and Services
 - Leader for On-line Brokerage and Savings
 - # 1 Securities Services
 - # 1 Corporate Real Estate Services*
- Retail Financial Services
 - # 1 Consumer Lending*
 - # 2 Equipment Leasing
 - # 2 Long-term Car Rental

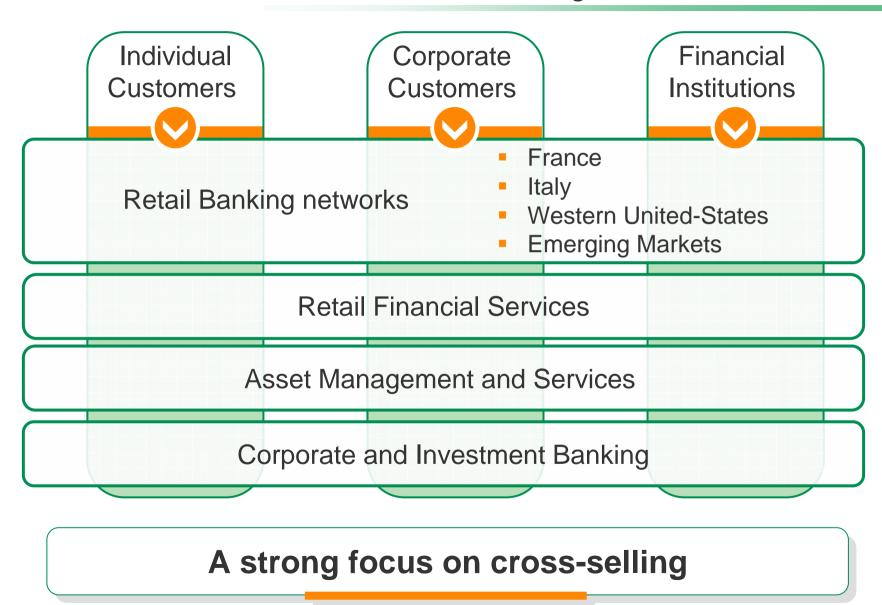


Sources: Lease Europe, EuroProperty and BNP Paribas Research

^{*} Continental Europe



BNP Paribas An Integrated Business Model

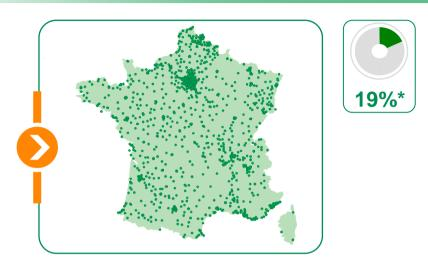




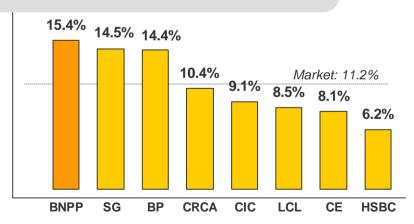


French Retail Banking Outperforming in a Highly Competitive Market

- A growing customer base focused on wealthier urban areas
 - 6mn customers
 - +170,000 in 2006
- Product innovation and advanced techniques in distribution and CRM
 - Fee income 46% of total revenue in 1H07
- A low margin/low risk model
 - Prudent mortgage practices
 - Assets held on balance sheet
- #1 in Private Banking
 - 212 private banking centres serving 107,000 upper affluent customers
 - Efficient cross-referral framework with retail and corporate
- A proven model for corporate clients
 - 24 business centres, serving 22,000 corporate and institutional clients





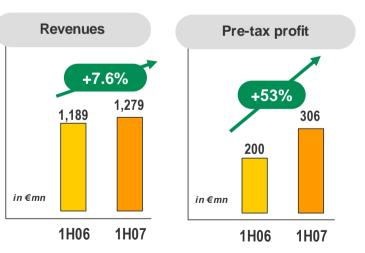




Italy A Second Domestic Market with Higher Potential

- Italy: an attractive banking market
 - Higher margins/ higher risk
 - Sound mortgage practices, similar to France
 - Under-penetrated markets (mortgages, consumer credit, life insurance and pension funds)
- BNL: an opportunity with significant upside potential
 - Bought at 1.9 x book value in 2006
 - Nationwide network of 895 branches and centres
 - 2.7mn customers
- BNP Paribas: adding substantial value
 - Leverage market knowledge from pre-existing presence in Italy in specialised businesses
 - Bring full product set to the network
 - Revitalize franchise through use of best practices from throughout BNP Paribas
- €480mn synergies target for 2009
 - Ahead of implementation schedule



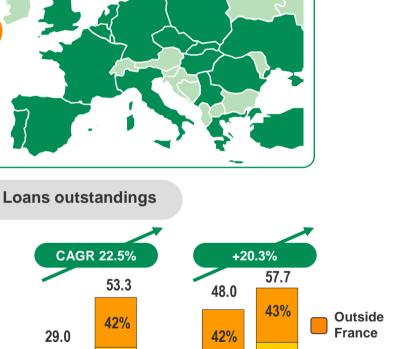


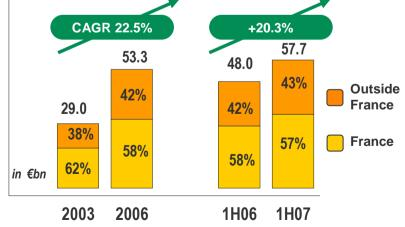


Consumer Credit Cetelem: A Leader in Consumer Finance

- Leading market positions in Europe
 - Western Europe: #1 in France, #1 in Italy, #3 in Spain
 - Central Europe: #1 in Hungary, #2 in Romania, #3 in the Czech Rep. and Slovakia
- #1 In Europe for on-line distribution
- Continued strong growth, especially outside France
 - Half of new loan production outside France: Italy, Spain, Brazil, Central Europe
- Low cost of risk
 - Sophisticated scoring tools
 - No material presence in the subprime segment
 - Growing weight of emerging countries





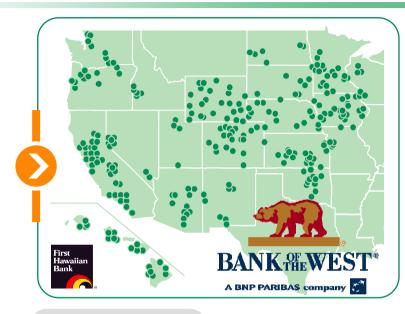


9%*



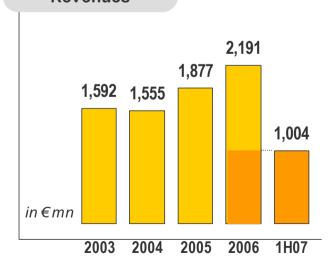
United States BancWest: A Solid Retail Franchise

- The western United States: a large and growing market
 - Population 2006: 98mn** (7% projected growth 2006-2011**)
- A focus on community banking
- A track record of value creating acquisitions
 - 1980-2003: 14 acquisitions
 - 2004: Community First and Union Safe Deposit
 - 2005: Commercial Federal
- A low-risk business model







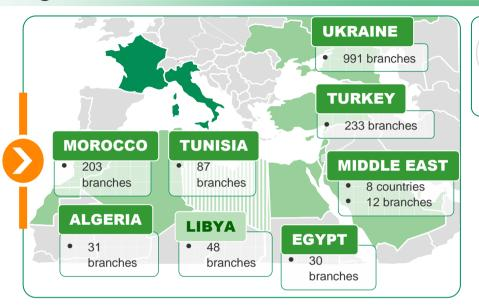


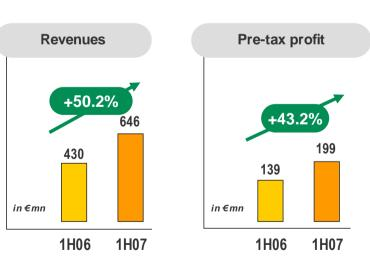
^{* %} of 1H7 core businesses revenues



Emerging Retail Banking Growing Around the Mediterranean Area

- Expand the retail banking networks either organically or through disciplined acquisition
 - Acquisitions of TEB in Turkey, UkrSibbank in Ukraine
 - Acquisition in progress of Sahara Bank in Libya
 - Tripled the number of branches from 574 to 1737 in the last 18 months
- Progressively roll out the integrated business model
 - Best-in class CRM and distribution know-how
 - Leveraging growing base of affluent customers to develop asset management and private banking services
 - Leveraging the economic growth and trade flows to cross sell CIB products



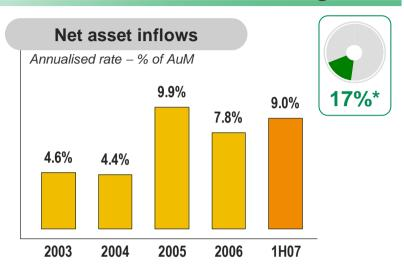


4%*

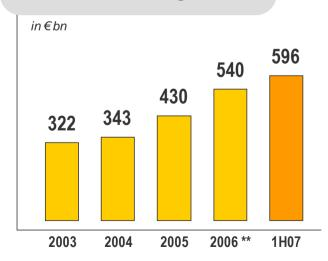


Asset Management and Services A Powerful Growth and Value-Creation Engine

- Favourable underlying economic trends
 - Developed economies: ageing population, deficits in public pension and health schemes
 - Emerging countries: expanding middle class, more high net-worth individuals
- Recognised expertise in most business areas
 - #1 for Private Banking in France
 - Leader for On-line Brokerage and Savings in Europe
 - Leader for Creditor Insurance Worldwide
 - #1 for Securities Services in Europe
 - #1 for Corporate Real Estate Services in Continental Europe
- Focus on retail distribution
 - Individuals represent 61% of asset source
- High growth in revenues and profitability
 - Revenues: +21.9% / 1H06
 - Pre-tax profit: +25.4% /1H06



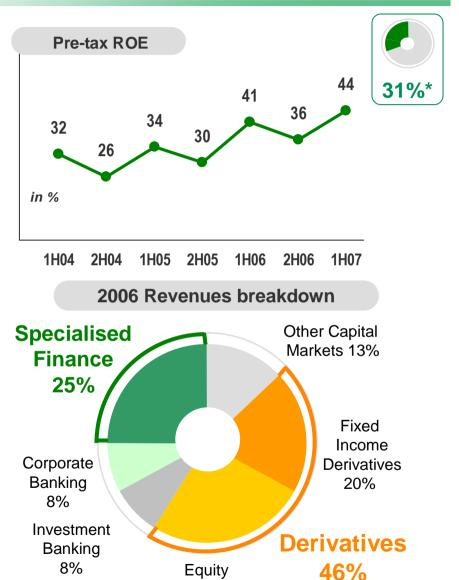
Assets under Management





Corporate and Investment Banking A European Leader with Global Franchises

- 14,900 staff in 52 countries
- Strong areas of excellence in businesses with high barriers to entry
 - Derivatives (Equity, Interest rates, Credit, FX, Commodities), where new asset classes, new products and new investors types are fuelling demand and liquidity
 - Specialized lending (Energy & Commodities, Acquisition Finance), supported by globalisation and demand for energy
- A business model anchored on clients
 - Central role of Coverage teams to foster cross-selling
 - Limited proprietary trading business
- Growth achieved purely organically since merger of BNP and Paribas in 1999
- Strong skills in efficiency and risk management



Derivatives 26%

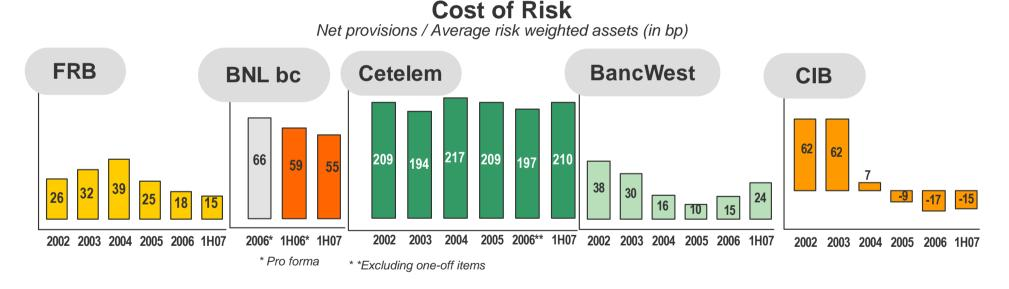




- Prudent risk policy
- Well positioned to deliver growth in a difficult environment
- Strong financial position to maintain business growth
- Shareholder friendly capital allocation



- Limited real estate risks in Europe and in the US, whether in Retail or in CIB
- BNL incorporated in the Group's risk management procedures
- Low and highly stable risk profile in consumer credit
- Active syndication of Corporate loans, in particular LBOs
- Moderate exposure to market risks, and counterparty risks largely collateralised

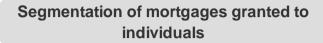


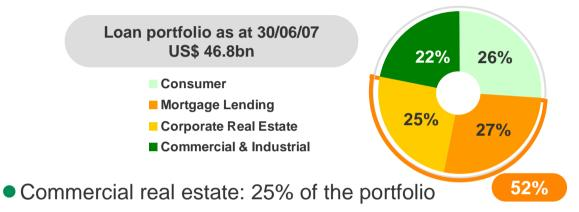
A prudent risk policy



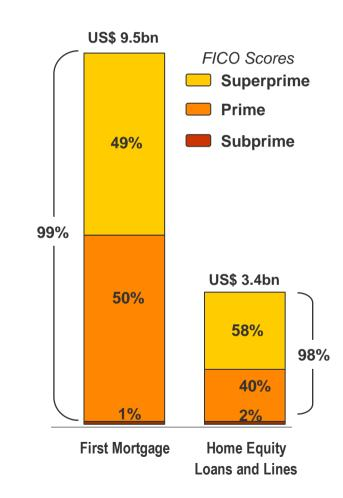
BancWest A Quality Real Estate Portfolio

 Exposure to the real estate market limited to 52% of the loan portfolio compared to 62% for the competition





- Half comes from loans made to owner-occupiers
- Less than 2% are rated substandard by the bank
- Negligible contribution to BancWest's cost of risk
- Mortgage lending to individual: 27% of the portfolio
 - Portfolio diversified over 20 States including California 39% and Hawaii 15%
 - Marginal share of loans made to subprime customers (US\$155mn out of a total portfolio of mortgages granted to individuals amounting to \$12.9bn as at 30.06.07)
 - No prime portfolio deterioration reported
- Investment portfolio: comprising only 2% of subprime mortgage securities (US\$290mn)





Corporate and Investment Banking Limited and Well-Managed Risk

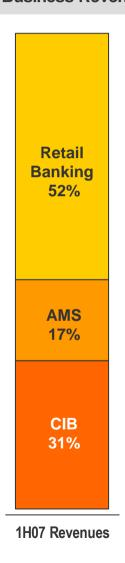
- US Subprime: negligible exposure
 - Risk exposure < €100mn including warehousing, CDOs, structured repos, conduits, ...</p>
- Hedge funds: limited risk
 - Negligible direct investments
 - Counterparty risk: collateralised exposure
 - Fund of funds business: diversified and limited risk (hedge fund shares held to hedge trading books)
- LBO: close monitoring of risk
 - Limited underwriting risk: €3.7bn as of Sept. 07
 - Negligible exposure to "Bridge to High Yield"
 - No "Bridge to Equity"
- Conduits and SIVs
 - No SIV sponsored
 - 6 sponsored multiseller conduits totalling €9bn as of June 30th, 2007 *
 - High quality assets, predominantly European trade receivables, auto loans and consumer loans



Well Positioned to Perform in a Difficult Environment

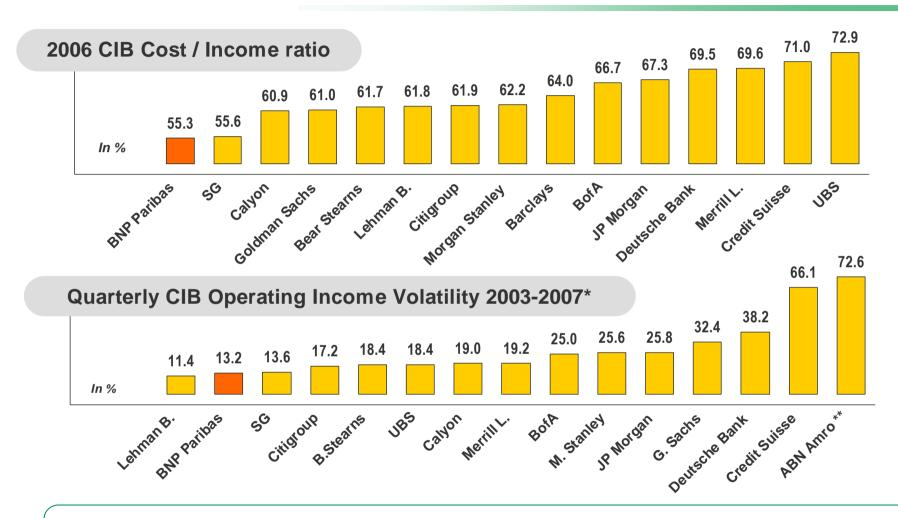
Core Business Revenues

- A strong retail base
 - Volume dynamics in France
 - Restructuring story in Italy
 - Strong growth in Emerging Markets, in retail networks and consumer finance
- A fast-growing AMS business
 - Retail focus
 - Internationalisation drive
- A robust CIB model
 - Less than 10% of revenues at stake in businesses likely to slow down (all world wide securitisations, CDO and LBO originations considered)
 - Buoyant Energy and Commodities Financing
 - Financing businesses to benefit from likely trend toward reintermediation and wider margins
 - Strong position in Asia
 - Among the lowest C/I ratio in the industry





Corporate and Investment Banking A Robust Model



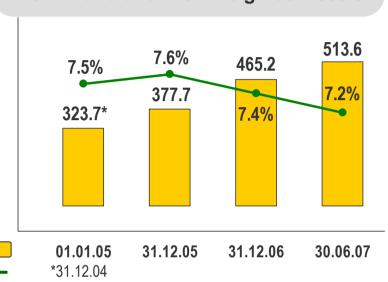
"(BNP PARIBAS) profitability is robust and sustainable. It would afford a substantial cushion to withstand any cyclical downturn". S&P, 10 July 2007



Solid Financial Position to Maintain Business Growth

Tier 1 Ratio and Risk Weighted Assets

- Favourable rating to access liquidity at competitive price
- No dependence on securitization or offbalance sheet tools to finance business growth



Ratings

STANDARD &POOR'S

AA+ Stable outlook

RWA in €bn

Tier 1 ratio

Upgraded on July 10, 2007

FitchRatings

AA Stable outlook

Reaffirmed on May 16, 2007



Aa1 Stable outlook

Upgraded on May 23, 2007



Shareholder-Friendly Capital Allocation

Internally generated capital provides growth and value for shareholders

€4.5bn2006 Free Cash
Flow

Sharp dividend increases, +29% 2003-06 CAGR

40.3% 2006 Payout ratio

Priority given to organic growth

+13.5%
Organic revenue growth in 2006

A track record of selective acquisitions and successful integrations, predominantly in retail (86%*)

€10.0bnGoodwill as at 31.12.06

A history of share buybacks to optimise capital management

7%Tier 1 Ratio Target



BNP Paribas

Sustainable Growth and Value Creation

Thank you





Number of Shares, Earnings and Book Value per Share

Number of shares

in millions	30/06/2007	31/12/2006
Number of Shares (end of period)	932.9	930.5
Number of Shares excluding Treasury Shares (end of period)	892.0	905.3
Average Number of Shares Outstanding excluding Treasury Shares	es 901.3	893.8

Earnings Per Share

In euros	1H07	1H06
Earnings Per Share (EPS)	5.22	4.43

Book Value Per Share

In euros	30/06/2007	31/12/2006
Book Value Per Share	50.9	49.8
of which shareholders' equity not re-evaluated	45.9	44.2

