BNP PARIBAS ADVANCING TOWARDS 2020 AMBITION



Goldman Sachs Conference, Paris 6 June 2019



The bank for a changing world

Disclaimer

The figures included in this presentation are unaudited.

On 29 March 2019, BNP Paribas issued a restatement of its quarterly results for 2018 reflecting, in particular (i) the internal transfer in the 3rd quarter 2018 of Correspondent Banking activities within CIB from Corporate Banking business to Securities Services and (ii) the transfer, effective 1st October 2018, of First Hawaiian Bank (FHB) from the BancWest business to the Corporate Centre following the sale of 43.6% of FHB in 2018 (the remaining stake was sold on 25 January 2019). These changes do not affect Group results as a whole but only the analytical breakdown of IFS (BancWest), CIB (Corporate Banking, Securities Services), and Corporate Centre. The 2018 quarterly result series have been restated reflecting these effects as if they had occurred on 1st January 2018. This presentation is based on the restated 2018 quarterly series.

This presentation includes forward-looking statements based on current beliefs and expectations about future events. Forward-looking statements include financial projections and estimates and their underlying assumptions, statements regarding plans, objectives and expectations with respect to future events, operations, products and services, and statements regarding future performance and synergies. Forward-looking statements are not guarantees of future performance and are subject to inherent risks, uncertainties and assumptions about BNP Paribas and its subsidiaries and investments, developments of BNP Paribas and its subsidiaries, banking industry trends, future capital expenditures and acquisitions, changes in economic conditions globally or in BNP Paribas' principal local markets, the competitive market and regulatory factors. Those events are uncertain; their outcome may differ from current expectations which may in turn significantly affect expected results. Actual results may differ materially from those projected or implied in these forward looking statements. Any forward-looking statement contained in this presentation speaks as of the date of this presentation. BNP Paribas undertakes no obligation to publicly revise or update any forward-looking statements in light of new information or future events. It should be recalled in this regard that the Supervisory Review and Evaluation Process is carried out each year by the European Central Bank, which can modify each year its capital adequacy ratio requirements for BNP Paribas.

The information contained in this presentation as it relates to parties other than BNP Paribas or derived from external sources has not been independently verified and no representation or warranty expressed or implied is made as to, and no reliance should be placed on the fairness, accuracy, completeness or correctness of, the information or opinions contained herein. None of BNP Paribas or its representatives shall have any liability whatsoever in negligence or otherwise for any loss however arising from any use of this presentation or its contents or otherwise arising in connection with this presentation or any other information or material discussed.

The sum of values contained in the tables and analyses may differ slightly from the total reported due to rounding.



Introduction

Ambitious policy of engagement in society

Successful digital transformation and development of new customer experiences

Cost savings ramping up to deliver positive jaws in all operating divisions from 2019

Strong organic capital generation

Advancing towards 2020 ambition



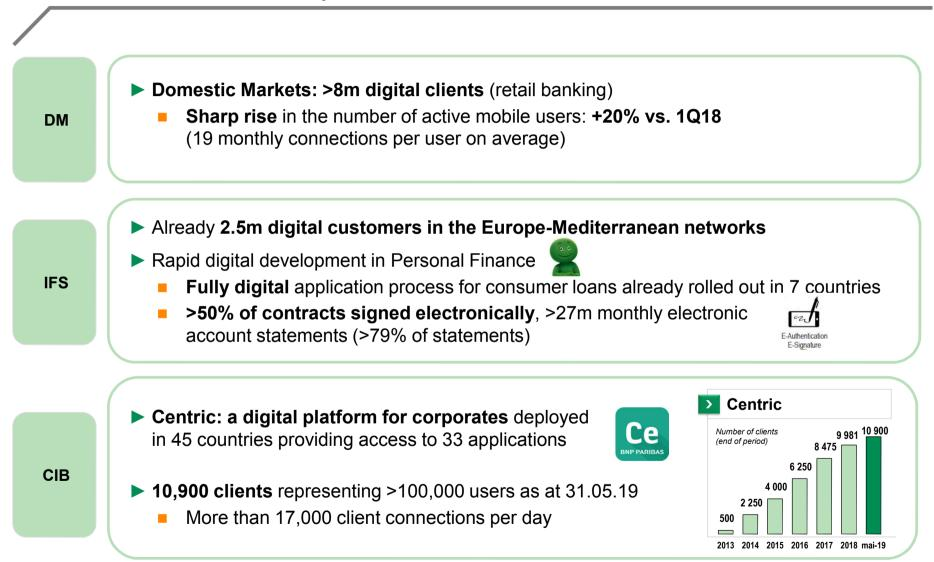
An ambitious policy of engagement in our society with concrete impacts

Strong decisions for a low carbon economy & against tobacco	 Stop financing shale gas / oil, oil from tar sands and gas / oil in the Arctic Stop financing the tobacco sector 	
A leader in projects with a positive impact	 World's Best Bank for sustainable finance (Euromoney Awards for Excellence) Ranked number 3 for all green bonds in 2018 and number 1 in 1Q19 	AMARDI FOR EXCLUSION ZOUR
Support for social entrepreneurship	 €1.6bn in financing at the end of 2018 Act for Impact: training relationship managers to cover social entrepreneurship in 	ACTFOR IMPACT France

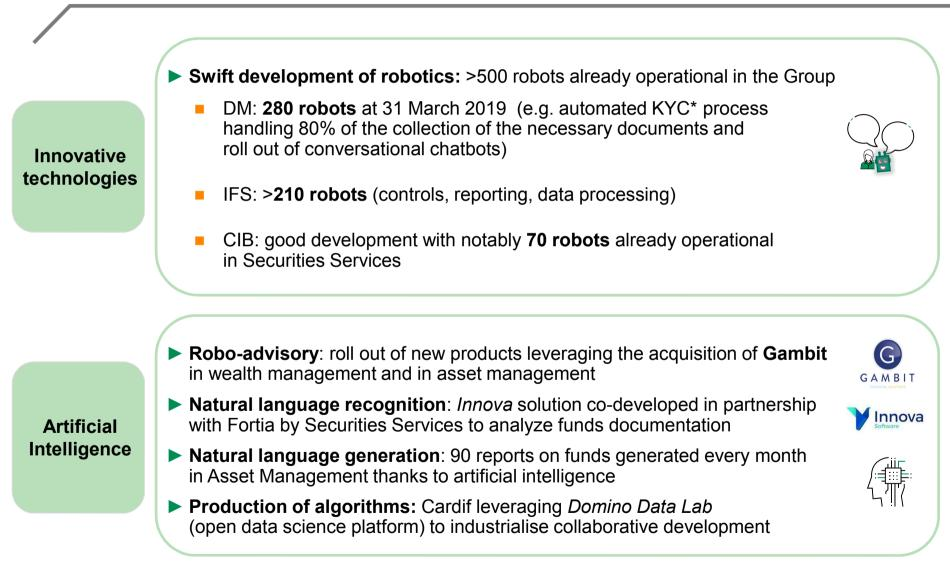
NO	Be a major contributor to the UN SDGs	 Contribution to the 17 Sustainable Development Goals (SDGs) defined by the United Nations €185bn (vs €166bn in 2018) in financing for sectors contributing to SDGs
2020 AMBITION	Have a major role in the transition toward a low carbon economy	 Speed up the Energy Transition program to help clients implement new energy models Green company for employees (promote green means of transportation)
	Develop a positive impact culture	 Train senior bankers on operations with a positive impact Develop tools to measure the positive impact of actions undertaken



Successful Digital Transformation New Customer Experiences



Successful Digital Transformation Innovative Technologies & Artificial Intelligence



BNP PARIBAS The bank for a changing world

* Know Your Customer

Successful Digital Transformation New Usage Trends & Launch Innovative Products

- LyfPay: added-value mobile payment solution combining payments, loyalty programmes & discount offers
 - Launched in May 2017, >1.6m downloads of the App
 - Developed with Crédit Mutuel^{*} and with leading retail groups such as Carrefour & Auchan
 - Launch in Belgium planned this year: aiming to become the European reference for added-value mobile payment solutions



>1,200,000

Mar-19

* CM11-CIC

Arval for me

- First online platform for individuals allowing them to service their cars through the auto repair garages under contract with Arval
- Operational in Italy and Spain: already 16,500 clients as at 31.03.19
- To be gradually extended to other countries



- >1.2 million accounts opened (+360,000 vs. 31.03.18)
- Significant increase in new accounts opened in 1Q19: +18% vs. 1Q18
- Sharp rise in the number of points of sale (*Buralistes*): 4,800 (+59% vs. 31.03.18)

Number of

Dec-13

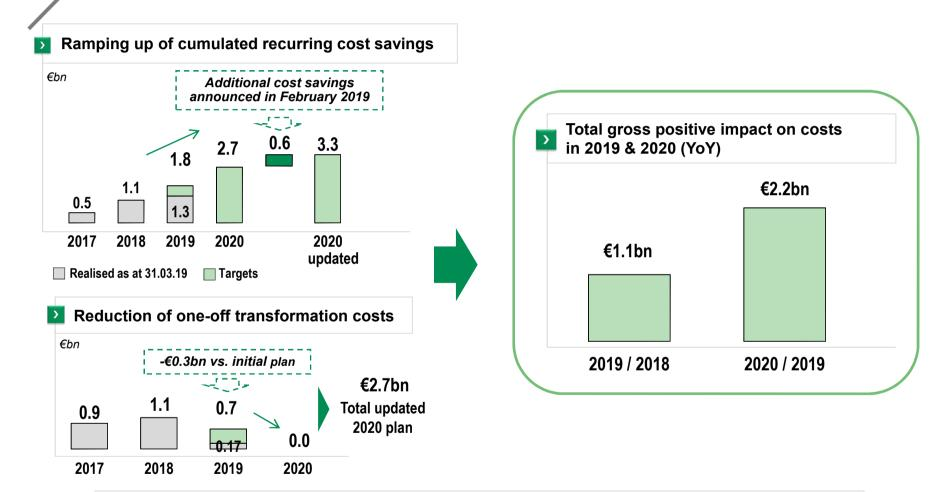
accounts opened

......

5 levers for a new customer experience & a more effective and digital bank 1. Implement new customer journeys

- 2. Upgrade the operational model
- 3. Adapt information systems
- 4. Make better use of data to serve clients
- 5. Work differently

2020 Transformation Plan

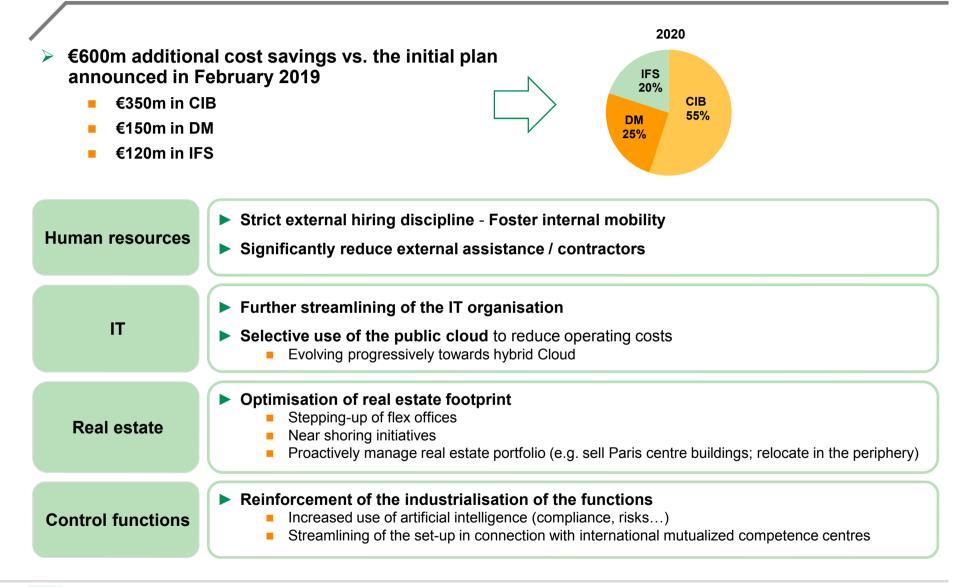




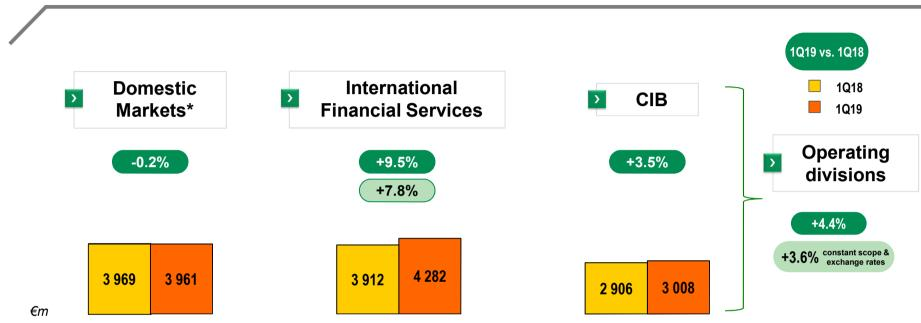
×.

Significant cost benefits to come in 2019 and 2020 to generate positive jaws effect in each division

€600M Additional Recurring Cost Savings by 2020



1Q19 Group Results Revenues of the Operating Divisions



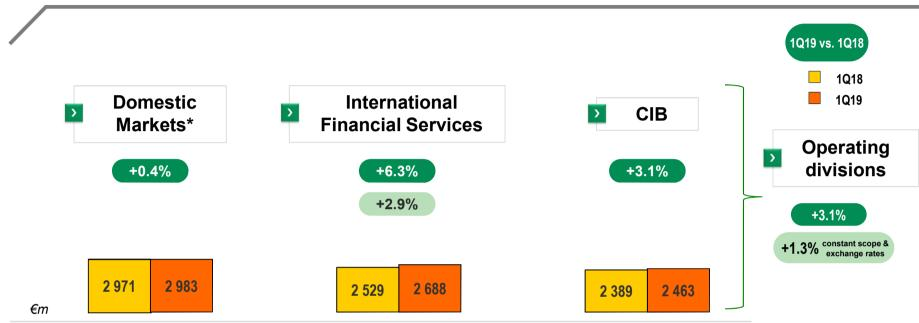
- Domestic Markets: decrease in revenues of the networks due to low interest rates but good growth
 of the specialised businesses
- IFS: very good growth
- CIB: increase in revenues due to the upturn in the client activity during the quarter

Good growth in the revenues of the operating divisions

* Including 100% of Private Banking in France (excluding PEL/CEL effects), in Italy, Belgium and Luxembourg



1Q19 Group Results Operating Expenses of the Operating Divisions



- Domestic Markets: increase in the specialised businesses as a result of the development of the activity (with a positive jaws effect) and operating expenses down in the networks (-0.4%**)
- IFS: support of the increase in business and development of new products (positive jaws effect)
- CIB: increase on the back of the development of the activity, active implementation of cost saving programmes (positive jaws effect)

Impact of the cost saving measures Positive jaws effect

* Including 100% of Private Banking in France, Italy, Belgium and Luxembourg; ** FRB, BNL bc and BRB excluding the impact of IFRIC 21



Domestic Markets Moving Towards 2020 Action Plan Objectives

Strengthen the sales & marketing drive and grow revenues

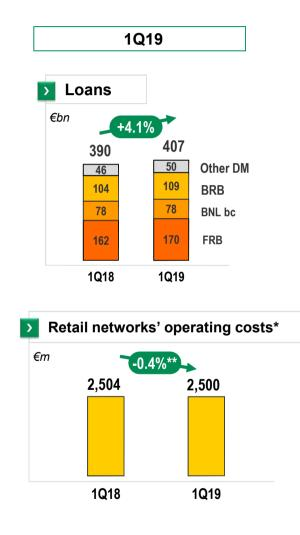
- Continue digital transformation to enhance customer experience, offer new services, acquire new customers
- Leverage on leading positions (private banking, corporates)
- Continue to grow the specialised businesses in growing markets (Arval, Leasing Solutions, Personal Investors & Nickel)

Improve operating efficiency

- Intensify cost reduction measures and generate a positive jaws effect starting from 2019
- Continue adapting the branch network and support the growth of the specialised businesses
- Streamline the organisation of the businesses (simplification, standardisation and adapt the information systems)

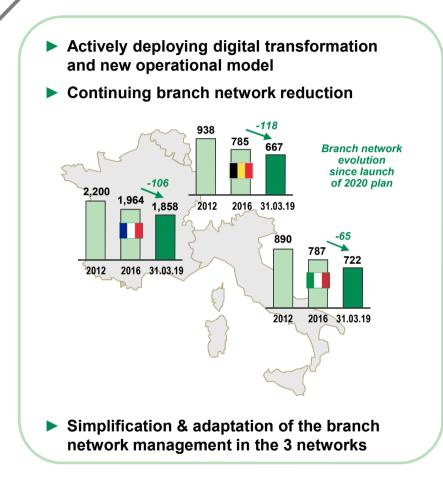
Continue the rigorous risk management policy

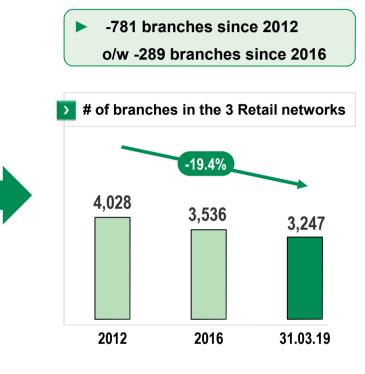
- Continue to improve the risk profile of BNL bc: target of a cost of risk at 50 bp in 2020 confirmed
- Low interest rate environment still favourable for cost of risk



* FRB, BNL bc and BRB, including 100% of Private Banking; ** Excluding IFRIC 21 impact

Domestic Markets Continuing Retail Networks Reduction

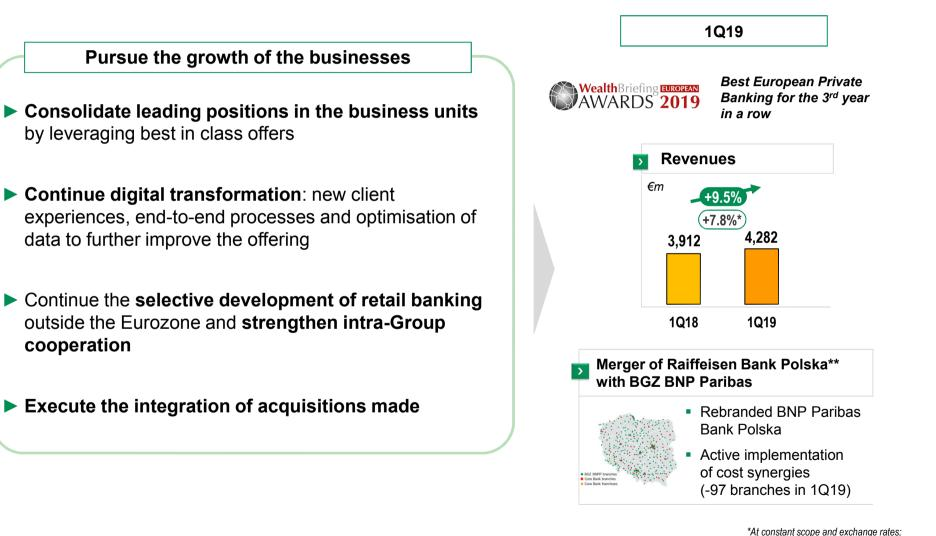




- Further reductions planned thanks to the implementation of the 2020 plan
 - E.g. BNP Paribas Fortis' announcement in 1Q19 of the closure of 267 branches by 2021

Digital transformation & branch network optimisation

International Financial Services Moving Towards 2020 Action Plan Objectives (1/2)

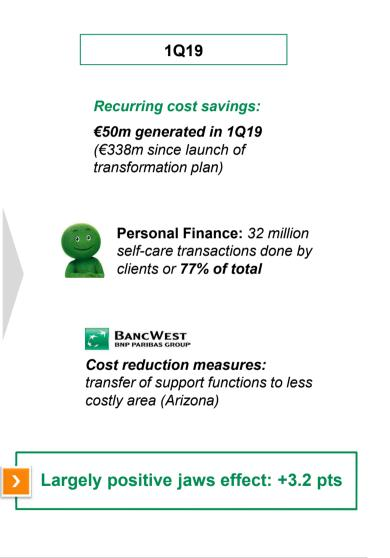


** Activities acquired: business of Raiffeisen Bank Polska excluding the foreign currency retail mortgage loan portfolio and excluding a limited amount of other assets, acquisition finalised on 31 October 2018

International Financial Services Moving Towards 2020 Action Plan Objectives (2/2)

Improve operating efficiency

- Industrialise & pool the processes in all the businesses
 Speed up the deployment of robots in all the businesses
 - and set up of competence centres in robotics
- Streamline the product offering (Asset Management, Insurance)
 - Simplification of the organisation in Asset Management with in particular the reduction in the number of legal entities and the ongoing roll-out of the Aladdin IT outsourcing solution
- Implement digital initiatives specific to each of the businesses (distribution and client acquisition, management of product life cycles, new full digital products, etc.)
- Intensify cost reduction measures



Corporate and Institutional Banking Moving Towards 2020 Action Plan Objectives (1/2)

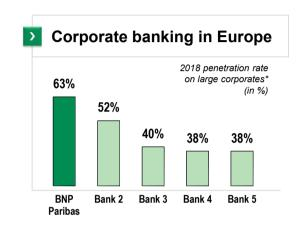
Focus on profitable growth

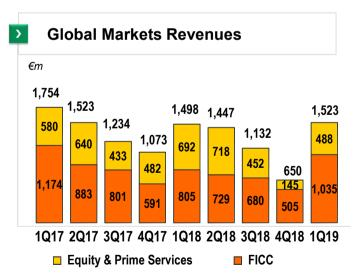
Continue strengthening leading positions in Europe and selective development in the US and Asia

- # 1 in corporate banking and in cash management in Europe*
- # 2 for syndicated loans in the EMEA** region,
- Best Global Bank for trade finance***



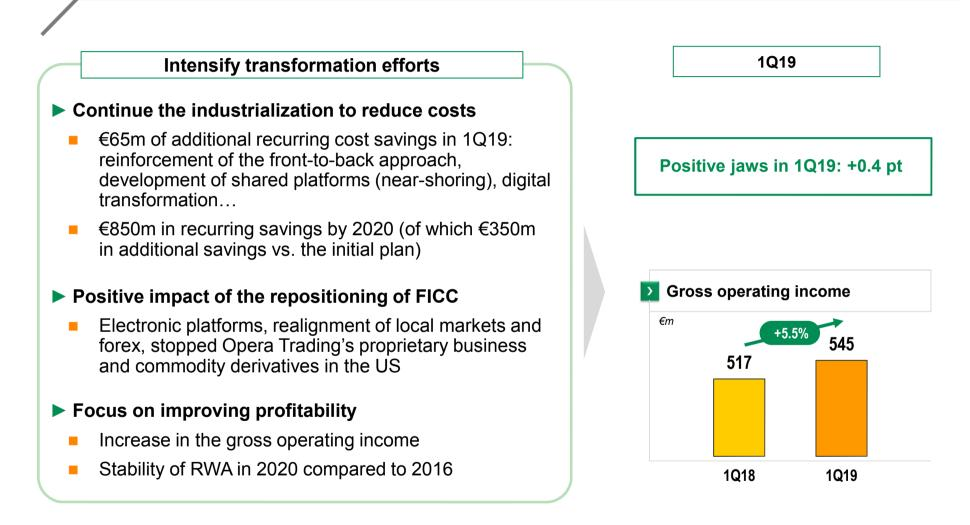
- Deepen the integrated model
 - Good start of *Capital Markets*, new joint platform between Corporate Banking and Global Markets in Europe
- Develop innovative offers
 - Multi-dealer platforms: # 1 in volume for rate swaps in euros,
 # 3 on government bonds in euros and # 5 on forex
- Continue the development of sustainable finance
 - #1 all green bonds in 1Q19
- → 1Q19 CIB revenues: +3.5% vs. 1Q18



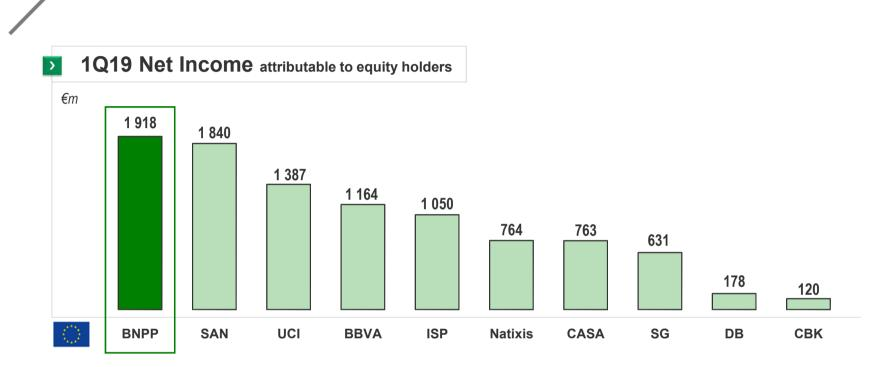


* Source: Greenwich Share Leaders – 2019 European Large Corporate Banking & European Large Corporate Cash Management ; ** Source: Dealogic March 2019, bookrunner in volume ; *** Source: Global Finance Best Trade Finance Provider 2019

Corporate and Institutional Banking Moving Towards 2020 Action Plan Objectives (2/2)



Strong Group Profit Generation Capacity



• 1Q19 profitability

- Return on equity: 9.7%*
- Return on tangible equity: 11.2%*
- Earnings per share (EPS) growth target: > +25% (2020 vs. 2018)
 - Full benefits of the plan to come in 2020

* Excluding positive exceptional items of +€330m after tax



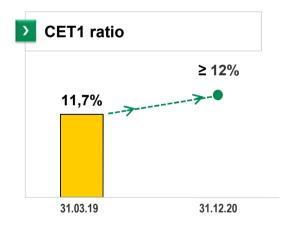
Strong Organic Capital Generation Active Management of the Balance Sheet

• Active management of the balance sheet

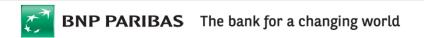
- Solid track record: \$3.8bn total cash proceeds generated from the sale of First Hawaiian Bank
- Sale of 14.3% of SBI Life shares* in 1Q19: >€0.8bn capital gain
 → >+10 bps of CET1 ratio in 1Q19
- Securitisations to come (e.g. consumer loans)
 → ~+10 bps of CET1 ratio by year-end 2019
- Ongoing development of Originate & Distribute leveraging new Capital Markets platform in CIB
- No new acquisitions envisaged (2019-2020)
- Organic capital generation of at least 30 bps per year (after dividend distribution)



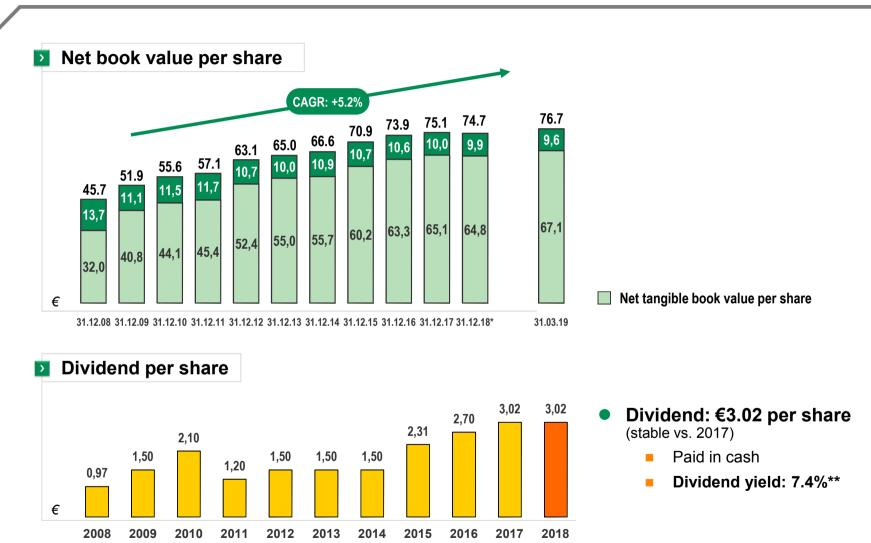




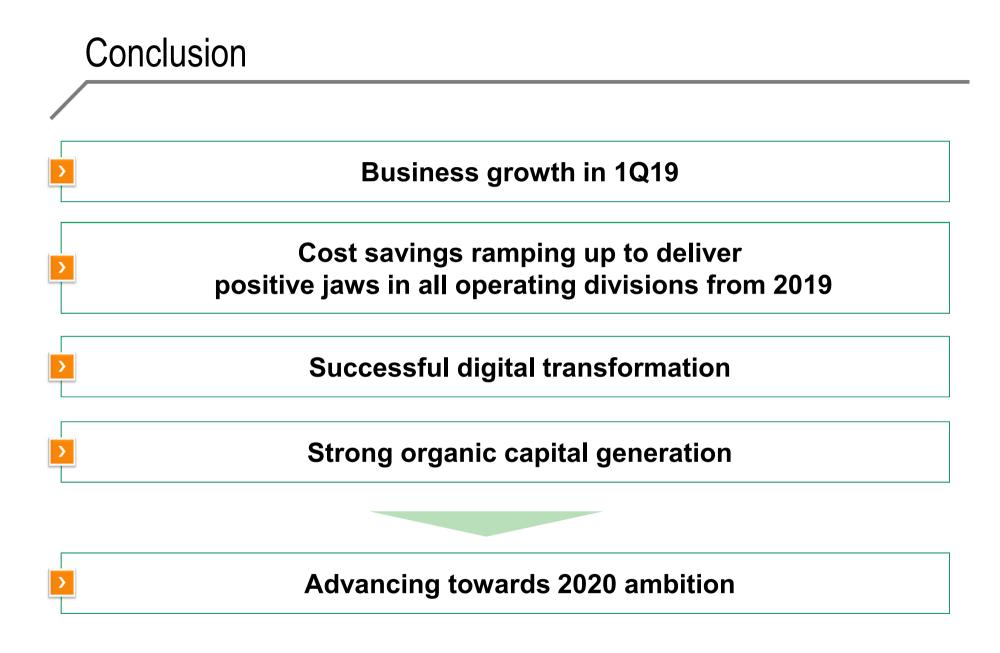
* Sales of 9.23% of SBI Life on 1 March 2019 and of 5.07% on 29 March 2019



Recurrent Value Creation for Shareholders



* Reminder: equity impact of the first time application of IFRS 9 as at 01.01.18: -€2.5bn or -€2 per share ; ** Based on the closing price on 31 May 2019 (€40.88)





Appendix



Domestic Markets - 1Q19

- Growth in business activity
 - Loans: +4.1% vs. 1Q18, good loan growth in retail networks and in the specialised businesses (Arval, Leasing Solutions)
 - Deposits: +5.1% vs. 1Q18, growth in all countries
- Good digital development
 - Sharp rise in the number of active mobile users in networks (+20% vs. 1Q18); 19 connections on average per user and per month
- Revenues*: €3,961m; -0.2% vs. 1Q18 (+0.6% at constant scope & exchange rates)
 - Impact of low interest rates partly offset by increased activity
 - Impact at the beginning of the quarter on financial fees of the unfavourable market environment
 - Continued growth of the specialised businesses
- Operating expenses*: €2,983m; +0.4% vs. 1Q18 (+0.4% at constant scope & exchange rates)
 - Rise in the specialised businesses on the back of the activity growth
 - Decrease in the networks (-0.4%** vs. 1Q18)
 - Positive jaws effect at constant scope and exchange rates
- Pre-tax income***: €608m (-7.6% vs. 1Q18)

Loans > €bn +4.1% 407 390 50 Other DM 46 109 BRB 104 78 BNL bc 78 162 170 FRB 1Q18 1Q19 > Deposits €bn +5.1% 392 373 Other DM 44 43 BRB 127 122 44 BNL bc 44 **FRB** 177 164 1Q18 1Q19

Good business drive

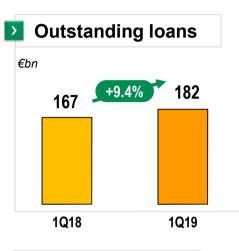
Impact at the beginning of the quarter of the fall in markets in 4Q18

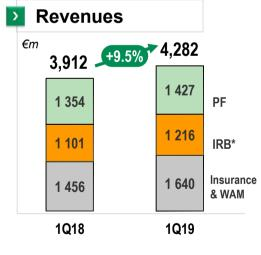
* Including 100% of Private Banking, excluding PEL/CEL; ** FRB, BNL bc and BRB, excluding the impact of IFRIC 21; *** Including 2/3 of Private Banking, excluding PEL/CEL

International Financial Services - 1Q19

- Sustained business activity
 - Outstanding loans: +9.4% vs. 1Q18 (+6.4% at constant scope and exchange rates)
 - Net asset inflows: +€3.0bn; assets under management: +2.3% vs. 31.03.18
 - Digital: already 2.5 millions digital clients in the Europe-Mediterranean networks and > 50% of contracts signed electronically at Personal Finance
- Revenues: €4,282m; +9.5% vs. 1Q18
 - +7.8% at constant scope and exchange rates
- Operating expenses: €2,688m; +6.3% vs. 1Q18
 - +2.9% at constant scope and exchange rates as a result of business development
 - Largely positive jaws effect
- Operating income: €1,165m; +13.6% vs. 1Q18
 - +16.6% at constant scope and exchange rates
- Pre-tax income: €1,279m (+4.7% vs. 1Q18)
 - +13.0% at constant scope and exchange rates







* Including 2/3 of Private Banking in Turkey and in the United States

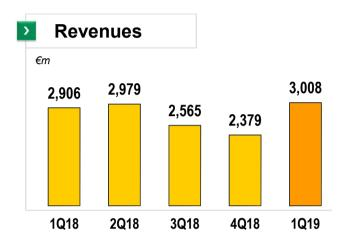


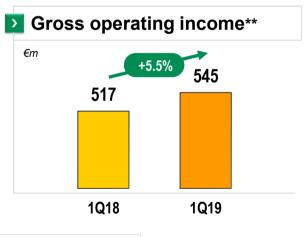
Corporate and Institutional Banking - 1Q19

- Acceleration of the transformation
 - Discontinued Opera Trading's proprietary business and commodity derivatives in the United States
 - Creation of Capital Markets, a joint platform of Corporate Banking and Global Markets for corporate financing
 - Implementation of the additional cost saving plan
- Revenues: €3,008m (+3.5% vs. 1Q18)
 - Global Markets (+3.8%*): upturn in the client activity; context still lacklustre at the beginning of the quarter
 - Corporate Banking (+5.2%*): good growth in the business
 - Securities Services (-0.1%): less favourable context this quarter
- Operating expenses: €2,463m (+3.1% vs. 1Q18)
 - Increased business as well as scope effects (Securities Services)
 - Effect of cost saving measures (€65m) and implementation of digital transformation (automation, end-to-end processes)
 - Positive jaws effect (+0.4pt)

K.

- Gross operating income: €545m (+5.5% vs. 1Q18)
- Pre-tax income: €514m (-7.9% vs. 1Q18)
 - 1Q18 reminder: provisions offset by write-backs



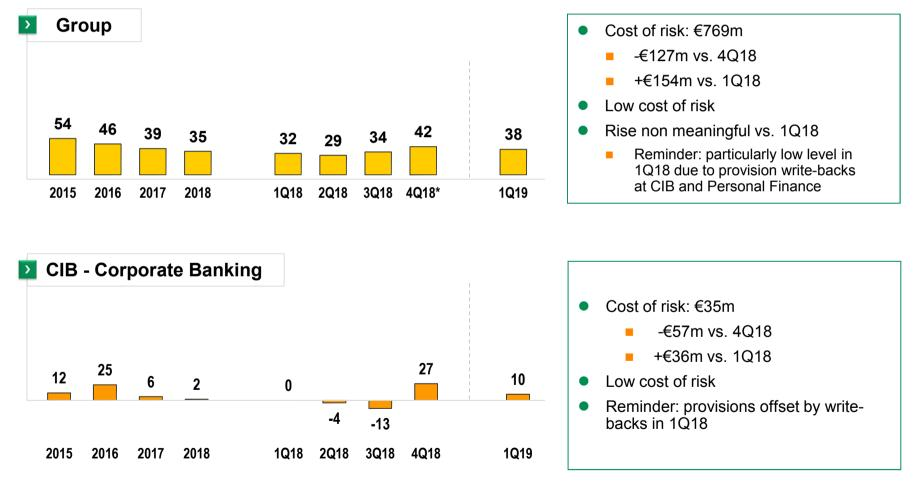


Business growth and positive jaws effect

* Excluding the effect of the creation of Capital Markets (transfer of €31m in revenues from Global Markets FICC to Corporate Banking in 1Q19); ** Amount of taxes & contributions subject to IFRIC 21: €467m in 1Q19 and €482m in 1Q18

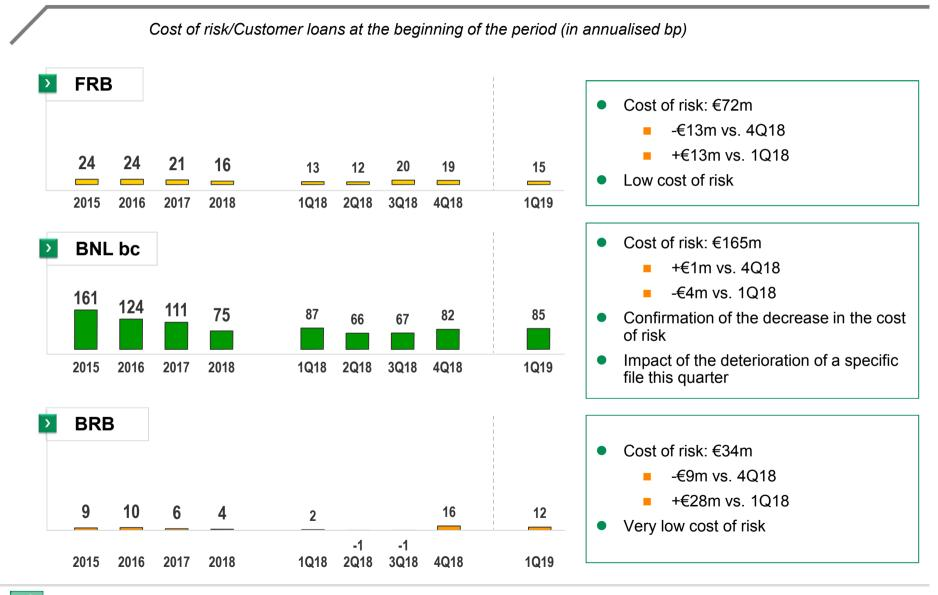
Variation in the Cost of Risk by Business Unit (1/3)

Cost of risk/Customer loans at the beginning of the period (in annualised bp)



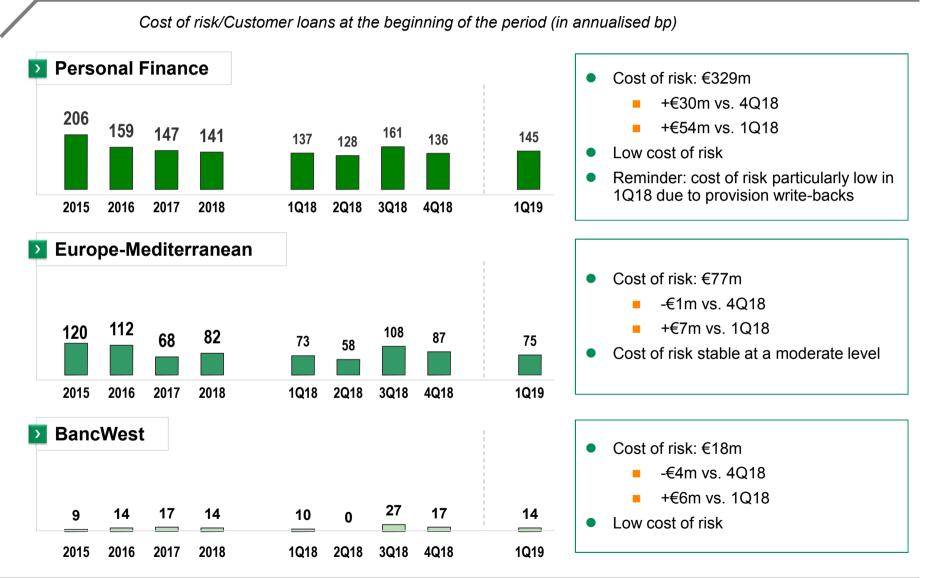
* Excluding booking of the stage 1 provisions on the portfolio of non-doubtful loans of Raiffeisen Bank Polska

Variation in the Cost of Risk by Business Unit (2/3)



T.

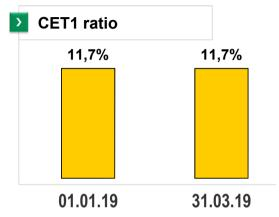
Variation in the Cost of Risk by Business Unit (3/3)

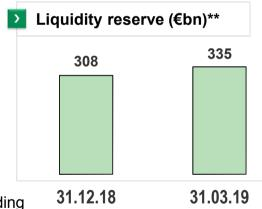


t.

Financial Structure

- Reminder CET1 as at 31.12.18: 11.8%
 - Impact as at 01.01.19 of the first time application of the new accounting standard IFRS 16 (« Leasing »): -10 bp
 - ⇒ Pro forma CET1 ratio as at 01.01.19: 11.7%
- CET1 ratio: 11.7% as at 31.03.19 (stable vs. 01.01.19)
 - 1Q19 results excluding IFRIC 21 and exceptional non operating items, after taking into account a 50% dividend pay-out ratio (+20 bp)
 - Net impact of the capital gain from the sale of 14.3% of SBI Life and of goodwill impairments (+10 bp)
 - Impact of taxes and contributions subject to IFRIC 21 after taking into account a 50% pay-out ratio (-10 bp)
 - Increase in risk-weighted assets excluding foreign exchange effect (-20 bp), securitisations scheduled for this quarter having been deferred to the coming quarters
 - Overall limited impact of other effects on the ratio
- Leverage ratio*: 4.2% as at 31.03.19
- Immediately available liquidity reserve: €335bn** (€308bn as at 31.12.18): room to manoeuvre > 1 year in terms of wholesale funding





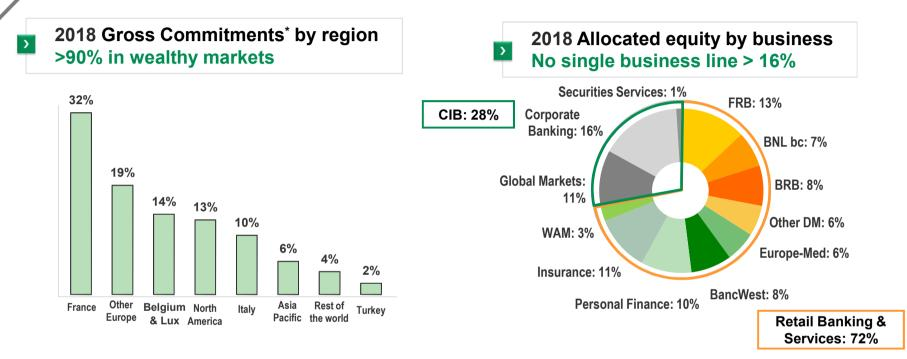
Very solid financial structure

* Calculated according to the delegated act of the EC dated 10.10.2014 on total Tier 1 Capital;

** Liquid market assets or eligible to central banks (counterbalancing capacity) taking into account prudential standards, notably US standards, minus intra-day payment system needs



A Business Model Well Diversified by Country and Business



- A balanced business model: a clear competitive advantage in terms of revenues and risk diversification
- An integrated business model fuelled by cooperation between Group businesses
- Strong resilience in changing environments



No country, business or industry concentration

Total gross commitments, on and off balance sheet, unweighted of €1,530 bn as at 31.12.18

